Agenda **Environmental Protection Commission**



Teleconference: 661-615-8170 PIN: 219 411 781#

Video Conference: meet.google.com/fdw-vjzq-wcs

6200 Park Ave, Des Moines, IA, 50321 Walnut Woods Conference Room

Tuesday, March 18, 2025 10:00 AM – EPC Business Meeting

If you are unable to attend the business meeting, comments may be submitted for public record to Alicia Plathe at Alicia.Plathe@dnr.iowa.gov or 6200 Park Ave, Des Moines IA 50321 up to 24 hours prior to the business meeting.

- 1 Approval of Agenda
- 2 Approval of the Minutes
- 3 Monthly Reports
- 4 **Director's Remarks**
- 5 Solid Waste Alternatives Program-Contract Recommendations
- 6 Air Quality-Fiscal Year 2026 Draft Budget Review
- 7 Contract with The University of Iowa on behalf of The State Hygienic Lab-Analytical Services for CWA Section 319 and the TMDL Monitoring Program
- 8 Contract with The University of Iowa-Analytical Services for the Shallow Lakes Program
- 9 Contract with Polk County-Nonpoint Source Education Campaign, Outreach Coordinator
- 10 Clean Water and Drinking Water State Revolving Loan Fund-FY 2025 Intended Use Plans Fourth Quarter Update
- 11 **General Discussion**
- 12 **Upcoming Meetings**
 - Tuesday, April 15, Des Moines
 - May 20-21, Winneshiek County •

For details on the EPC meeting schedule, visit http://www.iowadnr.gov/About-DNR/Boards-Commissions

The lowa Department of Natural Resources (DNR) does not discriminate on the basis of race, color, religion, sex, sexual orientation, gender identity, national origin, English-language proficiency, disability, or age in the administration of its programs or activities in accordance with applicable laws and regulations. DNR will not tolerate discrimination, intimidation, threats, coercion, or retaliation against any individual or group because they have exercised their rights protected by federal or state law.

¹Comments during the public participation period regarding proposed rules or notices of intended action are not included in the official comments for that rule package unless they are submitted as required in the Notice of Intended Action. Any person with special requirements such as those related to mobility or hearing impairments who wishes to participate in the public meeting should promptly contact the DNR or ADA Coordinator at 515-725-8200, Relay Iowa TTY Service 800-735-7942, or <u>Webmaster@dnr.iowa.qov</u> to advise of specific needs.

Ed Tormey (Information) Kayla Lyon (Information) Tom Anderson (Decision) Wendy Walker (Information) Jason Palmer (Decision) Jacklyn Gautsch (Decision) **Kyle Ament** (Decision) Theresa Enright (Decision)

Utilize bookmarks to transition between agenda items or progress forwards and backwards in the packet page by page with the Packet Page number on the agenda.

The upper right-hand corner will indicate the Agenda Item Number and the page of the agenda item.

ome Tools 20200818epc.pdf ×		(?) Sign I
A → □ Q → 10 / 31	Packet Page	
Bookmarks X Bookmarks ookmarks: Go to specific points of interest using bookmark	Iowa Department of Natural Resources Environmental Protection Commission	Agenda Item Page
▲ 匠 2 匠 3 匠 6 匠 7 匠 8 匠 9 匠 10 8.50×11/2	Decision Item Contract Amendment #3 to 16ESDWQBKAMEN-0009, Original Contract for the Silver Creek (Clayton County) Watershed Project Commission approval is requested for a contract amendment with Iowa Department of Agriculture and Land Stewardship, of Des Moines, Iowa. Amendment #3 Terms: Additional funds for Original Tasks, funding agricultural best management practices (BMPs) for fall 2020 construction Amendment Amount: \$45,600 Amendment Dates: August 19, 2020 to December 31, 2020 Funding Source(s): EPA Clean Water Act Section 319 grant number 00740423 Amendment Purpose: The Silver Creek (Clayton County) Watershed Project has been active since 2007 and has been successful in its goal of reducing the sediment and nutrient levels of Silver Creek. Upon its completion, this Contract will conclude the Silver Creek Watershed Project and a success story will be jointly published by the EPA and the DNR in the near future. Nutrient reduction work in the Silver Creek Watershed will continue through the expanded Clayton County Water Quality Initiative project conducted by IDALS. Amendment #3 will increase the funding of the Contract to allow for the final installation of agricultural BMPs in the fall	

MINUTES OF THE ENVIRONMENTAL PROTECTION COMMISSION MEETING

February 19, 2025

Video Teleconference and 6200 Park Ave.

Approved by the Commission TBD

RECORD COPY File Name <u>Admin 01-05</u> Sender's Initials <u>ap</u>

Table of Contents

2
2
2
2
2
2
2
2
2 2
2
3
3
olic
3
3
3
3
3
3
3

Meeting Minutes

CALL TO ORDER

The meeting of the Environmental Protection Commission (Commission or EPC) was called to order by Chairperson Mark Stutsman at 10:00 am on February 19, 2025 via video/teleconference attendees.

COMMISSIONERS PRESENT

Patricia Foley Roger Zylstra Lisa Gochenour Kyle Tobiason Harold Hommes Amy Echard Mark Stutsman Rebecca Dostal

COMMISSIONERS ABSENT

Jim Christensen

APPROVAL OF AGENDA

Motion was made by Amy Echard to approve the item as presented. Seconded by Patricia Foley.

The Chairperson asked for the Commissioners to approve the agenda by saying aye. There were no nay votes.

APPROVED AS PRESENTED

APPROVAL OF MINUTES

Motion was made by Harold Hommes to approve the item as presented. Seconded by Patricia Foley.

The Chairperson asked for the Commissioners to approve the Minutes of the December 17, 2024 meeting by saying aye. There were no nay votes.

APPROVED AS PRESENTED

MONTHLY REPORTS

- Division Administrator Ed Tormey informed Commissioners of the recent retirements of Jim McGraw, Air Quality Supervisor, and Tim Hall, Hydrology Resources Coordinator, applauding both for their great service to the state of Iowa.
- Mr. Tormey reminded Commissioners that the 2024 Final Rules under Executive Order 10 will be presented at the April commission meeting.
- Mr. Tormey notified Commissioners of two Department bills, an Air Quality cleanup bill that aims to remove duplicative language and outdated language, and a Land Quality bill that includes language that would allow the Department to recoup costs when there is a hazardous condition that requires a lot of staff time to oversee the remediation process. Both bills have been passed through a sub-committee and/or a committee.
- Mr. Tormey responded to questions about any federal grant funding that is in jeopardy due to federal funding freezes.

INFORMATION

DIRECTOR'S REMARKS

- Director Lyon reported on her visit, along with other DNR leadership, to EPA Region 7 for the swearing-in ceremony for the new Regional Administrator, Jim Macy.
- Director Lyon also shared that the new DNR website went live on February 18th and informed Commissioners that the Department is currently working through bugs and training staff on managing their program pages.

CONTRACT WITH THE UNITED STATES DEPARTMENT OF THE INTERIOR-GEOLOGICAL SURVEY (USGS)-BEACH MONITORING

Jason Palmer requested Commission approval for a contract extension with the USGS for additional tasks related to beach monitoring.

Public Comments – None

Written Comments – None

Motion was made by Harold Hommes to approve the items as presented. Seconded by Patricia Foley.

Roger Zylstra-aye, Harold Hommes-aye, Lisa Gochenour-aye, Rebecca Dostal-aye, Kyle Tobiason-aye, Jim Christensen-absent, Patricia Foley-aye, Amy Echard-aye, Mark Stutsman-aye. Motion passes.

APPROVED AS PRESENTED

CONTRACT WITH IOWA ASSOCIATION OF MUNICIPAL UTILITIES (IAMU)-TRAINING AND ONSITE TECHNICAL ASSISTANCE FOR TARGETED PUBLIC WATER SUPPLIES

Laurie Sharp requested Commission approval for a contract with IAMU for continued technical assistance for Iowa's public water supplies. Ms. Sharp mentioned that the assistance program has been in effect in Iowa for a little over a decade.

Public Comments – None

Written Comments – None

Motion was made by Lisa Gochenour to approve the items as presented. Seconded by Kyle Tobiason.

Roger Zylstra-aye, Harold Hommes-aye, Lisa Gochenour-aye, Rebecca Dostal-aye, Kyle Tobiason-aye, Jim Christensen-absent, Patricia Foley-aye, Amy Echard-aye, Mark Stutsman-aye. Motion passes.

APPROVED AS PRESENTED

DNR'S NONPOINT SOURCE STRATEGY PRESENTATION PART 2

Steve Konrady gave a detailed overview of DNR's Nonpoint Source program and strategy.

Public Comments – None

Written Comments – None

INFORMATION

GENERAL DISCUSSION

Adjourn

Chairperson Mark Stutsman adjourned the Environmental Protection Commission meeting at 11:10 am on February 19, 2025.

ADJOURNED

				Monthly Waiver Report				
JAN	January and February 2025 AN DNR Reviewer Facility/City Program Subject Decision Date Agency							
JAN	DNR Reviewer	Facility/City	Program	Jeff's West Avenue Automotive requested a waiver from the removal and testing of	Decision	Date	Agency	
				overfill prevention devices. The waiver request did not cite the specific administrative				
1	Keith Wilken	Jeff's West Avenue Automotive	Underground Storage Tank Section	rule(s).	Denied	12.31.24	25utw001	
		Jen 3 West Avenue Automotive	onderground Storage Tank Section	Per 567 IAC Chapter 135.15(1)"e", an underground storage tank system that has not been	Defiled	12.31.24	23010001	
				properly temporarily closed for more than 12 months must be permanently closed. The				
2	Keith Wilken	Neighbors Gas and Grill 199317624	Underground Storage Tank Section	waiver requests allowance of return to service requirements in lieu of closure.	Approved	12.31.24	25utw002	
-				Waiver of Initial Stack Test Requirement for a metal sanding and portable welders. Units	, pp.orod		200002	
3	John Curtin	Service Trucks International	Air Quality Construction Permits	are controlled by a fabric filter baghouse.	Approved	1.2.25	25aqw003	
				The Iowa Department of Natural Resources (DNR) received a variance to operate a				
				temporary combustor and related components while Combustion Turbine -GT1(EU-1) is				
4	Lucas Tenborg	City of Ames Combustion Turbine Station	AQ	under repair, prior to obtaining a permit.	Approved	1.6.25	25aqw004	
5	Danjin Zulic	Bertch Cabinets, LLC	AQ	Waiver of Initial Stack Test Requirement.	Approved	1.7.25	25aqw005	
6	Nate Tatar	Osceola County RWS - May City WTP	Air Quality Construction Permits	Waiver of Initial Stack Test Requirement.	Approved	1.9.25	25aqw006	
7	Karen Kuhn	Boyer Water Treatment Plant	Air Quality Construction Permits	Waiver of Initial Stack Test Requirement.	Approved	1.9.25	25aqw007	
8	Jasmine Bootman	ISU	Air Quality Construction Permits	Waiver of Initial Stack Test Requirement.	Approved	1.15.25	25aqw008	
				Facility requested a 180-day extension to complete SO2 stack testing at maximum rated				
9	Mark Fields	West Branch RNG LLC	AQ	capacity og the manure digester.	Approved	12.23.24	25aqw009	
				Equistar wants to trial a cleaning product on G Furnace, EP 007-P and conduct an				
				engineering stack test to determine emissions and future permitting if the trial is				
10	Lucas Tenborg	Equistar Chemicals	AQ	successful.	Approved	1.22.25	25aqw010	
11	Karen Kuhn	IPL - Ames Operations Center	Air Quality Construction Permits	Waiver of Initial Stack Test Requirement.	Approved	1.23.25	25aqw011	
12	Jasmine Bootman	Bayer Iowa Production Co, LLC - Grinnell	Air Quality Construction Permits	Waiver of Initial Stack Test Requirement.	Approved	1.27.25	25aqw012	
13	Karen Kuhn	IPL - Decorah Operations Center	Air Quality Construction Permits	Waiver of Initial Stack Test Requirement.	Approved	1.28.25	25aqw013	
14	Chris Roling	Marshalltown Water Pollution Control	Air Quality Construction Permits	Waiver of Initial Stack Test Requirement.	Approved	1.29.25	25aqw014	
15	Karen Kuhn	IPL -Marshalltown Operations Center	Air Quality Construction Permits	Waiver of Initial Stack Test Requirement.	Approved	1.29.25	25aqw015	
				The waiver requests to use API Specs 10A, Class H cement during grouting for Pleasant				
				Hill Addition Well 2. Standards require AWWA A100 cement which requires grout to meet				
16	Anna Seeger	Pleasant Hill Addition	Water Supply Construction	ASTM C150 Type 1 or Type 2 (similar to API Spec 10, Class A or Class B)	Approved	1.31.25	25wcw016	
17	Brandon Polzin	IsoNova Technologies, LLC	Quality Construction Permits	Waiver of Initial Stack Test Requirement.	Approved	1-31-25	25aqw017	

Iowa Department of Natural Resources Environmental Protection Commission

ITEM	#5	DECISION
ΤΟΡΙϹ	Solid Wa	ste Alternatives Program (SWAP) – Contract Recommendation

DNR received 9 proposals requesting \$153,938.75 in financial assistance during the January 2025 round of funding. Four (4) project proposals are endorsed for funding for a total of \$65,812.50 in SWAP funding assistance. One (1) endorsed project proposal award is greater than \$25,000 and presented here for Commission approval. This project award, if approved, totals \$37,500 in a combination of a forgivable and zero percent loan.

The endorsed proposal is described in the Attachment.

Funding for the SWAP comes from a portion of the solid waste tonnage fee, assessed on municipal solid waste and construction and demolition waste being landfilled in Iowa.

The review committee consisted of six persons representing the Land Quality Bureau (3), Iowa Society of Solid Waste Operations (1), Iowa Recycling Association (1), and the Iowa Waste Exchange (1).

At this time, the DNR is requesting Commission approval to enter into an agreement with Central Furniture Rescue.

Tom Anderson, Executive Officer II Land Quality Bureau Environmental Services Division March 18, 2025

SOLID WASTE ALTERNATIVES PROGRAM Proposal Recommendation

The following provides a description of the project for which Commission approval is requested.

Central Furniture Rescue 2275 16 th Avenue SW Cedar Rapids, Iowa 52404		Forgivable Loan: 0% Loan: Total Award Amount:		\$ 10,000 <u>\$ 27,500</u> \$ 37,500	
			Cash Match: Project Cost:	<u>\$ 12,500</u> \$ 50,000	
Project Title:	Source Reduction and Reu	use through Strategi	c Planning		
Contact:	Susan Johnston	Phone:	319-251-2008		
Project Type:	Best Practices – Reuse				
Applicant: Description:	Not for Profit The applicant will create a reuse of household furnitu homelessness. The applica and strengthen relationshi other stakeholders. The ap education campaign to rais furniture reuse and to incr	are serving persons a ont will also hire a De ops with furniture pro oplicant will develop se awareness about	nd families coming velopment Director oviders, referral par and implement a m the environmental	out of r to establish tners and narketing and	
Service Area:	Linn County and surround	communities			

Iowa Department of Natural Resources Environmental Protection Commission

ITEM	#6		INFORMATION
ΤΟΡΙϹ	Air Qualit	y – Fiscal Year 2026 Draft Budget Review	

This item is presented to the Commission for information and details the Fiscal Year (FY) 2026 draft budget to support the Air Quality Bureau's (Bureau) services and activities including projected fee revenues and state and federal funds.

The Bureau administers five fee programs. The Title V Fund (Iowa Code § 455B.133B) receives revenue from the Title V emissions fees and the operating permit application fees. These fees fund requirements from Title V of the federal Clean Air Act. The Air Quality Fund (Iowa Code § 455B.133C) receives revenue from the major and minor source construction permit fees and asbestos notifications.

Major or minor status is determined by the quantity of regulated air pollution a facility can emit. Major sources of air pollution pay air emissions fees, operating permit application fees, and major source construction permit fees. Major facilities generally include electric utilities, food and grain processors, manufacturing operations and natural gas pipelines. Minor sources of air pollution pay minor source construction permit fees. Minor sources generally include country grain elevators, asphalt paving plants, concrete batch plants, and small manufacturing operations. Facilities pay asbestos notification fees when they demolish or renovate a building subject to federal emissions standards to prevent the release of asbestos.

Budget Process & Stakeholder Input

Each March the Department presents the Bureau's draft budget and calculated estimate of the total fee revenues for the upcoming fiscal year. Fee revenue is computed to produce total revenues sufficient to pay for the reasonable direct and indirect costs of implementing and administering each respective air quality program area, and is summarized in the attachment. Additionally, the calculated estimates of total revenues for each fee account do not exceed the limits established in statute for these programs. Actual fee revenue collected each year varies depending on the number of applications and notifications received, the complexity of projects submitted, and the total emissions reported.

The Bureau discussed budgets and fees for the air program at a stakeholder fee advisory group meeting on January 7, 2025. The draft FY 2026 budget was presented to the advisory groups and comments were requested through February 14th. No comments were received.

FY 2026 Draft Budget

The Department is proposing to maintain all fees at current levels. Personnel expenses include an estimated increase of 4% and a Department indirect rate of 13.5%. The Department's indirect rate is calculated per state and federal requirements. Where possible, other expenses reflect prior year or anticipated expenses.

Status quo amounts are used for most budgetary items. The Bureau is implementing another year of zero percent (0%) increases on the State Hygienic Laboratory (SHL) and Iowa Waste Reduction Center

agreements, and a 3% reduction to the Linn and Polk County Local Program agreements. These agreements will go before the Commission for approval at the June meeting.

The Bureau will receive an additional \$50,000 from the Groundwater Fund – Solid Waste Account to support the asbestos program. The methodology used to calculate revenue estimates that will be received in FY 2026 for each fee account follows. Revenue remaining in any account at the end of the fiscal year is carried forward in that account for future year expenses.

Title V Emissions Fee

Approximately half of the Bureau budget is funded by the Title V emissions fee. The Bureau has drafted a budget of \$6,220,000 for the direct and indirect expenses for implementing Title V program activities (excluding application review and permit issuance). Major source related core activities include: ambient air monitoring; emissions inventory collection and review; rule, budget, and state implementation plan development; small business assistance; data management and secretarial support; and compliance assistance, field inspections, and enforcement.

The Bureau anticipates 68,000 tons of calendar year 2024 emissions subject to fees. Using a fee rate for FY 2026 of \$70 per tons of air pollution emitted, a fee revenue of \$4,760,000 will be generated. This is less than the statutory cap of \$8,250,000 per year. Total account revenue for FY 2026 is estimated at \$7,534,000, including prior year carry forward and interest.

Title V Emissions Fee	FY 2025	Draft FY 2026	Difference
	Budget	Budget	2026-2025
FTE	26.75	26.75	0.00
Personnel	\$3,568,000	\$3,671,000	\$103,000
Local Programs	\$1,237,000	\$1,198,000	-\$39,000
SHL & Air Monitoring Equipment	\$1,006,000	\$948,000	-\$58,000
IWRC Small Business Assistance	\$230,000	\$230,000	\$0
Misc. Office Expenses	\$174,000	\$173,000	-\$1,000
Total Expenses	\$6,215,000	\$6,220,000	\$5,000
Revenue Summary			
Balance forward	\$2,981,000	\$2,724,000	-\$257,000
Fund interest	\$50,000	\$50,000	\$0
Title V fees (rounded)	\$5,478,000	\$4,760,000	-\$718,000
annual tons (est)	78,251	68,000	-10,251
\$/ton	\$70	\$70	\$0
Total Revenue	\$8,509,000	\$7,534,000	-\$975,000
Revenues - Expenses	\$2,294,000	\$1,314,000	-\$980,000

The FY 2025 budget ending balance is listed as \$2,294,000 while the draft FY 2026 budget reflects a balance forward of \$2,724,000. The difference reflects the anticipated cost savings of \$430,000 in FY 2025.

Title V Operating Permit Application Fee

Operating permits make air quality requirements easier to understand and enforce by collecting in one document conditions that apply to a source. Operating permits for subject facilities in Linn and Polk counties are reviewed by these local programs and issued by DNR. The Bureau has drafted a budget of \$1,125,000 for the direct and indirect expenses for Title V permit application review and permit

issuance. The hourly fee and projected number of applications reviewed and issued are calculated to produce an estimated fee revenue of \$1,005,000, which is less than the statutory cap of \$1,250,000 per year. Total account revenue is estimated at \$1,150,000, including prior year carry forward.

Title V Operating Permit Application Fee	FY 2025 Budget	Draft FY 2026 Budget	Difference 2026-2025
FTE	7.25	7.25	0.00
Personnel	\$883,000	\$889,000	\$6,000
Local Programs	\$202,000	\$200,000	-\$2,000
Misc. Office Expenses	\$36,000	\$36,000	0
Total Expenses	\$1,121,000	\$1,125,000	\$4,000
Revenue Summary			
Carry forward	\$252,000	\$145,000	-\$107,000
Local Program Fee - Pass Through	\$202,000	\$200,000	-\$2,000
Fees	\$708,000	\$805,000	\$97,000
Total Revenue	\$1,162,000	\$1,150,000	-\$12,000
Revenue – Expenses	\$41,000	\$25,000	-\$16,000

Major Source Construction Permit Application Fees

The major source construction permit application program provides for the review and approval of all pre-construction permit applications at major sources. For Prevention of Significant Deterioration (PSD) permit applications at a major source located in Linn County, Linn County reviews the permit application and DNR issues the final permit.

The Bureau has budgeted \$1,294,000 for major source construction permit application processing expenses from this account, consistent with projected workload estimates for the Bureau and Linn County. The hourly fees and projected number of applications are calculated to produce an estimated revenue of \$1,020,000, which is less than the statutory cap of \$1,500,000 per year. Total account revenue is estimated at \$1,336,000, including prior year carry forward.

Major Source Construction Permit Application Fee	FY 2025 Budget	Draft FY 2026 Budget	Difference 2026-2025
FTE	7.50	8.25	0.75
Personnel	\$1,065,000	\$1,240,000	\$175,000
Local Programs	\$21,000	\$20,000	-\$1,000
Misc. Office Expenses	\$30,000	\$34,000	\$4,000
Total Expenses	\$1,116,000	\$1,294,000	\$178,000
Revenue Summary			
Carry forward	\$483,000	\$316,000	-\$167,000
Local Program pass through	\$21,000	\$20,000	-\$1,000
Fees & Interest	\$928,000	\$1,000,000	\$72,000
Total Revenue	\$1,432,000	\$1,336,000	-\$96,000
Revenues – Expenses	\$316,000	\$42,000	-\$274,000

Minor Source Construction Permit Application Fee

The minor source construction permit application program provides for the review and approval of all pre-construction permit applications at non-major sources. The Bureau has budgeted \$1,005,000 for minor source construction permit application processing expenses. The minor source construction permit application fee revenues are calculated to produce an estimated revenue of \$175,000, which is less than the statutory cap of \$250,000 per year. In addition to the fee, the bureau budgets to match the fee contribution with state and federal funds (EPA Performance Partnership Grant (PPG)) of \$836,000.

Minor Source Construction Permit	FY 2025	Draft FY 2026	Difference
Application Fee	Budget	Budget	2026-2025
FTE	8.50	7.25	-1.25
Fee: Personnel	\$157,000	\$159,000	\$2,000
Fee: Misc. Expenses	\$10,000	\$10,000	\$0
PPG: Personnel & Misc. Expenses	\$971,000	\$836,000	-\$135,000
Total Expenses	\$1,138,000	\$1,005,000	-\$133,000
Revenue Summary			
Balance Forward & Interest	\$33,000	\$28,000	-\$5,000
General Funds (GF)/Federal 105			
Funds (PPG)	\$600,000	\$600,000	\$0
Additional GF Funds	\$371,000	\$236,000	-\$135,000
Fees	\$162,000	\$175,000	\$13,000
Total Revenue	1,166,000	1,039,000	-\$127,000
Revenue – Expenses	\$28,000	\$34,000	\$6,000

Asbestos Notification Fee

Under the Asbestos NESHAP Program, inspections are conducted of building renovations, demolitions, and training fires subject to federal emissions standards for the prevention of asbestos releases. The Bureau has budgeted \$322,000 for asbestos program expenses to accommodate inspections, outreach, and support activities. The fees collected based on the number of notifications received are estimated to produce a revenue of \$170,000, which is less than the statutory cap of \$450,000 per year. In addition to the fee revenue, the bureau anticipates receiving \$50,000 from the Groundwater Fund - Solid Waste Account.

Asbestos NESHAP Program	FY 2025	Draft FY 2026	Difference
	Budget	Budget	2026-2025
FTE	2.50	2.50	0.00
Personnel	\$288,000	\$297,000	\$9,000
Misc. Office Expenses	\$26,000	\$25,000	-\$1,000
Total Expenses	\$314,000	\$322,000	\$8,000
Revenue Summary			
Carry forward	\$118,000	\$127,000	\$9,000
Solid Waste revenues	\$150,000	\$50 <i>,</i> 000	-\$100,000
Asbestos notification fees & interest	\$173,000	\$170,000	-\$3,000
Revenue (rounded)	\$441,000	\$347,000	-\$94,000
			0
Revenue – Expenses	\$127,000	\$25,000	-\$102,000

State & Federal Funds and Grants (Not Including those allocated to either the Minor source Construction Permitting Program or the Asbestos Program.)

State and federal funds also fund ambient air monitoring, emissions inventory collection and review, compliance assistance and field inspections, and rule, budget, and state implementation plan development.

State & Federal Funds and Grants	FY 2025	Draft FY 2026	Difference
(with some exceptions)	Budget	Budget	2026-2025
FTE	9.00	9.50	0.50
Personnel	\$2,192,000	\$2,242,000	\$50 <i>,</i> 000
Local Programs	\$1,277,000	\$413,000	-\$864,000
SHL & Air Monitoring Equipment	\$1,519,000	\$1,103,000	-\$416,000
Misc. Office Expenses	\$96,000	\$99,000	\$3,000
Funds for the Minor CP Program	-\$971,000	-\$836,000	135,000
Total Expenses	\$4,113,000	\$3,021,000	-\$1,092,000
Revenue Summary			
General Funds	\$704,000	\$704,000	\$0
Federal 105 Funds	\$740,000	\$740,000	\$0
Additional GF	\$311,000	\$494,000	\$183,000
State Environment First Funds	\$425,000	\$425,000	\$0
Federal 103 Funds	\$497,000	\$473,000	-\$24,000
One-time Federal Monitoring Funds	\$1,436,000	\$185,000	-\$1,251,000
Total	\$4,113,000	\$3,021,000	-\$1,092,000
Revenue-Expenses	\$0	\$0	\$0

Next Steps

The draft budget will be available for informal public comment until the May Commission meeting. Any fees not adjusted by the Commission would remain in effect as previously established. The final budget submitted for entry in the state accounting system will be updated based on public input and any refinements to the final expenses and revenues.

Wendy Walker, Environmental Specialist Senior Program Development & Support Section, Air Quality Bureau Environment Services Division

Memo date: March 18, 2025

ITEM #7

DECISION

Contract with THE UNIVERSITY OF IOWA on behalf of THE STATE HYGIENIC LABORATORY

Recommendation:

Commission approval is requested for a service contract with the State Hygienic Laboratory at the University of Iowa.

Contract Terms:

Amount: Not to exceed \$159,127.00

Dates: May 1, 2025 to May 31, 2027

- **Funding Source(s):** This Contract will be funded through the U.S. Environmental Protection Agency (EPA) Clean Water Act Section 319 Funds; CFDA number 66.460; and Clean Water Act Section 106 funds, CFDA number 66.419.
- **Statutory Authority:** DNR is allowed to contract with the University of Iowa pursuant to Iowa Code section 455B.103(3), and Intergovernmental contracting is authorized by 11 IAC 118.4.

<u>Contract Background</u>: The federal Clean Water Act was amended in 1987 to include Section 319, which established the Nonpoint Source (NPS) Pollution Management Program. The EPA, through the Section 319 program, provides states with grants to carry out NPS pollution control programs, to establish Total Maximum Daily Loads or TMDLs and to fund water quality improvement projects. In Iowa, DNR is the designated lead agency for the Section 319 program. DNR has received Section 319 funding annually since 1990.

Contract Purpose: The parties propose to enter into this Contract to retain the Contractor to provide analytical services for the Clean Water Act Section 319 and TMDL monitoring program. Monitoring and data analysis through this Contract will allow DNR to track water quality improvements from Section 319 funded water quality projects and to collect data needed for the assessment of water bodies on the lowa impaired waters list in support of TMDL development.

Contractor Selection Process:

• DNR is allowed to contract with the University of Iowa pursuant to Iowa Code section 455B.103(3).

Contract History:

DNR has worked with the State Hygienic Laboratory for many years to collect data to help with these efforts. The most recent contracts are the following:

22-ESD-WQB-JPALM-0001, April 1, 2022 - May 30, 2024 totaling \$159,321.60 Extended through May 30, 2025

21-ESD-WQB-JPALM-0002, May 1, 2021-June 30, 2022 totaling \$23,139.00

20-ESD-WQB-JPALM-0002, April 1, 2020-March 31, 2021 totaling \$17,307.00

19-ESD-WQB-JPALM-0001, April 1, 2019 – June 1, 2021 totaling \$144,293.40 Extended through March 31, 2022 on April 26, 2021

Jason Palmer, Natural Resource Biologist, Water Quality Bureau Environmental Services Division March 18, 2025 **5.1 Statement of Work.** Contractor shall perform the following Tasks. Contractor shall complete its obligations under this Contract by the Task Milestone Dates set out in the following table.

Obligation	Task Milestone Date
 Task 1: Environmental Sample Analysis Description: Contractor shall analyze samples collected by DNR staff. SHL shall analyze 900 beach sand samples for Sand E.coli per dry weight gram, with endpoint detection up to one re-run per sample SHL shall analyze 2,500 beach water samples for E. coli SHL shall analyze 230 water samples for the following parameters: Total dissolved solids, total phosphorus, ortho phosphate, total suspended solids, total volatile suspended solids SHL shall analyze 210 water samples for the following parameters: Ammonia, nitrate+nitrite, total Kjeldahl nitrogen, and chlorophyll a SHL shall analyze 150 samples for the following Parameters: Chlorophyll a in sediment, chlorophyll a in periphyton and Hardness as CaCO3 	Sample analysis shall occur as directed though May 30 th 2027. Samples shall be analyzed no later than holding times established by QA/QC documentation agreed upon by both parties prior to sample analysis (included in Table 1).
Task 2: Data TransferDescription: SHL shall make the data generated pursuant to this Contract available toDNR electronically through the State Hygienic Laboratory OpenELIS database webportal. Data shall be available for download by DNR staff in a mutually agreeableformat. The available sample information shall include the STORET station identificationnumber, which will be provided by DNR for all station locations. Data shall beretrievable via the web portal by DNR staff.	SHL shall make completed data and results available to DNR via the SHL OpenELIS web portal not later than 15 calendar days after the end of each month.
Analytical reports shall be available to be retrieved electronically by DNR staff having the appropriate authorization. SHL shall assist DNR staff in obtaining appropriate authorization when requested.	If SHL determines that extra time for analysis should be allowed in specific cases, then a written notification shall be made to the DNR Project Manager, stating that analytical results from a sample will be delayed and the reasons for the delay. This notification shall occur as soon as possible but not later than 15 days following receipt of the sample.

ITEM #8

Contract with THE UNIVERSITY OF IOWA

Recommendation:

Commission approval is requested for a service contract with the State Hygienic Laboratory (SHL) at the University of Iowa.

Contract Terms:

Amount: Not to exceed \$28,417.50

Dates: May 1, 2025 through April 1, 2026

- **Funding Source(s):** This contract will be 25% funded through the Environment First Fund for a total of \$6,682.50. The remainder of this contract will be funded through Iowa Code section 456A.33B Lake Restoration Program (25%), and State of Iowa Fish and Wildlife Trust Fund (50%).
- **Statutory Authority:** DNR has the authority to enter into this contract pursuant to the provisions of Iowa Code section 455B.103.

<u>Contract Background</u>: The shallow lakes monitoring program started in 2005-2006 and has provided the DNR, and other project partners, with beneficial pre- and post- shallow lake renovation information. This contract provides monitoring at 25 lakes. Data collected and analyzed as a part of this contract will help decision makers better understand the effectiveness of shallow lake restoration and allow managers to make more effective management decisions regarding future planning for restoration of shallow lakes across the state. Data collected through this project will be made available through the DNR's publicly available water quality database (AQuIA).

Monitoring of shallow lakes for a variety of water quality parameters leads to a better understanding of these unique ecosystems and how individual systems responded to restoration efforts. Overall, restoration efforts have resulted in lakes with better water clarity, changes to the nutrient dynamics in the lake, and changes to the plant and invertebrate communities. These changes are indicative of a clear-water plant-dominated stable state.

<u>Contract Purpose</u>: The parties propose to enter into this contract to retain SHL to provide laboratory analytical services of samples collected by DNR staff to help assess the effectiveness of shallow lakes restoration projects.

Contractor Selection Process:

DNR is allowed to contract with the University of Iowa pursuant to Iowa Code section 455B.103(3). The following table shows the current methods and fees required under this contract, as well as the maximum samples able to be analyzed this season.

_	Analytical	Test	# of Sample	
Parameter	Method	Fee	S	Total Fee
Total Dissolved Solids	SM 2540 C	\$17.00	125	\$2125
Total Suspended Solids	USGS I-3765-85	\$17.00	125	\$2125
	SM 2540 D			
Total Volatile Suspended Solids	EPA 160.4 TVSS	\$17.00	125	\$2125
Tatal Dhaanhamus as D	EPA 365.1	\$17.00	125 125	\$2125
Total Phosphorus as P	EPA 365.4			
Ammonia Nitrogen as N	EPA 350.1	\$17.00		\$2152
Nitrite + Nitrate as N	EPA 353.2	\$17.00	125	\$2125
Total Kjeldahl Nitrogen	EPA 351.2	\$42.50	125	\$5312.50
Orthophosphate as P	s P EPA 365.1 \$17.00 1	125	\$2125	
Chlorophyll <i>a</i> Analysis of Water	EPA 445.0 Rev 1.2 SM 10200 H	\$49.00	125	\$6125
Subtotals				26,312.50
Indirects (8%)				\$2,105.00
Overall Total Cost				\$28,417.50

Contract History:

Fiscal year 2024 Contract: \$ 26,730.00; 25 lakes in this contract Fiscal year 2023 Contract: \$ 23,760.00; 25 lakes in this contract Fiscal year 2022 Contract; \$ 23,760.00; 20 lakes in this contract Fiscal year 2021 Contract; \$ 27,675.00; 25 lakes in this contract Fiscal year 2020 Contract; \$ 29,330.10; 25 lakes in this contract Fiscal year 2019 Contract; \$ 47,250.00; 25 lakes in this contract Fiscal year 2018 Contract; \$ 26,858.34; 25 lakes in this contract Fiscal year 2017 Contract; \$ 27,433.35; 25 lakes in this contract

Jacklyn Gautsch, Environmental Specialist Senior, OR Mark Moeller Supervisor Water Quality Monitoring and Assessment Water Quality Bureau Environmental Services Division March 18, 2025 ITEM #9

DECISION

Contract with Polk County – Nonpoint Source Education Campaign

Recommendation:

Commission approval is requested for a contract with Polk County, Iowa

Contract Terms:

Amount: Not to exceed \$100,000

Dates: April 1, 2025 to February 28, 2028

DNR shall have the option to extend this Contract for up to six years from the beginning date of the original contract by executing a signed amendment prior to the expiration of this Contract.

Funding Source(s): U. S. Environmental Protection Agency (EPA) Clean Water Act (CWA) Section 319. **Statutory Authority:** Clean Water Act (CWA) Section 319, Iowa Code § 455B.103.

Contract Purpose:

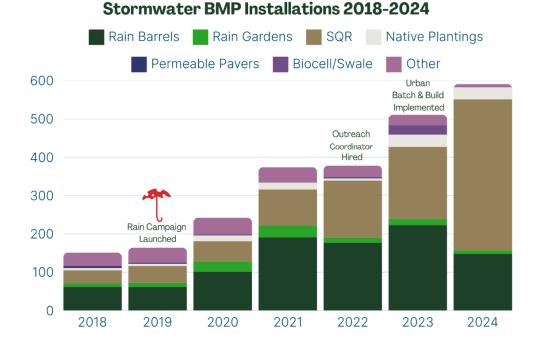
This Contract continues to provide approximately 1/3 of the funding for an educational Outreach Coordinator to be housed within the Polk County Public Works Offices for a three-year period. Central Iowa Watershed Management Authority (WMA) members will provide \$100,000 in matching funds. Polk County will provide \$100,000 in matching funds and \$50,000 in in-kind contributions. The Commission approved this position in nearly identical terms in the March 15, 2022 meeting; this Contract will serve as an extension.

Contract Background:

This Contract provides funding for the Outreach Coordinator who implements an educational campaign called The Rain Campaign. The geographic area of focus is watersheds impacting water quality in Polk County. In the past three years, the Outreach Coordinator has been key to the growth of The Rain Campaign, introducing several new initiatives on a variety of platforms:

- Created the Soil Quality Restoration Batch & Build Handbook to assist communities with large-scale Best Management Practice implementation;
- Partnered with Drake University to create and distribute an awareness survey throughout the Des Moines Metro;
- Assisted 3 new communities in Polk County in developing stormwater cost-share programs:
- Expanded outreach/education opportunities with booths, presentations, workshops, and social media; and
- Resurrected the Walnut Creek Watershed Festival (former volunteer-led event that discontinued in 2020).

With partner communities affirming the desire and need for the Rain Campaign services and watershed education, goals for the next three years include: plans to add new and expand on existing educational tools related to general urban runoff education, pollution prevention, and landscaping for soil and water health; expanding outreach opportunities; rolling out a Plant Native campaign; and implementing regional stormwater batch and build programs.



Annually, Des Moines Metro communities share their participation data with the Outreach Coordinator (table above). This has been used to track cost-share program participation since 2018, and we will continue to gather this information, with the expectation that the number of participants will continue to grow over the next 3 years. An awareness survey was conducted in 2024 in partnership with Drake University to gauge who is participating in the program and identify areas for targeted outreach. We intend to do a similar survey in the next 3 years to identify trends.

Supporting the Iowa Nonpoint Source Management Plan

The Rain Campaign has and will continue to support goals and objectives from the Iowa Nonpoint Source Management Plan, including:

- Goal 1: Improving Iowa Surface Water. Action Step Reduction in pollutant loading from non-point sources.
- Goal 4: Reducing Excess Nutrient Delivery to Iowa Waters. Action Step Improve NPS and nutrient pollution awareness in the state of Iowa via innovative education and outreach materials.

Budget Category	Amount of Contribution	
Total Project Cost	\$350,000	
Monetary Match (Polk County \$100,000 and WMAs \$100,000)	\$200,000	
In-Kind Match (Polk County)	\$50,000	
DNR - Section 319 Funding	\$100,000	

Selection Process Summary: This is an intergovernmental services Contract between DNR and Polk County, Iowa, as authorized under 11 IAC 118.4 and 455B.103.

Contract History: 22-ESDWQBKAMEN-0004: \$100,000 April 1, 2022 – March 31, 2025

Kyle Ament, Watershed Basin Coordinator, Water Quality Bureau Environmental Services Division March 18, 2025

Iowa Department of Natural Resources Environmental Protection Commission

ITEM	#10 DECISION
ΤΟΡΙϹ	Clean Water and Drinking Water State Revolving Loan Fund – FY 2025 Intended Use Plans Fourth Quarter Update

Commission approval is requested for the Clean Water State Revolving Fund (CWSRF) and Drinking Water State Revolving Fund (DWSRF) Intended Use Plans (IUP) third quarter update for State Fiscal Year 2025 (July 1, 2024 – June 30, 2025).

The DWSRF Program provides loans to public water supply systems for treatment, storage, distribution and transmission projects. The CWSRF Program finances publicly owned wastewater and sewer facilities, storm water management projects and nonpoint source control practices for water quality.

Federal regulations require the State to prepare a plan identifying the intended uses of the funds in the SRF and describing how those uses support the goals of the SRF. The SFY 2025 DWSRF IUP contains planned uses of the DWSRF Base Program and also includes planned uses for the Bipartisan Infrastructure Law (BIL) General Supplemental (GS), PFAS/Emerging Contaminants (EC), and Lead Service Line (LSL) Replacement Funds. The SFY 2025 CWSRF IUP contains planned uses of the CWSRF Base Program and also includes planned uses for the BIL PFAS/EC Fund.

These IUPs are published annually and also include project priority lists (PPL), financial management strategies, discussion of set-aside programs and efforts, and planned uses for administrative accounts. These IUPs are then updated quarterly and include an analysis of current and projected finances, new projects and changes to loan status on the PPLs, and any necessary programmatic updates.

Attachment 1 to the CWSRF IUP and DWSRF IUP serves as the project priority list for the SRF Base Program Funds and the BIL GS, PFAS/EC, and LSL Replacement Funds.

Each draft IUP is released for public comment and review, and then presented for approval to the Commission. A public meeting was held via conference call on February 27, 2025 to highlight changes to the plan and to receive comments. No comments were received. The written comment period closed on March 6, 2025. No written comments were received.

A summary of the new projects added to the PPLs for the fourth quarter of SFY 2025 are as follows:

(3) CWSRF Planning & Design Loan applications	(totaling \$3,757,500)
(6) CWSRF IUP applications for construction projects	(totaling \$95,776,000)
(8) DWSRF Planning & Design Loan applications	(totaling \$6,438,100)
(6) DWSRF IUP applications for construction projects	(totaling \$29,211,000)

Funds are available or obtainable to provide the anticipated disbursements for these projects.

Theresa Enright, SRF Coordinator Department of Natural Resources March 18, 2025 DRAFT

FY 2025 INTENDED USE PLAN CLEAN WATER STATE REVOLVING FUND



INVESTING IN IOWA'S WATER

Approved by the Environmental Protection Commission (EPC) on June 18, 2024. Approved by EPC on September 17, 2024. Approved by EPC on December 17, 2024. Approval anticipated by EPC on March 18, 2025.

Table of Contents

Int	oduction	
Α.	Highlights and Changes	1
Β.	SRF Program Overview	1
	SRF Program Administration	1
	Intended Use Plans	2
	Application Process	5
C.	SFY 2025 CWSRF Program Goals	6
	Short Term Goals	6
	Long Term Goals	6
D.	SFY 2025 Program Activities to be Supported	6
	CWSRF Base Program	7
	CWSRF BiL Programs	. 11
Ε.	Financial Administration	. 12
	Rates, Fees and Loan Terms & Conditions	. 12
	Project Readiness for Loan Application	. 12
	Affordability Criteria	. 13
	Additional Subsidization	. 13
	Equivalency	. 13
	Criteria and Method for Distribution of Funds	. 14
	Other Program Uses	. 16
F.	Technical Assistance	. 17
Ар	pendix A - Affordability Criteria	. 18
	Revised Affordability Criteria used to determine DAC Status	. 18
Ар	pendix B - Additional Subsidization	.21
	Previous Loan Forgiveness Opportunities	. 21
	SFY 2025 LF Criteria	. 21
	FFY 2024 CWSRF Base Capitalization Grant and BIL General Supplemental Fund	. 22
Ар	pendix C - Project Ranking Criteria	. 24
	PPL Ranking Criteria	.24
	PPL Scoring Criteria	. 24
	Special Purpose Funds Scoring Criteria	.24
Ар	pendix D - Interest Rates, Fees, and Loan Terms	. 27
	Types and Terms of Financing	. 27
	Interest Rates	. 27
	Fees	
	pendix E - Estimated Sources and Uses	
	pendix F - State Match	
Ар	pendix G - Federal Assurances, Certifications and Proposals	
	Specific Proposals and Certifications	
	Federal Assurances	
Ар	pendix H - Funding Recommendations	
	General NPS Assistance Projects for Approval of Land Purchase	
	General NPS Assistance Projects Receiving Special PURPOSE Funding	
	pendix I - Public Review and Comments Received	
	pendix J – IUP Acronyms	
Att	achment 1 - CWSRF PPL	. 41

Introduction

Under the authority of Title VI of the Federal Water Pollution Control Act and Iowa Code Sections 455B.291-455B.299, the Clean Water State Revolving Fund (CWSRF) Program finances wastewater treatment, sewer rehabilitation, stormwater quality improvements, and nonpoint source (NPS) projects.

As of June 30, 2023, Iowa's CWSRF Programs have provided over *\$4 billion* in financial assistance for wastewater infrastructure, agricultural best management practices, and other water quality projects since 1989. With the State Fiscal Year (SFY) 2025 Intended Use Plan (IUP) and future program plans, Iowa's SRF will continue to help Iowans protect public health and the environment through investing in Iowa's water.

A. Highlights and Changes

In the past few years, many exciting opportunities have developed to advance environmental equity in the water sector through increased investment in water and wastewater infrastructure. Iowa is expanding and revising the SRF Program, as needed, to adapt to and take advantage of these new opportunities. Highlighted below are some of the changes Iowa SRF is incorporating into SFY 2025 IUPs.

- Plans for implementing funding for the General Supplemental (GS) and PFAS/Emerging Contaminants (EC) funding awarded from the Infrastructure Investment and Jobs Act (IIJA), also known as, Bipartisan Infrastructure Law (BIL) are included in this annual release of the IUP.
- The Socioeconomic Assessment (SA) Tool used to define a Disadvantaged Community (DAC) (DWSRF Program) and Affordability Criteria (CWSRF Program) has been updated with current American Community Survey and state-level employment data and will be referred to as the SFY 2025 SA Tool.
- ✓ DAC eligibility will be evaluated at the time of IUP application. All projects added to the Project Priority List (PPL) during SFY 2025 will receive a DAC score based on the SFY 2025 SA Tool and this score will not change with future SA Tool updates. All projects listed on the approved PPL prior to SFY 2025 will continue to use the DAC score in accordance with the SFY 2024 SA Tool.
- ✓ The amount of loan forgiveness (LF) funds available to a community will be determined in accordance with a set scale based on a DAC score (see Appendix B).
- ✓ Additional subsidization in the form of principal LF will be applied to the SRF portion of eligible <u>construction</u> <u>costs.</u>
- ✓ Priority funding for all available Base Cap Grants and BIL GS LF will be awarded based on total project priority points and DAC score, with consideration given to compliance status and date of loan execution.
- Beginning in SFY 2025, IUP application deadlines for General Nonpoint Source (GNS) projects will align with the Point Source application deadlines of March, June, September, and December of each year. Planning and Design (P&D) loan applications deadlines will remain the same and accepted in April, July, October, and January of each year.
- ✓ Funding for new Water Resources Restoration projects (Sponsored Projects) is not available during SFY 2025.
- The SRF GNS Program is now offering a "Special Funding Opportunity" to communities interested in constructing NPS practices to manage stormwater or other nonpoint pollutants. Applications will be scored and qualifying communities will receive up to \$500,000 at 0% interest for General NPS direct loans.

B. SRF Program Overview

SRF PROGRAM ADMINISTRATION

The unique partnership between the Iowa Department of Natural Resources (DNR), Iowa Finance Authority (IFA), and the Iowa Department of Agriculture and Land Stewardship (IDALS) is the foundation for the success of the SRF programs. These agencies work together to deliver streamlined programs and good customer service:

- DNR-Administers the environmental, permitting, and regulatory compliance aspects of the program as well as project level approval, eligibility and compliance
- IFA-Administers the financial aspects of the program including fund management, bond issuance for state match and leveraging, loan approval, disbursement, and servicing.
- IDALS-Through a contractual agreement with DNR, IDALS administers three SRF NPS Linked Deposit Programs and provides technical assistance to the CWSRF NPS Programs

Iowa's SRF also relies on partnerships with Soil and Water Conservation Districts, county public health agencies, watershed and land trust organizations, and lending institutions across the state to implement program and financial goals.

INTENDED USE PLANS

The State of Iowa IUP for the CWSRF is prepared annually in accordance with the provisions of Clean Water Act (CWA), 40 CFR Part 35 and Iowa Code Sections 455B.291-455B.299 and 567 Iowa Administrative Code (IAC) Chapters 90-93.

The IUP is developed annually in June and updated quarterly in September, December, and March (or more often as needed). This IUP covers activities during the SFY 2025, July 1, 2024 through June 30, 2025.

The IUP identifies the intended use of funds available to the SRF, the program's goals, information on the types of activities to be supported, assurances and specific proposals on the manner by which the State intends to meet the requirements of the Operating Agreement with the U.S. Environmental Protection Agency (EPA), sources and uses of funds, criteria and method for distribution of funds, the loan rates, terms, and fees for the fiscal year, and includes a ranked listing of projects to be funded.

The IUP and PPL are submitted to the EPA as part of the application for a capitalization grant. The IUP and PPL are reviewed and approved quarterly by the Iowa Environmental Protection Commission (EPC). Federal and state law requires, and Iowa welcomes, public participation in the development of the IUP.

METHOD OF AMENDMENT OF THE IUP

The Iowa SRF Program will follow this IUP in administering CWSRF funds in SFY 2025. Any revisions of the goals, policies and method of distribution of funds shall be addressed by a revision of the IUP, including public participation. Minor adjustments in funding schedules and Ioan amounts are allowed without public notification by the procedures of this IUP and state rules for administration of the CWSRF. Public notice of amendments will be made if borrowers are added to or removed from the PPL.

PUBLIC REVIEW AND COMMENT

(See Appendix I - Public Review and Comments Received)

The SRF Program accepts new IUP applications quarterly by the first business day in March, June, September, and December¹. The DRAFT IUP and PPL are updated and available to the public for review about 60 days after the quarterly IUP application deadline. The IUP is posted on the CWSRF Program webpage of the SRF Program's website (<u>www.iowasrf.com</u>) and public comments are accepted for up to 30 days following the posting at <u>srf-pc@dnr.iowa.gov</u>.

Public Hearings are typically scheduled on the final Thursday of the months of May, August, November and February to highlight changes from the previous quarter, when applicable, and to collect public comments. Information on how to participate in the public hearing is provided through listservs and on the SRF website². A final draft version of the IUP, including all comments and SRF responses to the comments received, will be posted as part of the EPC Meeting and Agenda on the EPC webpage on the DNR's website³.

An open forum client contact group meeting will be held on the Thursday prior to each EPC meeting to discuss agenda items. The IUP is approved quarterly by the EPC at regularly scheduled EPC meetings typically held the third Tuesday of the months of June, September, December and March. EPC meetings are open to the public, providing a final opportunity for public comment on the IUP.

¹ Clean Water Program page of <u>https://www.iowasrf.com</u>

² <u>https://www.iowasrf.com/intended-use-plan-public-hearings/</u>

³ https://www.iowadnr.gov/About-DNR/Boards-Commissions/Environmental-Protection-EPC

All of the opportunities mentioned above are open to the public. Meetings and hearing information are posted on the Media Center and IUP Public Hearings⁴ pages of the <u>SRF website</u>, and announced through agency-managed listservs. Public comments are accepted at <u>srf-pc@dnr.iowa.gov</u>.

PROJECT PRIORITY LIST

(See Attachment 1 – CWSRF PPL)

Administration of the CWSRF Program includes developing a priority list of projects to receive loan assistance, in accordance with DNR rules 567 IAC Chapter 92 (455B). Attachment 1 constitutes the CWSRF PPL and is included as a separate, sortable Excel file. This PPL will be amended quarterly during SFY 2025 and includes projects funded by both CWSRF Base and BIL Funds.

The PPL is a list of projects currently requesting funding from the SRF. This list provides the CWSRF Program with a projection of loan funding assistance needed for applications. Priority order is determined by point source rating criteria defined in 567 IAC Chapter 91 (455B). More information on priority ranking is available in Appendix C - Project Ranking Criteria. Projects are listed on the PPL in ranking order by the IUP year and quarter the application was received. P&D loan applications are not ranked.

Pursuant to Section 606(c) (3) of the CWA and 40 CFR Part 35, the PPL includes the following required items: name of the potential borrower; project description; National Pollutant Discharge Elimination System (NPDES) Permit Number (as applicable); SRF project number; projected amount of eligible assistance; and type of assistance. The PPL may also include project ranking, project status or DAC score.

The PPL (Attachment 1) includes funding for the following activities during SFY 2025:

- **Planning and Design Loans.** These are loan requests that cover planning and engineering costs related to the design of an eligible CWSRF project and the development of a Facility Plan (FP).
- New Section 212 Treatment Works Projects. Projects are added to the PPL only after a complete IUP application is received, the project has passed a preliminary review of eligibility, and the project is scored.
- Segments of Previously Funded Section 212 Treatment Works Projects. Subsequent segments of a project which have previously received funding priority or assistance will be placed on the PPL and may carry over their original priority point total from the previous year.
- New General Nonpoint Source Projects including Source Water Protection. Projects are added to the PPL only after a complete IUP application is received, the project has passed a preliminary review of eligibility, and the project is scored.
- Unfunded Prior Years' Section 212 Treatment Works and General NPS Projects. These are loan requests remaining on the PPL from previous years' IUPs. It is Iowa's intention to make CWSRF loans to these projects during SFY 2025 if they are ready for a binding loan commitment.
- **Supplemental Financing.** Supplemental financing provides additional funds for projects listed in previously approved IUPs. These funds will be used to cover cost overruns on previously approved scopes of work and are added to the IUP as they are requested.

Fundable projects are further identified as "C – Contingent" (indicating that the project has not yet met all eligibility criteria required to receive a specific funding source), "P - in planning," "R - ready for loan" (indicating that the construction permit and environmental review (ER) have been completed), and "L - loan signed."

If a project on the approved IUP list is not going to proceed or will not be utilizing SRF funds, the applicant should notify the SRF in writing that they wish to withdraw the IUP application from the PPL. For the purpose of program planning, applicants with projects on the PPL for longer than 3 years (or listed in Appendix H - Funding Recommendations of this IUP) will be required to evaluate their original IUP application to determine if the scope and cost of the project are still accurate and if they intend to proceed with the project. Applicants will be asked to provide an updated project schedule, scope and cost, as necessary. A notification may be sent to the SRF applicant that their project may be dropped if

⁴ <u>https://www.iowasrf.com/intended-use-plan-public-hearings/</u> and <u>https://www.iowasrf.com/media-center/</u>

adequate progress toward a binding loan commitment is not demonstrated within six months following the notice. If a project is withdrawn or dropped from the PPL, the applicant may reapply when the project is ready to move ahead.

Project Scope. The scope of the project must be outlined in the IUP application and in the FP.

Scope Changes. Changes to the scope are allowed <u>prior to executing an SRF loan</u>. Significant changes in scope may cause delays if additional work is required by the project manager or ER specialist. Once a loan is signed, only minor changes to the scope are allowed and only if the changes do not require additional public bidding, technical or ER.

TYPES OF FINANCIAL ASSISTANCE

(See Appendix D - Interest Rates, Fees, and Loan Terms)

The Iowa SRF Program provides low-interest financing using one of three financing mechanisms:

- **Direct Loans** CWSRF funds are used to purchase municipal bond debt, secured by utility system revenues or a general obligation pledge.
- Loan Participation CWSRF funds are used to purchase an existing loan from a lender. These loans are not listed in the PPL but are identified in Appendix H Funding Recommendations of the CWSRF IUP and are individually reported in the annual report.
- Linked Deposit CWSRF funds are deposited with a participating lender and are used to fund the loan and reduce the interest rate. These loans are not listed in the PPL but are reported by total program usage in the annual report.

Direct Loans for **P&D** are available to eligible public and private borrowers to cover engineering and project development costs such as testing and scoping, preparing FPs, and project specifications that are directly related to the development of an eligible SRF treatment works or General NPS project.

Direct Loans for *Section 212 Treatment Works Projects* are available to Publicly Owned Treatment Works (POTW) to address new construction or improvements to existing wastewater treatment facilities, treatment techniques, transmission lines and collection systems.

Financial assistance for **NPS Projects** is available to public and private borrowers in the form of direct loans, loan participations or linked-deposit loans, depending on the borrower and project type. These projects address stormwater quality, inadequate septic systems, landfill closure, lake restoration, soil erosion control, brownfield cleanup, manure management and more (see SFY 2025 Program Activities to be Supported).

Current interest rates and fees are established in the IUP in Appendix D - Interest Rates, Fees, and Loan Terms and are published on the Loan Interest Rates⁵ page of the SRF website.

LF criteria is established in the IUP in Appendix B - Additional Subsidization. Recipients of LF are publicly announced through listservs, news releases and published in the annual report.

CO-FUNDING

The SRF strives to assist communities with the most affordable financing for their water quality projects. SRF funding can be combined with several other funding sources to make costly infrastructure projects possible. Joint funding with other funding agencies is crucial to making wastewater infrastructure upgrade projects affordable for some communities.

Other state and federal funding sources may have funding requirements in addition to those required under the SRF Program. When projects are co-funded, borrowers should be aware that projects may become subject to compliance with other federal funding requirements that are not necessarily required by the SRF Program. Examples include, but may not be limited to, the Single Audit Act or Build America, Buy America (BABA) Act.

⁵ <u>https://www.iowasrf.com/loan-interest-rates/</u>

The Iowa SRF Program is committed to coordinating with other funding agencies to simplify the process of co-funding and to find an affordable solution to wastewater needs.

EMERGENCY FUNDING

A Memorandum of Understanding (MOU) between EPA and the Federal Emergency Management Agency (FEMA) provides a framework for SRF programs to assist and collaborate with FEMA disaster assistance grant programs. The Iowa SRF Program will work with communities on a case-by-case basis to provide assistance addressing public health threats related to drinking water and wastewater resulting from a disaster. Some of the ways the SRF can help following a disaster include:

Use SRF loans as match for FEMA grants. FEMA funds will generally pay for a percentage of the repair or replacement costs for public water and wastewater systems damaged by natural disasters or projects to prevent or mitigate future disasters. The SRF can be used to finance the amount not covered by FEMA.

Use SRF funds as short-term loans to be repaid with FEMA grants. There may be times when a public facility has been approved for a FEMA grant but there is a delay in receiving the funds. In those situations, after all program requirements are met, an SRF loan may be used to finance the repairs and then be repaid with FEMA money. Emergency loans meeting these conditions may be executed and then reported in the next quarterly IUP update.

APPLICATION PROCESS

New CWSRF IUP applications for **construction projects, including General NPS projects,** will be accepted on a quarterly basis the first business day of the months of March, June, September and December.

Infrastructure/Point Source Construction Projects: IUP applications can be found on the Clean Water Loan Program page of the SRF website⁶ and are submitted to <u>srf-iup@dnr.iowa.gov</u>.

<u>General Nonpoint Source (GNS) Projects</u>: IUP applications and instructions can be found on the SRF website⁷, and submitted to <u>srf-iup@dnr.iowa.gov</u>.

Applications for **P&D** will be accepted on a quarterly basis the first working day of the months of April, July, October and January.

<u>*P&D Projects:*</u> Applications are available on the P&D Loan Program page of the SRF website⁸ and are submitted to IFAs SRF Program Staff at <u>waterquality@iowafinance.com</u>.

<u>Linked Deposit Programs</u>: Applications for these programs are accepted on a continuous basis. Instructions and applications for each program can be found on the SRF website⁹.

Project applications eligible for SRF funding under the BIL General Supplemental and BIL PFAS/EC Fund will use the CWSRF IUP application and follow the same quarterly IUP application cycle as the CWSRF Base Program. Additional application information may be required for projects applying for BIL Funds. The SRF Program will provide additional application materials and guidance for BIL Funds directly to applicants, as applicable, and application materials will be available on the SRF website¹⁰.

⁶ Clean Water Loan Program page of <u>https://www.iowasrf.com/clean-water-loan-program/</u>

⁷ NPS Water Quality Programs "Programs for Communities" page <u>https://www.iowasrf.com/general-non-point-source/</u>

⁸ P&D Loan Program page of <u>https://www.iowasrf.com/planning-and-design-loans/</u>

⁹ NPS Water Quality Programs, "Programs for Landowners" page of <u>https://www.iowasrf.com/nonpoint-source-water-quality-programs/</u>

¹⁰ BIL page of <u>https://www.iowasrf.com/bipartisan-infrastructure-law/</u>

C. SFY 2025 CWSRF Program Goals

SHORT TERM GOALS

Goal: Apply for all available Federal Fiscal Year (FFY) 2024 Base and BIL Capitalization Grants.

Goal: Commit loan funds to as many recipients as possible in accordance with the state priority rating system, the IUP, staff resources, and available funding, to assist in the construction of projects with the highest water quality impacts.

Goal: Update internal tracking systems and software to assist with streamlining and improving processes necessary to co-administer the CWSRF Program.

Goal: Update marketing materials, program resources and website to facilitate communication and outreach with customers and to provide clear, concise and readily accessible program information and guidance.

Goal: Assign/reallocate LF funds from previous capitalization grants to fulfill additional subsidization requirements.

Goal: Continue the partnership with the Environmental Finance Center's (EFC) technical assistance resources to assist DAC borrowers with accessing Iowa SRF Program funds.

Goal: Continue implementing the state's oversight program for American Iron and Steel (AIS) requirements and BABA requirements; and in cooperation with co-funding sources, as needed.

Goal: Continue outreach efforts to educate borrowers on current and upcoming NPS funding opportunities, including updates to the SRF NPS website regarding the new General NPS direct loan incentive or "Special Purpose Financing."

Goal: Expand marketing and outreach efforts of SRF NPS programs, including targeted outreach to communities that may benefit from the new General NPS direct loan special purpose financing.

LONG TERM GOALS

Goal: Endeavor to make the SRF Program the first choice for Iowa communities to finance a water infrastructure project.

Goal: Work with other state and federal agencies to coordinate water quality funding.

Goal: Maintain mechanisms for funding the ongoing administration of the program that will assist POTWs in achieving compliance with public health objectives of the CWA.

Goal: Maintain the long-term financial integrity of the CWSRF Program by managing its assets to realize a rate of return that will sustain the CWSRF Loan Program in perpetuity.

Goal: Apply program requirements that are simple and understandable and do not add unnecessary burdens to applicants or recipients.

Goal: Implement programs that effectively address water quality needs and target appropriate audiences.

Goal: Provide communities with innovative funding mechanisms to encourage the financing of nonpoint source projects that improve and/or protect the water quality of Iowa's surface and groundwater for public health, native fish and wildlife.

D. SFY 2025 Program Activities to be Supported

Iowa's CWSRF Program can fund a wide variety of water quality improvement and protection efforts. In 1987 when the program was established, there were three statutory eligibilities. The CWSRF Program eligibilities have since been expanded by the American Recovery and Reinvestment Act (ARRA) of 2009, the Water Resources Reform and Development Act (WRRDA) of 2014, and the America's Water Infrastructure Act (AWIA) of 2018 to incorporate twelve

eligibilities. These eligibilities allow Iowa SRF to fund a variety of project types. Eligible projects exist under all of the following categories: Centralized Wastewater Treatment, Energy Conservation, Water Conservation, Stormwater, Agricultural Best Management Practices, Decentralized Wastewater Treatment, Resource Extraction, Contaminated Sites, Landfills, Habitat Protection and Restoration, Estuary Protection and Restoration, Silviculture, Desalination, Groundwater Protection and Restoration, Surface Water Protection and Restoration, Planning /Assessment, and Source Water Protection.¹¹

CWSRF BASE PROGRAM

Allotments for the FFY 2024 EPA Capitalization Grants have been determined and the Iowa SRF Program will apply for and/or receive FFY 2024 CWSRF Base Program Funding during the SFY 2025.

FFY	Funding Source	Allocation Amount*
2024	CWSRF Base Cap Grant	\$11,048,000

*This award amount is anticipated to be received by SFY 2025 but has not been received as of the publication of this DRAFT IUP

POINT SOURCE ASSISTANCE-CWA 603 (C) 1 - SECTION 212

<u>Eligible Borrowers</u>: Any municipal, interstate, or state agency for the construction of publicly owned, centralized wastewater treatment projects.

<u>Eligible Activities:</u> Eligible projects address primary and secondary treatment, advanced treatment, sewer system repair and replacement, combined sewer operations (CSO) correction, resilience to extreme weather events, security and system consolidation/regionalization.¹²

<u>Special Conditions</u>: Projects selected as equivalency will comply with the federal requirements described in E. Financial Administration of this IUP.

NONPOINT SOURCE ASSISTANCE PROGRAMS

Iowa authorizing legislation allows the use of CWSRF Program funds for NPS pollution control projects. Iowa SRF is committed to funding projects that control NPS pollution. An annual budget is established for each program to ensure that funding is dedicated to these initiatives. During SFY 2025, budgets may be modified in future IUP updates, based on need.

Financial assistance for NPS assistance programs is provided through three funding mechanisms: loan participation, direct loan, or linked deposit (see Section B. SRF Program Overview, Types of Financing, for more details). Public entities are eligible for direct loans, private entities are eligible for loan participation, and private landowners are eligible for linked-deposit financing.

General Nonpoint Source Program-CWA Section 603(C)2-Section 319

Nonpoint Source Assistance Programs	Proposed SFY 2025 Budget	
General NPS Program	\$10,000,000*	

*The SRF Program may adjust this amount in future updates based on project demand and funding availability.

¹¹ <u>https://www.epa.gov/cwsrf/clean-water-state-revolving-fund-cwsrf-factsheets</u>

¹² https://www.epa.gov/sites/default/files/2016-07/documents/overview of cwsrf eligibilities may 2016.pdf

Loan Participation Financing

Eligible Borrowers: Private entities

<u>Eligible Activities:</u> Eligible projects must implement NPS management programs established under Section 319 of the CWA. Projects must support Iowa's State NPS Management Plan¹³ or a nine-element watershed-based plan and must be for the primary purpose of water quality improvement or protection. Projects primarily for the purchase of land must meet the definition of "projects" in IA Code 455B.291 and require separate approval by the EPC¹⁴.

Applications and instructions for General NPS projects can be found on the NPS Water Quality Programs, "Programs for Communities" page of the SRF website.¹⁵

Projects funded as loan participation are listed in Appendix H - Funding Recommendations. NPS assistance offered as loan participation is reported by project in the annual report.

Direct Loan Financing

<u>Eligible Borrowers</u>: Cities, counties, and other public entities with the ability to issue a bond or generate revenue to repay a CWSRF loan. Borrowers must be an owner of record or demonstrate long-term control of the project area.

<u>Eligible Activities</u>: Eligible projects must implement NPS management programs established under Section 319 of the CWA. Projects must support Iowa's State NPS Management Plan or a nine-element watershed-based plan and must be for the primary purpose of water quality improvement or protection.

<u>Application Process</u>: Applications and instructions for General NPS projects can be found on the NPS Water Quality Programs, "Programs for Communities" page of the SRF website.

Beginning September 1, 2025, a revised application will be in effect and all General NPS direct loan project applications eligible for placement on the PPL will also be scored using the Special Purpose Scoring Criteria outlined in Appendix C – Project Ranking Criteria.

Projects funded as a direct loan under this program are listed in Attachment 1 – CWSRF PPL.

SPECIAL PURPOSE FUNDING OPPORTUNITY

During SFY 2025, the SRF Program will be offering a competitive NPS funding incentive to encourage implementation of locally directed, water quality improvement projects. This incentive intends to reward NPS projects that demonstrate high water quality benefits, sound design, and project readiness through special purpose financing.

Beginning with General NPS project applications received by the September 1, 2024 application deadline, projects eligible for placement on the PPL will also be scored using the Special Purpose Scoring Criteria outlined in Appendix C – Project Ranking Criteria, specifically to determine eligibility for this special purpose financing opportunity.

<u>Funding Opportunity</u>: Direct loans will be offered to eligible applicants at 0% interest for up to \$500,000 per General NPS project. Loan amounts can be up to 100% of the project costs with no limitation on total project amounts and project costs above \$500,000 will be funded at the current SRF interest rate. This incentive will be available on a first come, first-funded basis until all available funding has been obligated. Eligible project costs in excess of \$500,000 can be funded through a General NPS SRF loan at the standard interest rate.

<u>Eligibility Requirements</u>: Projects scoring a minimum of 10 points out of 20 qualify for, and may be offered special purpose funds.

¹³ <u>https://www.iowadnr.gov/environmental-protection/water-quality/watershed-improvement/nonpoint-source-plan</u>

¹⁴ Iowa Administrative Code 567 - 93 (455B)

¹⁵ Nonpoint Source Water Quality Programs "Programs for Communities" page <u>https://www.iowasrf.com/general-non-point-source/</u>

<u>Eligible Borrowers</u>: Public entities with an established stormwater utility; or the ability to issue a bond; or another funding source available to repay a CWSRF loan. Borrowers must be an owner of record or demonstrate long-term control of the project area.

Eligible Activities: All General NPS project activities listed under the General NPS section above.

<u>Timeline</u>: The first round of applications will be accepted by September 1, 2024 for the fourth quarter of SFY 2025 IUP. Notices of application scores and funding approval will be available 4-6 weeks after each quarterly submission deadline. Subsequent project applications will continue to be accepted quarterly the first working day of December, March, and June as funds are available.

<u>Application Process</u>: Details regarding the application submission, review and scoring process are available on the SRF NPS Water Quality Programs webpage <u>https://iowasrf.com/general-non-point-source/</u>.

NPS Assistance Programs	Proposed SFY 2025 Budget	
General NPS Special Purpose Funding	\$10,000,000*	

*The SRF Program may adjust this amount in future updates based on project demand and funding availability.

Projects funded with Special Purpose Funding are listed in Appendix H - Funding Recommendations.

Linked Deposit Programs and Financing

Four NPS Assistance Programs have been established which target areas of need allowed under federal guidance and identified in the state NPS Water Quality Management Plan. Iowa SRF contracts with the IDALS to administer the Local Water Protection (LWPP), Livestock Water Quality Facilities (LWQ), and Stormwater Best Management Practices (SWP) programs through local Soil and Water Conservation Districts. The Onsite Wastewater Systems Assistance Program (OSWAP) is administered through cooperation between DNR and county sanitarians.

Nonpoint Source Linked-Deposit Assistance Programs	Proposed SFY 2025 Budget
SWP Practices Program	\$500,000
LWQ Program	\$6,000,000
LWP Program	\$2,000,000
OSWAP	\$1,500,000

Application Process:

Applications and instructions for Linked-Deposit Assistance Programs can be found on the NPS Water Quality Programs, "Programs for Landowners" page of the SRF website.¹⁶

Individual loan applicants are not identified in this IUP but loans are reported by program use in the annual report.

Onsite Wastewater Systems Assistance Program (OSWAP) provides loans to replace inadequate septic systems. New systems must be certified by county sanitarians.

Eligible Borrowers: Private homeowners in a location not served by public sewers.

Eligible Activities: Projects must include replacement of septic tank and secondary treatment system.

¹⁶ NPS Water Quality Programs "Programs for Landowners" page <u>https://www.iowasrf.com/general-non-point-source/</u>

Local Water Protection (LWP) Program addresses soil, sediment, and nutrient control practices on agricultural land.

Eligible Borrowers: Private landowners.

<u>Eligible Activities:</u> May include but not limited to buffer strips, field borders or windbreaks, filter strips, grade stabilization structures, grassed waterways, sediment basins, terraces, wetlands and bioreactors.

Livestock Water Quality Facilities (LWQ) Program assists livestock producers with minimizing or eliminating NPS pollution from animal feeding operations.

Eligible Borrowers: Private livestock producers (only facilities with fewer than 1,000 animal unit capacity).

<u>Eligible Activities</u>: Improvements to existing animal feeding operations. May include but not limited to manure storage structures, including roofed buildings and solid settling basins, vegetative filters, manure management plans and prescribed grazing.

Stormwater Best Management Practices (SWP) offers financing for projects that address storm water quality and are designed to keep pollutants out of waterways.

Eligible Borrowers: Homeowners, developers and other private entities

<u>Eligible Activities:</u> May include but not limited to detention basins, grassed waterways, infiltration practices, pervious paving systems, ponds or wetland systems and soil quality restoration.

Sponsored Project Program

The CWSRF Water Resource Restoration Sponsored Project Program or "Sponsored Projects" provides wastewater utilities with the opportunity to fund locally directed, watershed-based, NPS projects that address water quality issues. Iowa Code Section 384.84 authorizes these projects to be financed with sewer revenues. On a CWSRF loan with a sponsored project, the utility borrows for both the wastewater improvement project and the sponsored project. However, the overall interest rate on the total amount of principal borrowed is reduced so that the utility's ratepayers do not pay any more than they would have for just the wastewater improvements.

NPS Assistance Programs	Proposed SFY 2025 Budget	
Sponsored Project Program	\$0	

In SFY 2025 funding will not be made available for new sponsored projects. In lieu of allocating funds to sponsored projects from the CWSRF fund, subsidization shall be provided to qualifying projects funded through the General NPS loan program, "Special Purpose Funding". <u>Funding for previously awarded sponsored projects remains unchanged.</u>

Program resources are available for *current* projects on the Water Resource Restoration Sponsored Projects webpage.¹⁷

<u>Loan Amendments</u>. Beginning with projects awarded in SFY 2022, Sponsored Project loan amendments must be executed prior to the second principal payment on the sponsoring CWSRF loan or the Sponsored Project award may be withdrawn.

<u>Scope Change.</u> The waterbody, watershed, and water quality concern identified in the Water Resource Restoration Sponsored Project application cannot be changed after an application has been awarded funding.

¹⁷ NPS Water Quality Programs, Programs for Communities at <u>https://www.iowasrf.com/water-resource-restoration-sponsored-projects/</u>

<u>Maintenance.</u> Water quality practices funded through sponsored projects must be maintained for the useful design life of the practice. Sponsored Project recipients are required to develop and execute a maintenance plan for all practices, and agree to a Water Resource Restoration Sponsored Project Performance Agreement to ensure that the water quality practices being funded are constructed and maintained in a manner that will achieve, and continue to provide, the water quality improvement according to the approved design.

CWSRF BIL PROGRAMS

The IIJA, also known as the BIL, provides CWSRF programs with two additional capitalization grants annually through FFY 2026. Allotments for the FFY 2024 EPA capitalization grants have been determined and the Iowa SRF Program will apply for and/or receive FFY 2023 and 2024 BIL Funding during the SFY 2025.

Due to BIL funding requirements, projects financed with BIL PFAS/EC and General Supplemental funding must enter into a loan assistance agreement within one year of becoming eligible for the funds. CWSRF staff may bypass projects that have not signed a loan obligation within one year. If an eligible project is bypassed, the applicant may be reconsidered when the project is ready to move ahead, as funding is available, or may be financed through CWSRF Base Funds.

CWSRF BIL GENERAL SUPPLEMENTAL (GS) FUNDS

Eligibility. Eligible borrowers and eligible activities for BIL GS Funds are the same as the CWSRF Base Program.

<u>Special Conditions</u>. Projects selected as equivalency will comply with the federal requirements described in E. Financial Administration of this IUP and BIL Signage requirements described in Appendix G – Federal Assurances, Certifications and Proposals.

Projects receiving <u>additional subsidization</u> from this fund will also comply with BIL Signage requirements described in Appendix G – Federal Assurances, Certifications and Proposals.

F	FY	Funding Source	Allocation Amount*
20	024	CWSRF BIL GS Grant	\$30,779,000

*This award amount is anticipated to be received in SFY 2025 but has not been received as of the publication of this DRAFT IUP

BIL PFAS/EC FUND

<u>Eligibility</u>. Eligible borrowers and eligible activities are the same as the CWSRF Base Program. For a project or activity to be eligible under this funding source, it must be otherwise eligible under section 603(c) of the CWA and the <u>primary</u> <u>purpose</u> must be to address PFAS and/or EC.

As defined by EPA, EC refer to substances and microorganisms, including manufactured or naturally occurring physical, chemical, biological, radiological, or nuclear materials, which are known or anticipated in the environment, that may pose newly identified or re-emerging risks to human health, aquatic life, or the environment.¹⁸ The main categories of EC include but are not limited to:

- Perfluoroalkyl and polyfluoroalkyl substances (PFAS) and other persistent organic pollutants (POPs)
- Biological contaminants and microorganisms
- Some compounds of pharmaceuticals and personal care products (PPCPs)
- Nanomaterial

<u>Special Conditions</u>: Projects being funded with BIL PFAS/EC are all considered equivalency projects and will comply with the federal requirements described in Equivalency of this IUP and BIL Signage requirements described in Appendix G – Federal Assurances, Certifications and Proposals.

¹⁸ https://www.epa.gov/system/files/documents/2022-03/combined_srf-implementation-memo_final_03.2022.pdf

FFY	Funding Source	Allocation Amount
2023	CWSRF BIL PFAS/EC	\$1,800,000*
2024	CWSRF BIL PFAS/EC	\$2,878,000**

 $^{*}\mbox{This}$ award amount is anticipated to be received in SFY 2025 but has not been received as of the publication of this DRAFT IUP

**SRF intends to apply for CWSRF BIL PFAS funds and/or transfer these funds to DWSRF Program during SFY 2025

The Iowa SRF Program requested, at the time of application in SFY 2024, that a portion of the FFY 2023 CWSRF BIL PFAS/EC allocation, totaling \$1,078,000, be transferred to the DWSRF BIL PFAS/EC fund. These transferred funds are expected to be received and available for DW PFAS/EC projects during SFY 2025.

The Iowa CWSRF Program reserves the right to request transfer of the unobligated portion of the FFY 2024 Cap Grant to the Drinking Water State Revolving Fund (DWSRF) BIL PFAS/EC Fund.

E. Financial Administration

RATES, FEES AND LOAN TERMS & CONDITIONS

(See Appendix D - Interest Rates, Fees, and Loan Terms)

PROJECT READINESS FOR LOAN APPLICATION

SRF applicants are required to comply with Iowa public bidding law in order to receive funding through the CWSRF Program. Applicants must demonstrate compliance through an opinion of legal counsel. A sample "Form of SRF Construction Bidding Opinion" is available on the SRF website.¹⁹ Applicants are encouraged to include this opinion letter when submitting bid documentation to SRF.

SRF Notice of Funding Eligibility (NOFE) Letters will be issued *only after* the following program requirements are complete:

- Construction Permit(s) issued by DNR Project Manager for all project phases to be funded by the SRF loan
- Environmental Clearance issued by SRF ER staff
- Project Bid and Bid Documents (including signed SRF Front-End Documents) submitted to DNR

<u>Construction Loan Applications will not be accepted until the SRF NOFE Letter(s) are issued by the SRF Project</u> <u>Compliance Specialist.</u>

If the SRF NOFE Letter is issued <u>contingent upon</u> the receipt of a construction bidding legal opinion, an SRF Construction Loan Application <u>will not be considered "complete" until the applicant submits an opinion of legal</u> <u>counsel certifying compliance with Iowa public bidding law</u>, therefore *releasing* the contingency on the NOFE.

Prior to Approving a Construction Loan:

A complete SRF Construction application includes the following: NOFE, construction bidding legal opinion, proforma, and proof of rate ordinance adoption. When the complete SRF construction loan application is accepted, the loan will be considered for IFA Board approval. Once the board approves the loan, the 90-day lock will be in effect.

• For revenue-backed loans, submit a pro-forma cash flow analysis prepared by a registered Municipal Advisor identifying all outstanding parity obligations and detailing the revenues, expenses, outstanding debt, and debt coverage ratios for the system. At a minimum, the pro-forma should show financial information based on actuals for the past two years, the current year, and projections for the next two years.

¹⁹ Under "Program Information" on the Documents and Guides page <u>https://www.iowasrf.com/documents-and-guides/</u>

• If user rates must be increased to meet the loan's debt coverage requirements, provide documentation that action has been taken to implement the recommendation of the Municipal Advisor (adopted rate ordinance, public hearing notice, etc.).

AFFORDABILITY CRITERIA

(See Appendix A - Affordability Criteria)

The CWA requires lowa to consider income, unemployment data, population trends, and other data determined to be relevant in establishing affordability criteria used to award certain additional subsidies under the SRF program. In SFY 2023, a SA Tool was developed to include a more comprehensive range of metrics by which communities are evaluated for DAC status. In SFY 2024, the metrics behind the SA Tool were refined to improve desired outcomes and comply with existing federal statute while still including social, economic and demographic information that may indicate a lack of access to affordable clean water and safe drinking water.

The SA Tool and the metrics are discussed in Appendix A - Affordability Criteria, and they define the affordability criteria that will be used to evaluate the DAC status of a borrower for the purpose of SRF loan forgiveness eligibility. The SA Tool is updated with new census data each year and will become effective, with the IUP, on the first day of the state fiscal year. Applicants will use the SA Tool in effect for the state fiscal year of their project application to determine DAC score. *DAC determinations are made at the time of IUP application. Once a DAC score is assigned to a project, it will not change for that project.*

ADDITIONAL SUBSIDIZATION

(See Appendix B - Additional Subsidization)

lowa applies additional subsidization in the form of LF. Appendix B - Additional Subsidization, identifies the available funding and the criteria used to determine projects and borrowers eligible to receive additional subsidization. **Criteria for additional subsidization is established for each Cap Grant**. At the end of each fiscal year, unassigned or reallocated LF may remain available in subsequent years in accordance with its original criteria, or may be combined with the funds made available in accordance with the new Cap Grant criteria.

EQUIVALENCY

An *Equivalency Project* is a treatment works project (as defined in Section 212 of the CWA) that is constructed, in whole or in part, with funds equaling the amount of a federal capitalization grant awarded to a state. The Iowa CWSRF Program must designate a project or group of projects with Ioan amounts totaling the amount of each Cap Grant received, to comply with all federal funding requirements applicable to that Cap Grant.

Projects assigned as equivalency for SRF capitalization grants will have to comply with the following Federal requirements:

- Disadvantaged Business Enterprise²⁰
- Single Audit Act
- Federal Funding Accountability and Transparency Act (FFATA) reporting
- Procurement of Architecture/Engineering (A/E) services in accordance with the federal Brooks Act (Section 602(b)(14))²¹
- EPA signage requirements
- BABA (FFY 2022 and all future capitalization grants)²²
- Federal environmental and socioeconomic crosscutters²³

See Appendix G – Federal Assurance, Certifications and Proposals for program compliance requirements.

²⁰ https://www.epa.gov/grants/disadvantaged-business-enterprise-program-under-epa-assistance-agreements-dbe-program

 ²¹ <u>https://www.epa.gov/sites/default/files/2021-03/documents/best-practice-guide-for-procuring-services-supplies-equipment.pdf</u>
 ²² <u>https://www.epa.gov/cwsrf/build-america-buy-america-baba</u>

²³ <u>https://www.epa.gov/grants/epa-subaward-cross-cutter-requirements</u>

Project Selection for Equivalency. The Iowa SRF Program intends to select projects for equivalency that will impose the least amount of administrative or financial burden on a borrower. Because it is unknown which projects listed on the PPL will execute loan agreements, the SRF will coordinate with borrowers during project planning to identify and assign projects for equivalency. The final equivalency loans selected will be listed in the annual report.

CRITERIA AND METHOD FOR DISTRIBUTION OF FUNDS

The cash draw procedure used is the direct loan method. The Iowa CWSRF Program uses its Equity Fund to originate loans. When enough loans have been made, the CWSRF Program issues bonds and uses the bond proceeds to replenish the Equity Fund. Iowa's bonds are cross-collateralized across both the Clean Water and Drinking Water SRF accounts, in a manner consistent with state and federal laws. State match bonds are issued along with leveraged bond issues for greater cost effectiveness. State match proceeds are fully disbursed prior to drawing Cap Grant funds. The Cap Grant funds will be drawn at a 100% proportionality ratio. Iowa expects to fully disburse the loan portion of the FFY 2024 CWSRF Base Capitalization Grant, FFY 2024 BIL General Supplemental Fund, FFY 2022 BIL PFAS/EC, and a portion of the FFY 2023 BIL PFAS/EC during the program year.

Allocation of Funds Among Projects. All projects listed in the CWSRF PPL (see Attachment 1) may be funded from the CWSRF subject to available funds. All projects scheduled for funding with Iowa's CWSRF will be reviewed for consistency with appropriate plans developed under section 205(j), 208, 303(d), and 603(c) of the CWA, as amended. Evidence of this review and finding of consistency will be documented in each CWSRF project file.

The following approach was used to develop Iowa's proposed distribution of CWSRF funds:

- 1. Analysis of the priority of communities applying and financial assistance needed;
- 2. Identification of the sources and spending limits of available funds;
- 3. Allocation of funds among projects;
- 4. Development of a payment schedule which will provide for making timely binding commitments to the projects selected for CWSRF assistance; and
- 5. Development of a disbursement schedule to reimburse the project costs as incurred.

Allocation of funds to eligible projects was based on a four-step process:

- 1. The amount of financial assistance needed for each application was estimated.
- 2. The sources and allowable uses of all CWSRF funds were identified.
- 3. The CWSRF funds were allocated among the projects, consistent with the amount available and the financial assistance needed.
- 4. A designated amount was reserved for each NPS Assistance Program based on past funding and expected future needs.

All projects listed in the CWSRF PPL may be funded from the CWSRF subject to available funds and eligibility. Information pertinent to each CWSRF project is contained in the attached PPL (Attachment 1).

Priority of Communities and Financial Assistance Needed. The state's priority rating system used to establish priorities for loan assistance is described in Appendix C - Project Ranking Criteria.

Capitalization (Cap) Grant Requirements. Cap Grants include requirements for minimum and maximum percentages of the funds to be allocated for additional subsidization and/or green project reserve (GPR). Iowa will identify projects meeting eligibility criteria during SFY 2025 and will report assignments of these funds in the annual report.

FUNDING SOURCES AND USES

(See Appendix E - Estimated Sources and Uses)

During SFY 2025, the Iowa SRF Program will apply for and/or receive the following Cap Grants and amounts:

FFY	Funding Source	Allocation Amount
2023	CWSRF BIL PFAS/EC	\$1,078,000*
2024	CWSRF BIL PFAS/EC	\$2,878,000
2024	CWSRF Base Cap Grant	\$11,048,000
2024	CWSRF BIL General Supplemental Grant	\$30,779,000

*The full allocation of the funding source was \$2,878,000 but the Iowa SRF Program requested a total of \$1,078,000 to be transferred to the DWSRF BIL PFAS/EC fund upon application of those funds.

Appendix E - Estimated Sources and Uses illustrates potential sources and uses of funds in the CWSRF for SFY 2025. As shown, all pending loan requests and program administration needs can be funded. To account for the fact that projects draw their funding at different intervals, Iowa SRF frequently analyzes program cash flows to ensure adequate funding is available. Appendix E - Estimated Sources and Uses will be updated, as appropriate, to provide an ongoing view of the financial plan for meeting loan requests.

Other uses for CWSRF program funds in SFY 2025 include \$30 million (\$10M General NPS, \$10M General NPS Special Purpose Funding at 0% interest, and \$10M Linked-Deposit Programs) reserved for the NPS Assistance Programs.

Current and Projected Financial Capacity of the CWSRF. The leveraging capacity of the CWSRF is robust due to the maturity of the fund and the current loan portfolio. SRF staff has analyzed the future financial capacity of the CWSRF in light of the discussion over water quality standards and other future wastewater needs. Assuming that Iowa SRF continues receiving Cap Grants and providing at least 20% of the Cap Grant as LF, *it is projected that the CWSRF could loan an average of approximately \$200 million per year over the next 10 years, or a total of \$2.0 billion*. These figures would increase with an increase in interest rates.

STATE MATCH

(See Appendix F - State Match) The Iowa SRF Program issues bonds for state match.

BONDS

Iowa's SRF program issues bonds as needed. These bond issues typically include the anticipated state match for the next federal Cap Grants.

SWIFIA

The Iowa SRF program was invited to apply for a loan through EPA's Water Infrastructure Finance and Innovation Act (WIFIA) program. The SRF Program is in the process of working through the underwriting process; the timeline for closing the loan is yet to be determined.

TRANSFERS BETWEEN FUNDS

The Iowa CWSRF reserves the right to transfer 33% of the amount of the Drinking Water capitalization grants from the Water Pollution Control Revolving Fund to the Public Water Supply Loan Fund in the future. The transferred funds will not be federal funds and will come from either bond proceeds, investment earnings, or recycled funds. This would help the DWSRF Program to meet loan demands in the future and should not impact the ability for the CWSRF to fund demand for projects.

PLAN FOR EFFICIENT AND TIMELY USE OF CWSRF FUNDS

The Iowa CWSRF has a robust and sustained demand for Ioans and it uses Federal Cap Grant funds as expeditiously as possible. After SRF bonds are issued, state match funds are used first, prior to drawing Cap Grant funds. The Cap Grant funds will be drawn at a 100% proportionality ratio. Loan disbursements requests are processed on a weekly basis. In SFY 2024, the program has disbursed an average of approximately \$22.9 million per month (10 months, through April 2024). With a return of \$5.25 for every dollar of federal investment, Iowa's CWSRF is an efficient and effective delivery mechanism for water infrastructure funding.

OTHER PROGRAM USES

PLAN FOR USE OF ADMINISTRATIVE ACCOUNTS

CWSRF administration expenses include the work of wastewater engineering section project managers, SRF ER Specialists, SRF Project Compliance Specialist, program coordinators, program admin, program managers, financial officers and loan coordinators. It also covers expenses for financial and legal advisors. These program expenses will first be paid out of Program Income and then Non-Program Income once Program Income has been fully expended.

There are three distinct funding sources for CWSRF administrative expenses: Cap Grant administrative set-aside, loan initiation fees, and loan servicing fees.

<u>CWSRF Cap Grant Administrative Set-Aside</u>. A total of 4% of the cumulative amount of Federal Cap Grants received may be used for program administration. Iowa will use all 4% of Admin.

<u>Program Income</u>. A 0.50% **Ioan initiation fee** is charged on new CWSRF construction loans which is included in the Ioan principal. Program Income can be used to administer the program. Program Income is earned throughout the fiscal year by funds received from Ioan initiation fees as described in Appendix D – Interest Rates, Fees, and Ioan Terms.

Loan initiation fees will not be assessed on loans to DAC receiving SRF LF.

Non-Program Income. An **annual servicing fee** of 0.25% is charged on the outstanding principal of CWSRF construction loans. Non-Program Income can be used to administer the program or for other water quality purposes. Income is earned throughout the fiscal year by funds received from loan servicing fees as described in Appendix D – Interest Rates, Fees, and Loan Terms.

PLAN FOR USE OF ADMINISTRATIVE ACCOUNTS

Iowa intends to use this set-aside including loan administrative fees to pay the costs of administering the CWSRF Base, BIL GS, and PFAS/EC Funds including:

- Portfolio management, debt issuance, and financial, management, and legal consulting fees
- Loan underwriting
- Project review and prioritization
- Project management
- Technical assistance to borrowers
- AIS/BABA site inspections
- Database development and implementation
- Contract services for a continuous improvement facilitator
- Program marketing and coordination
- ER services*

*In order to keep **ER services** available for all applicants, the SRF Program may establish funding limitations per project for archaeological and/or architectural contracted services necessary to complete a project's ER. If funding limitations are implemented, the applicant will be responsible for all related costs in excess of the funding limit.

The CWSRF Program intends to use a portion of Non-Program Income funds during SFY 2025 to support DNR staffing to the Field Services Bureau for wastewater compliance activities including inspections, investigations and technical assistance and to support DNR staffing in the Water Quality Bureau for construction permitting, NPDES permitting, AIS/BABA Site Inspections, and other programmatic staffing needs.

WATER QUALITY MANAGEMENT PLANNING

A reserve for water quality management planning as required by Title VI of the CWA (Section 604(b)) will be set aside from Iowa's Title VI allotments and granted to the state for this purpose separately from the CWSRF. This reserve does not appear in this IUP as it has been already deducted from Iowa's allotment and considered in projecting Iowa's available Cap Grant.

SENIOR ENVIRONMENTAL EMPLOYEE (SEE) SALARY FUNDS DEDUCTED FROM CAPITALIZATION GRANT

The CWSRF Program will not withhold any funding from FFY 2024 CWSRF Base Cap Grant application for the SEE Program. These positions are filled by EPA Region 7 and assigned to the DNR's Wastewater Engineering section to provide technical and administrative assistance to the CWSRF projects and program. The SEE enrollees help provide staffing at DNR to maintain the CWSRF program and keep up with the increasing CWSRF project technical and administrative workload. Authorized under the Environmental Programs Assistance Act of 1984 (PL 98-313), the SEE program is intended "to utilize the talents of older Americans in programs authorized by other provisions of law administered by the Administrator in providing technical assistance to Federal, State, and local environmental agencies for projects of pollution prevention, abatement, and control."

F. Technical Assistance

States have the flexibility to use up to 2% of their annual CWSRF Cap Grant for the purpose of providing technical assistance to rural, small, and tribal publicly owned treatment works. The eligibility for this funding is very broad. Iowa does not intend to duplicate the technical assistance efforts being provided by EPA and other organizations receiving EPA Technical Assistance grants; so additional planning and coordination is needed before activities are identified for this funding. The Iowa CWSRF Program reserves the right to use 2% of the FFY 2024 Cap Grant TA. Activities completed with these funds will be described in the annual report.

Appendix A - Affordability Criteria

The affordability criteria established in this IUP after public review and comment will be the criteria used to determine DAC status.²⁴

For SFY 2025, applicants with a SA Tool score of at least 11 points meet the affordability criteria of the CWSRF Program and are identified as a "Disadvantaged Community" for the Program purposes.

REVISED AFFORDABILITY CRITERIA USED TO DETERMINE DAC STATUS

The CWSRF Program historically focused on income, unemployment data, population trends, and other data to identify borrowers that would experience a significant hardship raising the revenue necessary to finance a wastewater project. In SFY 2023, the Iowa SRF Program began using a **SA Tool** with a broad range of metrics to evaluate a community or service area's underlying socioeconomic and demographic conditions in an effort to develop a more comprehensive definition of what it means to be a DAC. The SA Tool provides a comprehensive analysis of factors influencing whether a community is disadvantaged and can determine the affordability of wastewater infrastructure projects.

The Iowa CWSRF Program will use the results of the SA Tool, or "Socioeconomic Assessment (SA) Score," to determine the disadvantaged status of a borrower and/or *eligibility to receive SRF LF* (also referred to as additional subsidization) or other incentives offered by the CWSRF Program specifically for DAC.

The amount of additional subsidization available to a DAC will be established annually in the IUP.

SA TOOL

In SFY 2023, the metrics (affordability criteria) used in the original SA Tool were established using EPA guidance and revised with public input. The SA Tool metrics were revised in SFY 2024 and the census data is updated annually. The SA Tool is part of the annual IUP public review and comment process. The SFY 2025 SA Tool will go into effect upon approval of this IUP by the EPC.

There are two versions of the SA Tool:

- Service Area-Based Metrics results are for an entire community or primary county
 - <u>Applicable to</u>: Municipalities which serve populations within incorporated boundaries
- Census Tract-Based Metrics results are for Census tracts or primary county
 - <u>Applicable to</u>: Homeowner Associations (HOA), Sanitary Districts, Rural Water Associations and SRF borrowers for BIL Lead Service Line projects. This tool will be used when the primary purpose of a consolidation/regionalization project is to expand a system's service area.

Both versions of the SA Tool are available to the public throughout the SRF website²⁵ at <u>www.iowasrf.com</u>.

The SA Tool assesses 10 data points from publicly available sources produced by the Census Bureau of the U.S. Department of Commerce and Iowa Workforce Development. The SA Tool is *updated annually* with the release of new data from these sources. In SFY 2025, the SA Tool will use 2018-2022 data from the American Community Survey and up-to-date employment data from Iowa Workforce Development (through March 2024). Figure 1 below provides a list of the metrics used in the SA Tool.

To use the SA Tool, a borrower will select each community that makes up the utility's service area, along with the corresponding percent of population served. For each of the metrics evaluated, applicants will be given a score indicating the relative disadvantage to the other communities in the state (see Figure 1 and Figure 2)²⁶. A weighted

²⁴ IAC 265 Chapter 26.7 - Disadvantaged Community Status

²⁵ Documents and Guides page <u>https://www.iowasrf.com/documents-and-guides/</u>

²⁶ The only exception is Population Trend. For the service area-based SA-Tool, no points are given for positive or 0% growth, 1 point for negative growth up to -7.5%, 2 points for more than -7.5% population growth.

average for each metrics will be calculated and assigned points. Scores for each metric are totaled to produce an overall assessment of the applicant's underlying social, economic, and demographic profile.

Example: An applicant with a poverty rate falling in the 73rd percentile (a high rate) would be one of the bottom 1/3 of communities and receive 2 points for that metric.

Points	0	1	2
1 Median Household Income	Top 1/3 (Highest MHI)	Middle 1/3	Bottom 1/3 (Lowest MHI)
2 Percent Below Poverty	Bottom 1/3 (Lowest %)	Middle 1/3	Top 1/3 (Highest %)
3 Percent Receiving Public Assistance or Supplemental Nutrition Assistance Program (SNAP)	Bottom 1/3 (Lowest %)	Middle 1/3	Top 1/3 (Highest %)
4 Percent Receiving Supplemental Security Income (SSI)	Bottom 1/3 (Lowest %)	Middle 1/3	Top 1/3 (Highest %)
5 Unemployment Rate (County 12-mo avg.)	Bottom 1/3 (Lowest %)	Middle 1/3	Top 1/3 (Highest %)
6 Percent Not in Labor Force	Bottom 1/3 (Lowest %)	Middle 1/3	Top 1/3 (Highest %)
7 Population Trend Between 2010 and 2020 Census*	Non-negative population growth	Declining growth up to -7.5%	Declining growth of more than 7.5%
8 Percent with Highschool Diploma or Less	Bottom 1/3 (Lowest %)	Middle 1/3	Top 1/3 (Highest %)
9 Percent of Vacant Homes (excluding 2 nd /Vacation dwellings)	Bottom 1/3 (Lowest %)	Middle 1/3	Top 1/3 (Highest %)
10 Percent of Cost Burdened Housing (>= 30% of Income spent on owner- and renter-occupied housing)	Bottom 1/3 (Lowest %)	Middle 1/3	Top 1/3 (Highest %)
Relative Disadvantage:	Low	Moderate	High

Figure 1

Percentile Rank	Relative Disadvantage	Points	
Top 1/3	Low	0	
Middle 1/3	Moderate	1	
Bottom 1/3	High	2	
Figure 2			

NOTE: In prior years, population growth for both the service area-based and Census tract-based SA Tool was measured at the County level. This year, the service area-based SA Tool will use Census <u>Place</u> data to measure population growth. Projects that use the tract-based version of the SA tool will continue to use County level data for population growth.

USING THE SA SCORE TO DETERMINE DAC STATUS

The following information applies to CWSRF Base and BIL Capitalization Grant Funds (General Supplemental, PFAS/EC and LSL):

- DAC status for the purposes of the CWSRF Program will be determined by completing the SA worksheet to produce a SA score.
- With 10 total metrics, equally weighted, the maximum number of points will be 20. Communities or service areas with a cumulative score of 11 and up (e.g., falling in the top 1/2 of the total possible cumulative score) indicates that the community or service area is socially, economically, and/or demographically disadvantaged relative to the other communities in the state. Conversely, applicants who score in the bottom 1/2 of total cumulative points (e.g., 10 total points or less), will not be considered disadvantaged for SRF Program purposes.
- All projects added to the PPL during SFY 2025 will receive a DAC score based on the SFY 2025 SA Tool and <u>this</u> score will not change with future SFY SA Tool updates. *All projects listed on the approved PPL prior to SFY 2025* will continue to use the DAC score assigned in accordance with the SFY 2024 SA Tool.

Applicants with a total SA score of at least 11 points meet the CWSRF Program's definition of DAC

	Point Range	Disadvantaged Community
Low	0-10	No
Moderate	11-15	Yes
High	16-20	Yes

NOTE: Because DAC scores are determined at the time of IUP application, <u>it is possible for a borrower with multiple</u> <u>projects listed on the approved PPL to have different DAC scores for each project</u>, if the project IUP applications were submitted to SRF in different state fiscal years.

Appendix B - Additional Subsidization

The CWSRF Program will comply with the additional subsidization requirements of each Cap Grant and will identify recipients of available funds during the fiscal year. Criteria for additional subsidization eligibility is established with each Cap Grant (see below).

lowa applies additional subsidization in the form of principal LF. LF is applied as principal forgiveness on the later of (1) the date of the final loan disbursement; or (2) the date of the loan's reissuance (if determined as necessary by the borrower's bond counsel).

PREVIOUS LOAN FORGIVENESS OPPORTUNITIES

At the conclusion of SFY 2024, final LF funds from these Cap Grants were reallocated and/or awarded. No additional LF funds are available to award from these Cap Grants in SFY 2025:

Federal Fiscal Year	LF Funding Source	LF Required	LF Obligated	LF Available to Award
2021	CWSRF Base Cap Grant	\$2,150,500	\$2,955,739	\$0
2022	CWSRF Base Cap Grant	\$3,132,000	\$3,734,434	\$0
2022 (BIL Year 1)	CWSRF BIL GS Fund	\$11,803,120	\$11,803,120	\$0
2022 (BIL Year 1)	CWSRF PFAS/EC	\$1,265,000	\$1,265,000	\$0
2023	CWSRF Base Cap Grant	\$2,030,400	\$2,030,400*	\$0
2023 (BIL Year 2)	CWSRF BIL GS Fund	\$13,822,900	\$13,822,900*	\$0
2023 (BIL Year 2)	CWSRF PFAS/EC	\$1,800,000	\$1,800,000	\$0**

As of the publication of this DRAFT IUP:

*LF awards will be made to projects with qualifying DAC scores between 14-20 with executed loans between January 1, 2023 and June 30, 2024. Final obligation amounts are pending loans executed in May and June, 2024 and pending acceptance of LF terms and conditions. **A total of \$2,878,000 was allotted to Iowa for this fund. Upon application of 2023 BIL PFAS/EC funds, a total of \$1,078,000 was transferred from the CWSRF PFAS/EC fund to DWSRF PFAS/EC fund to be used for Drinking Water PFAS/EC projects.

At the conclusion of each fiscal year, unused portions of LF awards may be reallocated to the next eligible borrower or may be combined with other available Cap Grant LF funds and awarded in accordance with the LF criteria in effect for the current funding year.

SFY 2025 LF CRITERIA

The following criteria will apply to all LF funding available to award during SFY 2025:

GENERAL RESTRICTIONS AND/OR LIMITATIONS

- LF eligibility will be evaluated based on the current SA Tool in effect at the time the project is added to the PPL.
- LF awards is applied only to the total eligible *construction costs* of the project.
- Borrowers being offered additional subsidization will be asked to accept the award by signing an offer letter of LF terms and conditions.
- Time limits may be established for signing loan commitments in order to apply LF awards.
- Maximum time limits may also be established for commencing construction of an eligible project. If construction
 has not been initiated or a loan commitment has not been signed by the date indicated in the LF terms and
 conditions award letter, the LF offer may be withdrawn or reassigned.
- Beginning in SFY 2024, borrowers with a project that is eligible for LF and have previously <u>received</u> a Sponsored Project <u>award</u> for the same qualifying project will not be able to receive both subsidizations, but may choose one or the other.
- Taxable portions of SRF projects are not eligible for LF.
- Applicants who received a DAC determination from DNR prior to September 20, 2022 and are eligible for extended term financing (up to 30 years) at the 20-year interest rate, are not eligible for LF.

- Borrowers receiving EPA congressionally directed spending will not be eligible to receive subsequent LF from the lowa SRF program for the same project.
- Borrowers receiving additional subsidization awards from a previous Cap Grant will not be eligible to receive subsequent LF from the Iowa SRF program for the same project.
- LF awards may consist of more than one funding source.

FFY 2024 CWSRF BASE CAPITALIZATION GRANT AND BIL GENERAL SUPPLEMENTAL FUND

FFY 2024 (BIL Year 3)	Award Amount	LF Required	LF Obligated	LF Available to Award
CWSRF Base Cap Grant	\$11,048,000*	\$2,209,600	\$0	\$2,209,600
CWSRF BIL GS	\$30,779,000*	\$15,081,710	\$5,365,030**	\$9,716,680

*This award amount is anticipated to be applied for and received during SFY 2025 but has not yet been received as of the publication of this DRAFT IUP.

**(Estimate) See Method of Award below. Round 1-LF awards will first be made to the remaining projects with qualifying DAC scores between 11-20 with executed loans between January 1, 2023 and June 30, 2024. Final obligation amounts are pending loans executed in May and June, 2024 and pending acceptance of LF terms and conditions. Any remaining funds will be awarded in accordance with Round 2 described below.

MAXIMUM AWARD AMOUNTS

LF awards will be issued as a not to exceed maximum award amount. Maximum amounts are based on a borrower's DAC score, in accordance with the SA Tool in effect at the time of IUP application (all borrowers listed on the approved PPL prior to SFY 2025 were assigned a DAC score in accordance with the SFY 2024 SA Tool).

Maximum award amounts based on DAC scores are identified below in Figure 3 LF Award Scale:

DAC Score	Maximum LF Award Amount
20	\$ 1,400,000
19	\$ 1,300,000
18	\$ 1,200,000
17	\$ 1,100,000
16	\$ 1,000,000
15	\$ 900,000
14	\$ 800,000
13	\$ 700,000
12	\$ 600,000
11	\$ 500,000

Figure 3 LF Award Scale

ELIGIBILITY CRITERIA

Projects currently listed on the PPL that are *most likely to* execute an SRF loan in SFY 2025 will be identified as the group of projects eligible for LF consideration and this group will be ranked according to the following criteria:

- 1. First, all projects (DAC scores 11-20) will be ranked **by DAC score** (highest to lowest).
- 2. Next, projects will be ranked **by project priority points** (highest to lowest).
- 3. Then, projects that will return a system to compliance upon completion will receive priority of funding among this group.
- 4. If necessary, the date of loan execution will be used as a tiebreaker to determine final priority ranking.

METHOD OF AWARD

Awards will be assigned based on highest to lowest ranking order, in accordance with the SFY 2025 LF criteria described above. It is the intent of this program to assign LF awards during the first quarter of the state fiscal year.

Loan forgiveness for CWSRF Base and BIL GS funds will be awarded in two rounds:

Round 1: All available LF funds will first be used to award LF to the remaining eligible projects that executed loans between January 1, 2023 -June 30,2024, in accordance with the SFY 2025 LF criteria described above.

Round 2: The balance of FFY 2024 LF funds available will be assigned to the projects identified using the criteria listed above, until all funding is obligated.

Once all available LF funding is obligated, the remaining projects in the selected group that are most likely to execute an SRF loan in SFY 2025, will may receive a LF award contingent upon availability of unused, reallocated, and/or reallocated funds. Contingent LF awards will not be offered for future funding opportunities.

The CWSRF Program reserves the right to modify the DAC level maximum LF award amounts and/or to withdraw the limitation to construction costs.

FFY 2024 BIL PFAS/EC FUND

FFY 2024 (BIL Year 3)	LF Required	LF Obligated	LF Available to Award
CWSRF PFAS/EC	\$2,878,000*	\$0	\$2,878,000

*This award amount is anticipated to be applied for and received during SFY 2025 but has not been received as of the publication of this DRAFT IUP.

MAXIMUM AWARD AMOUNTS

The CWSRF Program reserves the right to withdraw or modify the individual project cap and/or to withdraw the limitation to construction costs.

ELIGIBILITY CRITERIA

LF of up to 100% may be issued to any applicant addressing PFAS or an EC meeting the criteria described in SFY 2025 Program Activities to be Supported.

METHOD OF AWARD

LF will be awarded on a first ready, first-funded basis while funds are available.

Appendix C - Project Ranking Criteria

Projects are added to the PPL to be funded based on the rules for the CWSRF Program in 567 IAC Chapter 91. Projects will be funded as they become ready to proceed to construction.

The criteria for scoring and ranking CWSRF projects use an integrated approach which allows comparison of Section 212 POTW projects as well as NPS pollution control projects to gain the highest water quality benefits for the funding available.

Iowa is currently able to fund all projects that are eligible, but the priority system will be available to use in the case the demand for CWSRF loans exceeds supply of funds. In the event that available funds are limited, funding shall be offered to the projects with highest rank on the PPL, subject to the project's readiness to proceed, and shall proceed from the highest project downward, subject to availability of funds.

PPL RANKING CRITERIA

P&D projects are not ranked. Construction projects are ranked based on the DNR's scoring system, described in 567 IAC Chapter 91. Priority ranking for the projects is based on the total points awarded for all the categories; the greater the total number of points, the higher the ranking. The ranking will be done at the time the IUP is prepared and will not be updated during the year.

Subsequent segments of projects funded by CWSRF loan programs of previous years will be ranked at the top; projects ranked in the current year application group will follow.

According to 567 IA Chapter 91, loan assistance for General NPS projects is based on a first come, first-funded concept until 90 percent of the General NPS program budget is allocated. Once 90 percent of the budget is allocated, the ranking will be done at the time the project application is received. Priority ranking for General NPS projects will be based on the total points awarded for all categories; the greater the total number of points, the higher the ranking. The tiebreaker category will be used when necessary.

PPL SCORING CRITERIA

Eligible CWSRF projects (treatment works and NPS projects) will be scored in accordance with the scoring system described in 567 IAC Chapter 91.

The CWSRF project scoring system assigns points to projects in each of the following scoring criteria:

- A. Use and classification of receiving waters
- B. Water quality of the receiving waters
- C. Protection of groundwater resources
- D. Project type
- E. Project Purpose

All projects will be listed in descending order on the published PPL according to the number of total priority points assigned to each project. The tie breaker category (described in 567 IAC Chapter 91) will be used when necessary.

SPECIAL PURPOSE FUNDS SCORING CRITERIA

When special financing or incentive offerings, referred to as "Special Purpose Funds," are available through the SRF program, General NPS projects listed on the PPL may be evaluated using additional scoring criteria. The SRF Program may offer funding incentives to reward project applications that demonstrate high water quality benefits, sound design and/or project readiness.

This additional General NPS scoring criteria assigns applications a score up to a total of 20 points based on the following evaluation factors:

- A. Water quality impact
- B. Viability of design, strong technical merit

- C. Project readiness
- D. Cost effectiveness
- E. Demonstrated understanding of staff training and equipment maintenance needs
- F. Stakeholder communication plan and stakeholder support
- G. Intended evaluation/assessment of water quality outcomes
- H. Public impact and demonstration value of the practice

The total score needed to qualify for Special Purpose Funds may vary between offerings and will be determined as part of the funding criteria.

Evaluation Factor (Points out of 20)	Description	Scoring Considerations
Water quality impact (4)	Extent to which the constructed practice will reduce or prevent pollution to a water body. e.g. reduces/prevents delivery of sediment, nutrients, heat or another identified pollutant. Constructed practice will directly address a water quality issue identified within the community.	Water quality issue identified and addressed directly with practice; Treatment volume; Drainage Area (DA); land use; greater than 1 water quality benefit per practice e.g. wetland reduces nutrient AND sediment. For stream stabilizations, design goes beyond stream armoring; e.g. use of vegetated buffers and/or instream structures to compliment bank protection. Calculated load reductions.
Viability of design, strong technical merit (4)	Practices are designed with strong technical merit and are based on previously used and approved manuals and/or design standards. If a current design standard does not exist for Iowa, the application can still score well for viability of design if the applicant has consulted with a TA and incorporated relevant design components from other standards.	Design standard cited or relevant methods/best practices cited (e.g. Iowa River Restoration Toolbox). Likelihood practice will fit in project area based on 5 lines of evidence: design concept, footprint/DA ratio, preliminary checklist calculations, discussions with TA and site visit.
Project readiness (4)	Demonstrated ability to implement the project/practices in an efficient manner; readiness to proceed quickly upon project approval. Readiness evaluated based on stage of design, realistic timeline, demonstrated legal control and understanding of permitting needs.	Stage of design (e.g. concept/30/60/90), design checklist started or complete, realistic timeline, demonstrated legal control, and permitting needs understood and in progress if needed.
Cost effectiveness (\$ per water quality impact) (3)	Project maximizes the volume of water treated or pollutant load reduced by the practice relative to the total cost of the project.	Co-funders either in-kind or monetary, >1 practice within project footprint, extent of impervious surfaces.
Demonstrated understanding of staff training and equipment maintenance needs (2)	Discuss previous staff experience with maintenance of proposed practice or similar practices, or plans to address staff training needs. Discuss maintenance equipment needs.	Staff experience maintaining proposed practice or a similar practice, training needs.

Evaluation Factor (Points out of 20)	Description	Scoring Considerations
Stakeholder communication plan and stakeholder support (1)	Neighbors and community members that will be directly impacted by the project are supportive of the project. Plan to engage with stakeholders prior to construction of the project.	Letters of support from partners who are directly impacted by the project e.g. landowner, monetary or in-kind support. Existing watershed plan if applicable.
Intended evaluation/assessment of water quality outcomes (1)	Application describes evaluation criteria or measures of success for the practice. e.g. clearer water, less sediment exported, lower temperatures etc. Post-construction water quality assessments should go beyond regular maintenance requirements. e.g. measuring or monitoring water quality via partnering with a monitoring program, citizen science, or school	Practice evaluation criteria or measures of success clearly stated. Discussion of plan to monitor and measure success post-construction.
Public impact and demonstration value of the practice (1)	Outreach and education activities planned to inform the general public about the water quality benefits of the practice, and/or activities planned to encourage surrounding communities to adopt similar practices	Planned signage, media coverage, community programs or field days relevant to constructed practice

Appendix D - Interest Rates, Fees, and Loan Terms

TYPES AND TERMS OF FINANCING

SRF P&D LOANS

Eligible entities may use SRF P&D Loans to reimburse costs incurred in the P&D phase of SRF-eligible proposed wastewater, stormwater, or drinking water project. Eligible costs include, but are not limited to, engineering fees, archaeological surveys, environmental studies, fees related to project plan preparation and submission, and other costs related to project plan preparation.

P&D Loans have no interest or payments due for up to three years while the project is designed, and there are no minimum or maximum loan

About BVAL

BVAL use real-time trades and contributed sources to signal movement in the municipal market as it is happening. Iowa SRF has chosen BVAL's AAA Municipal Curves as the benchmark indices because they are widely used, objective, transparent, and publicly available through the <u>Municipal Securities</u> <u>Rulemaking Board</u> to anyone who wishes to track the market independently.

limits. These loans are not subject to initiation or servicing fees; however, borrowers must engage their Bond Counsel to authorize and issue the debt. P&D Loans will be rolled into an SRF Construction Loan or may be repaid when other permanent financing is secured.

SRF CONSTRUCTION LOANS

SRF Construction Loans offer low-cost financing for a variety of wastewater and drinking water infrastructure projects. These loans carry below-market interest rates, low fees, and favorable terms including up to 30 year repayment terms. SRF Construction Loans require a first-lien pledge of (1) a utility system's net revenues (equal to 1.10x aggregate annual debt service for all parity obligations); (2) ad valorem taxes levied against all taxable property (general obligation); or (3) some combination thereof. The SRF program reserves the right, on a case-by case basis, to require borrowers establish and maintain debt service reserve fund (DSRF) equal to the lesser of (1) 10% of the par amount of the loan; (2) 100% of the Maximum Annual Debt Service; or (3) 125% of the Average Annual Debt Service. A DSRF may be funded with SRF funds.

Standard Term SRF Construction Loans are available for up to 20 years. Qualifying projects may request extended term financing for up to 30 years (not to exceed the average useful life of the project).

SRF Construction Loans also offer eligible entities low-cost financing for various NPS projects. These loans are offered for the duration of the NPS practice's useful life as determined by existing design standards (e.g. 10 or 20 years depending on the NPS practice). They come with below-market interest rates, low fees, and favorable terms.

INTEREST RATES

CWSRF Programs are responsible for providing communities a low-cost, perpetual funding source for constructing infrastructure and implementing practices that deliver safe drinking water to citizens and treats water pollution to support a healthy environment.

To carry out this mandate, Iowa's SRF Loan Programs utilizes Base Interest Rates for Tax-Exempt and Taxable loans that are re-calculated and published on the first business day each January, April, July, and October (the "Effective Date").

Current SRF loan interest rates are published on the SRF website, <u>https://iowasrf.com/loan-interest-rates/</u>.

STANDARD TERM LOANS (UP TO 20 YEARS)

The Base Interest Rate for tax-exempt loans is calculated by taking 75 percent of the average daily Bloomberg BVAL General Obligation Municipal AAA 20-year yield ("BVAL") for the calendar month immediately preceding the Effective Date. For example, the Base Interest Rate effective July 1 will be calculated using the average 20-year BVAL yield for the month of June.

Similarly, the Base Interest Rate for the taxable portions of SRF projects is calculated by taking 75 percent of the average Bloomberg BVAL Taxable General Obligation Municipal AAA 20-year yield for the calendar month immediately preceding the Effective Date.

EXTENDED TERM LOANS (21-30 YEARS)

Extended term loans of up to 30 years are available for qualifying projects. The interest rate for these projects will be:

Loan Term*	Interest Rate
21-30 years	Base Interest Rate + 1.00%

*Not to exceed the qualifying average useful life of the project

SPECIAL PURPOSE FUND LOANS

<u>General NPS projects</u>: The interest rate for qualifying General NPS projects will be 0% up to the first \$500,000 of NPS project costs. Projects must qualify in accordance with the scoring criteria described in Appendix C – Project Ranking Criteria for "Special Purpose Funds." Loan servicing fees will still apply (see Fees section below).

INTEREST RATE LOCK

Applicants should coordinate with their Bond Counsel, Municipal Advisor, and other members of their financing team to complete the loan issuance process (e.g., submit a complete SRF Construction Loan Application: NOFE letter, legal opinion on bidding procedures, hold public hearing and authorize debt, complete proforma financial analysis, pass rate ordinance if required, etc.). Once an acceptable construction application is received, the loan is presented for IFA Board approval. After approval, applicants will receive notification from IFA that includes a 90-day interest rate lock. If the Program's loan interest rates decrease before the loan agreement is signed, the applicant will automatically receive the lower rate at loan closing provided it is within the 90-day rate lock period. If the 90-day rate lock period expires, the loan will be executed using the current interest rates which are set quarterly.²⁷

FEES

LOAN INITIATION FEES

New SRF Construction Loans are assessed a loan initiation fee of 0.50% of the full loan commitment amount, not to exceed \$100,000, paid upon closing. Since Iowa's loan initiation fees are capitalized, the fee income is considered program income and may only be used for the purposes of administering the SRF Program or for making new loans. The uses of Program Income are discussed in Other Program Uses in this IUP.

Initiation fees will not be assessed on borrowers that meet the Program's affordability criteria as a DAC and have received a LF award.

LOAN SERVICING FEES

An annual loan servicing fee equal to 0.25% of the outstanding loan balance is charged on SRF Construction Loans. Payment of the loan servicing fee is made semiannually along with scheduled interest payments. Loan servicing fees are calculated based on the outstanding principal balance. Non-Program Income can be used to administer the program or for other water quality purposes. The uses of Non-Program Income are discussed in Other Program Uses in this IUP.

²⁷ <u>https://www.iowasrf.com/loan-interest-rates/</u>

Appendix E - Estimated Sources and Uses

Estimated Sources and Uses of Funds

CWSRF - SFY 2025		
Rounded to the nearest \$1,000 as of April 15, 2024		
SOURCES OF FUNDS		
FFY 2022 Federal Capitalization Grant(s):		
BIL Emerging Contaminants (Undrawn Amount)	\$1,265,000	
Total 2022 Grants		\$1,265,000
FFY 2023 Federal Capitalization Grant(s):		
BIL Emerging Contaminants	\$1,800,000	
Total 2023 Grants		\$1,800,000
FFY 2024 Federal Capitalization Grant(s):		
Base Program	\$11,048,000	
BIL Supplemental	\$30,779,000	
BIL Emerging Contaminants	\$2,878,000	
Total 2024 Grants		\$44,705,000
Estimated Loan Repayments (P&I)		\$120,000,000
Estimated Fee Income		\$6,568,000
Funds Available in Equity and Program Accounts		\$225,523,000
Estimated Investment Earnings on Funds		\$3,507,000
Estimated Bond Proceeds:		
Leveraged/Reimbursement		\$242,342,000
State Match		\$9,000,000
TOTAL SOURCES		\$654,710,000
ANTICIPATED USES OF FUNDS		
Administration		\$5,376,000
Project Funding:		
Disbursements to Existing Loan Commitments28		\$267,308,000
Disbursements to Future Loan Commitments:		
Planning & Design Requests from IUP ²⁹		\$8,862,000
Additional CWSRF Project Requests ³⁰		\$78,030,000
Debt Service:		
Principal Payments on Outstanding Revenue Bonds		\$57,475,000
Interest Payments on Outstanding Revenue Bonds		\$66,849,000
Retained Equity ³¹		\$170,810,000
TOTAL USES		\$654,710,000
NET SOURCES (USES)		\$0

²⁸ Assumes 75% disbursement rate.

²⁹ Assumes 50% disbursement rate.

³⁰ Additional projects from IUP (up to the budgeted disbursement total for SFY 2025), plus another 25% of budgeted new commitments.

³¹ Includes accumulated undrawn cap grants, investment interest, and loan repayments available for future project funding and/or debt service.

Appendix F - State Match

Clean Water SRF

Federal Fiscal Year 2022									
Sources of State Match									
Surplus State Match from Prior Year(s)			\$5,896,400						
State Match Bonds Issued in May 2022			\$3,000,000						
Total CW State Match Available			\$8,896,400						
Application of State Match									
	<u>Cap Grant (\$)</u>	Match Required (%)	Match Required (\$)						
FFY 2022 Base Cap Grant	\$15,660,000	20%	\$3,132,000						
FFY 2022 BIL Supplemental Cap Grant	\$24,088,000	10%	\$2,408,800						
Total CW State Match Required			\$5,540,800						
CW State Match Surplus (Deficit)			\$3,355,600						
F . 1		22							
	al Fiscal Year 20	23							
Sources of State Match			42 255 COO						
Surplus State Match from Prior Year(s)			\$3,355,600						
State Match Bonds Issued in June 2023			\$1,500,000						
Total CW State Match Available			\$4,855,600						
Application of State Match									
	<u>Cap Grant (\$)</u>	Match Required (%)	Match Required (\$)						
FFY 2023 Base Cap Grant	\$10,152,000	20%	\$2,030,400						
FFY 2023 BIL Supplemental Cap Grant	\$28,210,000	10%	\$2,821,000						
Total CW State Match Required			\$4,851,400						
CW State Match Surplus (Deficit)			\$4,200						
Federa	al Fiscal Year 20	24							
Sources of State Match									
Surplus State Match from Prior Year(s)			\$4,200						
State Match Bonds Issued in June 2024			\$9,000,000						
Total CW State Match Available			\$9,004,200						
Application of State Match									
	<u>Cap Grant (\$)</u>	Match Required (%)	Match Required (\$)						
FFY 2024 Base Cap Grant	\$11,048,000	20%	\$2,209,600						
FFY 2024 BIL Supplemental Cap Grant	\$30,779,000	20%	\$6,155,800						
			<u>69.265.400</u>						
Total CW State Match Required			\$8,365,400						

Appendix G - Federal Assurances, Certifications and Proposals

Iowa will provide the necessary assurances and certifications according to the Operating Agreement between the State of Iowa and the EPA, the grant terms and conditions, and the proposals listed within this Appendix.

SPECIFIC PROPOSALS AND CERTIFICATIONS

PROGRAM BENEFITS REPORTING

The Iowa CWSRF Program plans to enter data into the EPA reporting database for the Office of Water State Revolving Funds (OWSRF) not less than quarterly and enter data into the National Information Management System (NIMS) annually.

SIGNAGE

SRF staff and recipients will notify the public in the most effective ways possible about assistance agreements and benefits of the CWSRF program in order to enhance public awareness of EPA assistance agreements nationwide. The Iowa SRF program issues periodic announcements of all executed CWSRF loans and borrower contact information. Each SRF funded project is also required to provide public notice of their SRF Project as part of the ER process.

Projects receiving additional subsidization, or are funded as equivalency projects from IIJA or BIL funds will follow the OMB³² and EPA Signage Guidance³³ for those funds, as summarized below:

The BIL signage term and condition requires a physical sign displaying the official Investing in America emblem and EPA logo be placed at construction sites for BIL funded projects. The sign must be placed in an easily visible location that can be directly linked to the work taking place and must be maintained in good condition throughout the construction period. This requirement applies only to the following projects:

- Construction projects identified as "equivalency projects" for BIL general supplemental capitalization grants;
- Construction projects that receive additional subsidization (forgivable loans) made available by BIL general supplemental capitalization grants;
- Construction projects that receive funding from BIL PFAS/EC capitalization grant.

COST EFFECTIVENESS ANALYSIS

To comply with EPA guidance on cost and effectiveness requirements under Section 602(b)(13) of the CWA, Iowa will require applicants to submit a self-certification form indicating compliance with this requirement.

GREEN PROJECT RESERVE (GPR)

Congressional Appropriations require 10% of CWSRF Cap Grant amounts be used to fund projects that qualify under the EPA's GPR, if such applications are submitted. GPR projects address green infrastructure, water and energy efficiency, and/or other environmentally innovative activities. Iowa's NPS Programs, including the Sponsored Project Program, finance several projects annually which meet this criterion. During SFY 2025, the SRF Program will identify recipients that comply with GPR requirements. The specific projects identified as GPR will be listed in the annual report.

ADDITIONAL SUBSIDIZATION

CWSRF Base Program funding, provided through the Consolidated Appropriations Act, includes two different additional subsidization authorities (Congressional and CWA). Additional subsidy authority also exists under the BIL. Iowa has established criteria in Appendix B - Additional Subsidization to comply with these authorities and will document recipients of these funds in the annual report.

³³-Compliance guidelines for sign specifications provided by the EPA Office of Public Affairs (OPA) are available at https://www.epa.gov/aboutepa/using-epa-seal-and-logo

³²-Guidelines and design specifications for using the official Investing in America emblem and corresponding logomark available at https://www.epa.gov/invest/investing-america-signage

AMERICAN IRON AND STEEL

CWSRF assistance recipients are required to use iron and steel products produced in the United States for projects for constructing, altering, maintaining, or repairing public water systems³⁴. Iowa CWSRF Program proposes oversight of this requirement to be conducted by verification of bid documents, selective review of product certification documentation, and on-site inspections and/or desk reviews. SRF staff will provide technical assistance to help applicants determine eligibility for the exemptions and waivers provided for in the Act and EPA guidance. All recipients will be required to sign a self-certification of compliance at completion of the project.

Forms and guidance for compliance will be provided to SRF borrowers and/or made available on the <u>SRF website</u>.

BUILD AMERICAN, BUY AMERICA ACT

On November 15, 2021, President Joseph R. Biden Jr. signed into law IIJA, Pub. L. No. 117-58, which includes the BABA that strengthens the Made in America Laws.³⁵ Infrastructure projects funded by federal financial assistance must ensure that the *iron, steel, manufactured products, and construction materials* used in the project are produced in the U.S.³⁶

Since not all funds available through the Iowa CWSRF Program are considered federal financial assistance, SRF will provide information to those applicants required to comply with necessary documentation and inspection procedures. Iowa proposes oversight of this requirement to be conducted by verification of bid documents, selective review of product certification documentation, and on-site inspections and/or desk reviews. SRF staff will provide technical assistance to help applicants determine eligibility for the exemptions and waivers provided for in BABA and EPA guidance³⁷. All recipients will be required to sign a self-certification of compliance at completion of the project.

Forms and guidance for compliance will be provided to SRF borrowers and/or made available on the SRF website.

ENVIRONMENTAL REVIEW

Projects receiving assistance from the CWSRF must conduct ER of the potential environmental and historical impacts of projects and associated activities. To reduce costs and barriers to participating in the SRF loan program, Iowa SRF ER staff will conduct NEPA-like environmental review services on behalf of CWSRF applicants in accordance with the federal assurances below.

In order to keep these services available for all applicants, the SRF Program may establish funding limitations per project for archaeological and/or architectural contracted services necessary to complete a project's ER. If funding limitations are implemented, the applicant will be responsible for all related costs in excess of the funding limit.

DAVIS-BACON

The Davis Bacon Act requires that all contractors and subcontractors performing construction, alteration and repair (including painting and decorating) work under federal contracts in excess of \$2,000 pay their laborers and mechanics not less than the prevailing wage and fringe benefits for the geographic location.³⁸ Iowa proposes oversight of this requirement to be conducted by verification of bid documents and wage determinations, and will require applicants to submit a self-certification form at completion of the project indicating compliance with this requirement.

FEDERAL ASSURANCES

Instrumentality of the State. See language in current Operating Agreement.

³⁴ <u>https://www.epa.gov/cwsrf/state-revolving-fund-american-iron-and-steel-ais-requirement</u>

³⁵ Build America, Buy America Act, P.L. 117-58, Secs 70911 - 70917

³⁶ <u>https://www.epa.gov/cwsrf/build-america-buy-america-baba</u>

³⁷ <u>https://www.epa.gov/system/files/documents/2022-11/OW-BABA-Implementation-Procedures-Final-November-2022.pdf</u>

³⁸ <u>https://www.epa.gov/grants/interim-davis-bacon-act-guidance</u>

Binding Commitments. The State will enter into binding commitments with recipients to provide assistance in accordance with the requirements of the CWA, in an amount equal to 120 percent of the amount of each grant payment, within one year after receipt of such grant payment.

Expeditious and Timely Expenditure. All monies in the fund will be committed and expended in an expeditious and timely manner.

State Laws and Procedures. The state will commit or expend each quarterly capitalization grant payment in accordance with laws and procedures applicable to the commitment or expenditure of revenues of the State.

State Accounting and Auditing Procedures. In carrying out the fiscal control and auditing requirements of the CWA, the state will report to EPA in accordance with Generally Accepted Accounting Principles (GAAP) as promulgated by the Government Accounting Standards Board.

Assistance Recipient Accounting and Auditing Procedures. The state will require as a condition of making a loan or providing other assistance from the fund that the recipient of such assistance provide an annual audit of project accounts in accordance with GAAP. A copy of the loan agreement can be reviewed on the <u>SRF website</u>.

Annual Reports. As required, the state agrees to report to EPA on the actual use of funds and how the state has met the goals and objectives for the previous fiscal year as identified in that year's IUP.

Environmental Review. The State will assure compliance through the procedures described in State Rules and 40 CFR 35.3140, in effect at the time of execution of this agreement, and any future amendments which are reviewed and approved by EPA. A NEPA-like (40 CFR Part 6) review will be completed for all CWSRF Treatment works projects, as defined by Section 212 of the CWA, receiving assistance.

Types of Financial Assistance. The State certifies that only the types of assistance authorized under Section 603 of the CWA, as amended, and the State's enabling legislation, will be awarded.

PROCESS (APPLICATION/PAYMENT/DISBURSEMENT)

Application. Properly executed, completed grant applications with supporting documentation meeting 2 CFR Part 200 requirements will be submitted to the Regional Administrator at least 90 days prior to the target grant award date. The State and EPA agree to negotiate promptly, cooperatively, and in good faith to clarify or resolve questions which may arise during the 60-day application review time period.

Grant Payments. After the award of a capitalization grant, the state will begin receiving quarterly grant payments according to the schedule in the grant award. The quarterly payments, up to the full amount of the grant, must be made in no more than eight quarters following grant award or 12 quarters after funds are allotted.

Cash Draws/Disbursements. Cash draws will be made as costs are incurred. Disbursements will be made from state monies first, then federal monies.

Annual Report, Review and Audit. State will follow requirements in 40 CFR 35.3165.

Corrective Action. State will follow requirements addressed in 40 CFR 35.3170.

Disputes. Dispute provisions of 2 CFR Part 1500 Subpart E shall be used for disputes involving EPA disapproval of an application or a capitalization grant, as well as disputes arising under a capitalization grant including suspension or termination of grant assistance.

Records, Retention and Access. Records will be retained according to 2 CFR 200.333. Federal access to records will be according to 2 CFR 200.336a. The State will establish and maintain program and project files as required to:

1. Document compliance with the CWA, other federal regulations, and any general and special grant conditions;

- 2. Produce the required report;
- 3. Document technical and financial review and project decisions;
- 4. Support audits; and
- 5. Provide effective and efficient program management.

Congressional and Public Inquiries. Responses to Congressional and public inquiries will be made by the State and coordinated with EPA as necessary. A copy of the inquiry and response will be sent to EPA for all Congressional inquiries. Although the State will address project-level and most program inquiries. If EPA is responsible for any program inquiries, the State will provide background information in a timely manner and EPA will provide a copy of inquiry and response in a timely manner.

Appendix H - Funding Recommendations

GENERAL NPS ASSISTANCE PROJECTS FOR APPROVAL OF LAND PURCHASE

Iowa Code Sections 455B.291 and 455B.295 set forth the conditions by which land acquisition is eligible under this NPS Assistance Program. Per 567 IAC 93.7(5), costs for the purchase of land are not eligible costs unless specifically approved by the EPC.

Applicant	Project Description (Proposed watershed, land use, transfer of ownership)	Acres	Purchase Price

GENERAL NPS ASSISTANCE PROJECTS RECEIVING SPECIAL PURPOSE FUNDING

GNS project applications received during the fourth quarter of SFY 2025 (and subsequent quarters as funds are available) will be scored to determine if the project qualifies for incentive funding. Applications will be evaluated using the additional scoring criteria located in "Special Purpose Funds" section of Appendix C – Project Ranking Criteria, to determine if the project demonstrates high water quality benefits, sound design, and project readiness.

The projects listed below received an application score of 10 or higher and qualify to receive incentive funding. As long as these projects are issued an Eligibility Letter within 18 months of project approval by EPC, the SRF applicant will receive incentive funds when they lock their interest rate.

Applicant	Project Description	Application	Total
	(Proposed practice, watershed, transfer of ownership)	Score	Project Cost
City of Hudson	Wetlands and Oxbow Restoration	12	\$268,000

Appendix I - Public Review and Comments Received

A public meeting to allow input to Iowa's SFY 2025 IUP and PPL will be held May 30, 2024, 10:00 a.m. via video conference call. This meeting will be announced in a notice provided to stakeholder organizations representing city officials, consulting engineers, county governments, councils of government, area planning agencies, and other groups which might have an interest. Public notice announcements were also posted on the Media Center³⁹ and the IUP Public Hearings⁴⁰ pages of the SRF website. Written comments may be submitted to <u>srf-pc@dnr.iowa.gov</u> and will be accepted through June 7, 2024

Comments Received:

1. During the comment period, the following P&D and construction projects were identified as no longer needing SRF funding and were removed from the final PPL presented to the EPC for approval:

Applicant	CWSRF Project No.	Funding Request	Project Type
Rickardsville	CS1920956	\$1,032,000	CONSTRUCTION
Algona	PD-CW-17-14	\$130,000	P&D
Chelsea	PD-CW-24-55	\$200,000	P&D
Coralville	PD-CW-21-61	\$694,400	P&D
Ely	PD-CW-23-16	\$184,420	P&D
Mapleton	PD-CW-16-30	\$225,000	P&D
Oelwein	PD-CW-16-40	\$33,500	P&D
Saint Ansgar	PD-CW-21-72	\$64,400	P&D

- 2. During the comment period, the SRF Program re-evaluated the first and second ranking priorities for SFY 2025 loan forgiveness "Eligibility Criteria" in Appendix B. The DRAFT IUP was released for comment with projects first being ranked for loan forgiveness priority based on the IUP application project priority points (highest to lowest). The SRF Program determined that ranking projects first by DAC score (highest to lowest) and then second by project priority points (highest to lowest) better aligns with the intent of BIL loan forgiveness funding and the state's goals of making subsidy available to the most disadvantaged borrowers first.
- 3. During the public hearing, a representative of the Sierra Club commented that a glossary of acronyms would be helpful for readers. The SRF Program intends to incorporate a glossary of acronyms in the second quarter IUP update.

Second Quarter Update:

A public meeting to allow input to Iowa's SFY 2025 IUP and PPL will be held August 29, 2024, 10:00 a.m. via video conference call. This meeting will be announced in a notice provided to stakeholder organizations representing city officials, consulting engineers, county governments, councils of government, area planning agencies, and other groups which might have an interest. Public notice announcements were also posted on the Media Center and the IUP /IUP Public Hearings pages of the SRF website. Written comments may be submitted to strf-pc@dnr.iowa.gov and will be accepted through September 5, 2024.

Comments Received:

1. During the comment period, the following construction project was identified as no longer needing any additional SRF funding to complete the project and was removed from the final PPL presented to the EPC for approval:

³⁹ https://www.iowasrf.com/media-center/

⁴⁰ <u>https://www.iowasrf.com/intended-use-plan-public-hearings/</u>

Applicant	CWSRF Project No.	Funding Request	Project Type
McGregor	CS1920974-01	\$304,000	CONSTRUCTION

2. During the extended comment period for GNS application revisions (through July 5, 2024), the SRF Program received a comment letter from the Iowa Stormwater Education Partnership (ISWEP) regarding the special purpose incentive funding offering under the CWSRF General NPS Program. ISWEP welcomed the incentive opportunity, shared their appreciation of the unique value of the Sponsored Project Program and offered their collaboration with SRF to support these funding programs.

Third Quarter Update:

A public meeting to allow input to Iowa's SFY 2025 IUP and PPL will be held December 5, 2024, 10:00 a.m. via video conference call. This meeting will be announced in a notice provided to stakeholder organizations representing city officials, consulting engineers, county governments, councils of government, area planning agencies, and other groups which might have an interest. Public notice announcements are also posted on the Media Center and the IUP /IUP Public Hearings pages of the SRF website. Written comments may be submitted to <u>srf-pc@dnr.iowa.gov</u> and will be accepted through December 5, 2024.

Comments Received:

No comments received.

Fourth Quarter Update:

A public meeting to allow input to Iowa's SFY 2025 IUP and PPL is scheduled for February 27, 2025, 10:00 a.m. via video conference call. This meeting will be announced in a notice provided to stakeholder organizations representing city officials, consulting engineers, county governments, councils of government, area planning agencies, and other groups which might have an interest. Public notice announcements were also posted on the Media Center and the IUP/IUP Public Hearings pages of the SRF website. Written comments may be submitted to <u>srf-pc@dnr.iowa.gov</u> and will be accepted through March 6, 2025.

Comments Received:

Acronym	Description
A/E	Architectural and Engineering
AIS	American Iron and Steel
ARRA	American Recovery and Reinvestment Act of 2009
AWIA	America's Water Infrastructure Act of 2018
AWOP	Area Wide Optimization Program
BABA	Build America, Buy America
BIL	Bipartisan Infrastructure Law
BVAL	Bloomberg Value - General Obligation Municipal AAA 20-year yield
CFR	Code of Federal Regulation
CSO	Combined Sewer Operations
CWA	Clean Water Act
CWSRF	Clean Water State Revolving Fund
DAC	Disadvantaged Community
DNR	Iowa Department of Natural Resources
DW	Drinking Water
DWSRF	Drinking Water State Revolving Fund
EC	Emerging Contaminants
EFC	Environmental Finance Center
EPA	U.S. Environmental Protection Agency
EPC	Environmental Protection Commission
ER	Environmental Review
FEMA	Federal Emergency Management Agency
FFATA	Federal Funding Accountability and Transparency Act
FFY	Federal Fiscal Year
FP	Facility Plan
FY	Fiscal Year
GAAP	Generally Accepted Accounting Principles
GNS	General Nonpoint Source
GPR	Green Project Reserve

GS	General Supplemental
НОА	Homeowner's Association
IAC	Iowa Administrative Code
IDALS	Iowa Department of Agriculture and Land Stewardship
IFA	Iowa Finance Authority
IIJA	Infrastructure Investment and Jobs Act
IUP	Intended Use Plan
LF	Loan Forgiveness
LSL	Lead Service Line
LWPP	Local Water Protection Program
LWQP	Livestock Water Quality Program
MOU	Memorandum of Understanding
NEPA	National Environmental Protection Act
NHPA	National Historic Preservation Act
NIMS	National Information Management System
NOFE	Notice of Funding Eligibility
NPDES	National Pollutant Discharge Elimination System
NPS	Nonpoint Source
ОМВ	Office of Management and Budget
OSWAP	Onsite Wastewater Assistance Program
OWSRF	Office of Water State Revolving Fund
P&D	Planning & Design
PER	Preliminary Engineering Report
PFAS	Perfluoroalkyl and Polyfluoroalkyl Substances
POPs	Persistent Organic Pollutants
POTW	Publicly Owned Treatment Works
PPCPs	Pharmaceuticals and Personal Care Products
PPL	Project Priority List
PWS	Public Water Supply
PWSS	Public Water Supply Supervision
SA	Socioeconomic Assessment (Tool)

SDWA	Safe Drinking Water Act
SDWIS	Safe Drinking Water Information System
SEE	Senior Environmental Employee
SFY	State Fiscal Year
SWIFIA	State Infrastructure Financing Authority Water Infrastructure Finance and Innovation Act of 2014
SWP	Stormwater Best Management Practices Program
ТА	Technical Assistance
WRRDA	Water Resources Reform and Development Act of 2014

Attachment 1 - CWSRF PPL

This is a separate, sortable Excel File

Project Status	Abbreviations
Contingent C	BIL GS= Bipartisan Infrastructure Law General Supplemental Fund
Loan Signed L Planning Stage P Ready for Loan R	CWSRF No = Clean Water State Revolving Fund Project Number NPDES No = National Pollutant Discharge Elimination System Permit Noumber IUP YR = Intended Use Plan Year P&D = Planning and Design Loan PFAS/EC - PFAS Emerging Contaminates

DAC Level	Point Range	Disadvantage d Community (DAC)					
Low	0-10	No					
Moderate	11-15	Yes					
High	16-20	Yes					

Loan Forgiveness offered and accepted

												Funding	g Source	Г	
Project Name	NPDES No.	CWSRF No.	Project Description	IUP Yr	Quarter	Priority Points	Project Status	Current Funding Request	Most Recent Loan	Total Loan Amount To Date	Remaining Amount on IUP	Base BIL GS	BIL PFAS/EC	Compliance Project	DAC Score
Tama	8670002	PD-CW-25-49	Engineering study for CW compliance	2025	4	P&D	Р	\$ 85,000.00							NA
Albion	6403001	PD-CW-25-48	wastewater collection system	2025	4	P&D	Р	\$ 178,000.00							NA
Elgin	3338001	PD-CW-25-41	2,700 feet of CIPP lining	2025	4	P&D	Р	\$ 40,000.00							NA
Boone	0819001	PD-CW-25-40	WWTF Improvements	2025	4	P&D	Р	\$ 1,131,000.00							NA
Belmond	9905001	PD-CW-25-39	WWTF upgrades	2025	4	P&D	Р	\$ 740,000.00							NA
Fertile	9820001	PD-CW-25-35	WWTF lagoon expansion	2025	4	P&D	Р	\$ 605,000.00							NA
Riceville	6670001	PD-CW-25-36	Lagoon expansion project	2025	4	P&D	Р	\$ 828,500.00							NA
Osceola	2038002	CS1921166 01	Wastewater Treatment Facility Improvements Effluent Phase 1 - Chloride Removal Project	2025	4	209	Р	\$ 10,000,000.00							15
Elgin	3338001	CS1921167 01	Sanitary Sewer CIPP Lining	2025	4	160	Р	\$ 423,000.00							13
WRA	7727001	CS1921168 01	Common Joint Trunk Improvements Phase 2 – Joint Trunk East (Phase 14 Segment 3)	2025	4	152	Р	\$ 32,629,000.00							8
Muscatine	7048001	CS1921169 01	West Hill Area Sanitary and Storm Sewer Separation Phase 6E	2025	4	272	Р	\$ 10,433,000.00							14
Muscatine	7048001	CS1921170 01	WRRF & Lift Station Asset Replacement Project	2025	4	162	Р	\$ 6,830,000.00							14
Dubuque	3126001	CS1921171 01	WRRC Industrial Controls Upgrade	2025	4	159	Р	\$ 2,663,000.00							10
Letts	5847001	CS1921172 01	Main Liftstation renovations	2025	4	132	Р	\$ 330,000.00							11
Mason City	1750001	CS1921173 01	43rd Street SW Lift Station and Force Main	2025	4	150	Р	\$ 4,633,000.00							12
Homestead Sanitary District	4830901	CS1921174 01	WWTP Improvements/ UV Disinfection	2025	4	284	Р	\$ 191,000.00							5
Mason City	1750001	CS1921175 01	WRF Improvements	2025	4	290	Р	\$ 27,644,000.00							12
Elma	4525001	PD-CW-25-34	WWTF Improvements to Four Areas	2025	4	P&D	L	\$ 150,000.00	1/31/25	\$ 150,000	\$ -				19
Defiance	8315001	PD-CW-25-33	Lagoon Improvements	2025	3	P&D	Р	\$ 170,000.00				х			NA
Kalona	N/A	PD-CW-25-32	Improvements to WWTP	2025	3	P&D	L	\$ 400,000.00	1/10/25	\$ 400,000	\$ -	X			NA
Rockford	4728001 3430001	CS1921160 01	WWTP Upgrades and Renovation Wastewater Treatment Facility Improvements	2025	3	295	P	\$ <u>300,000.00</u> \$ 1,040,000.00	12/20/24	\$ 300,000	\$ -	X			NA 11
			wastewater Treatment Facility Improvements									X			
Terrace Hill Sanitary District	3500900	CS1921163 01	Treatment Plant Improvements	2025	3	264	P	\$ 1,815,000.00				x			Verify
Elma	4525001	CS1921161 01	WWTF Facility Plan Highway and Railroad Sanitary Sewer Crossing	2025	3	157	-	\$ 1,111,000.00				x			19
Lovilia	6858001	CS1921164 01	Improvements	2025	3	134	Р	\$ 915,000.00				x			12
Fairfax	5731001	CS1921165 01	Update Sanitary Sewer Main Located East of Highway 151	2025	3	127	Р	\$ 1,418,000.00				x			3
Hudson	N/A N/A	GNS 25-01 PD-CW-25-21	Hudson Wetlands and Oxbow Restoration WWRP Improvements	2025 2025	3	5 P&D	P	\$ 268,000.00 \$ 519,000.00				x			NA NA
Laurel	N/A N/A	PD-CW-25-21	WWTP Upgrades	2025	2	P&D	P	\$ 519,000.00	0/27/2024	\$ 155,000	¢	x			NA
Moravia	N/A	PD-CW-25-14	Lagoon Upgrades	2025	2	P&D		\$ 553,000,00	9/27/2024	\$ 553,000	s -	×			NA
Duncombe	W2024-0372A	CS1921156 01	2025 WWTF Improvements Project	2025	2	254	P	\$ 2,296,000.00	ULL I LOL I	¢ 000,000	Ŷ	x		Verify	8
New Hampton	W2021-0327A	CS1921155 01	Wastewater Treatment Plant Improvements Project	2025	2	224	Р	\$ 28,083,000.00				х		Verify	9
Andover	W2023-153A	CS1921154 01	Wastewater Treatment Facility Improvements	2025	2	214	Р	\$ 667,000.00				х		Verify	11
Luana	W2024-0012A	CS1921151 01	Luana 3-Cell Controlled Discharge Lagoon System	2025	2	210	Р	\$ 2,000,000.00				х		Verify	10
Clinton	W2024-0209A	CS1921157 01	Clinton RNG	2025	2	165	Р	\$ 25,628,000.00				х		Verify	19
Farmington Brayton	S2022-0314A S2024-0191A	CS1921158 01 CS1921152 01	Farmington Sanitary Sewer Improvements 2024 Brayton Lagoon Liner Improvements	2025	2	162 159	P R	\$ 2,030,000.00 \$ 271.000.00				x		Verify	14
McGregor	W2024-0064A	CS1921152 01	1st and A Street Reconstruction	2025	2	139	P	\$ 735,000.00				X		Verify	18
Ely	Was initially part of S2023-0019A	CS1921159 01	Ely Downtown Sanitary Sewer Rehabilitation	2025	2	129	P	\$ 573,000.00				x		Verify	5
Independence	52023-0019A N/A	PD-DW-25-02	wwtf improvements	2025	1	P&D	L	\$ 2,178,000.00	6/21/2024	\$ 2,178,000	s -	×			NA
Larrabee	N/A	PD-CW-25-11	Collection system rehab	2025	1	P&D	P	\$ 170,600.00	512 112024	÷ 2,110,000		x			NA
Lovilia	N/A	PD-DW-25-01	Sanitary sewer collection system under highway and railroad	2025	1	P&D	P	\$ 91,000.00				x	l		NA
Mediapolis	N/A	PD-DW-25-03	modifications to treatment lagoon, address i&I issues	2025	1	P&D	L	\$ 209,000.00	7/5/2024	\$ 209,000	\$-	x			NA
Twin Lakes	N/A	PD-CW-25-12	Wastewater treatment upgrade with ammonia removal and UV	2025	1	P&D	Р	\$ 309,000.00				x			NA
Sioux City	52022-0277A	CS1921148 01	Digestion and High Strength Waste Receiving Improvement Project	2025	1	190	Ρ	\$ 20,707,000.00				x			12
Muscatine	W2024-0182A	CS1921145 01	Redundant Force Main Project	2025	1	187	Р	\$ 3,795,000.00		İ		х	1	İ	14
Martensdale	2024-0156A	CS1921146 01	Lagoon Lift Station Improvements	2025	1	180	L	\$ 468,000.00	12/6/2024	\$ 526,000	\$-	X			12
Cresco	2024-0165A	CS1921142 01	Age Related Equipment Replacement	2025	1	162	L	\$ 1,940,000.00	11/22/2024	\$ 1,940,000	\$ -	Х			10
Dubuque	W2023-0293A	CS1921147 01	WRRC High Strength Waste (HSW) Receiving and Storage	2025	1	159	Р	\$ 7,646,000.00				x			10
Boone	W2024-0295A	CS1921149 01	Wastewater Treatment Facility Improvements and Roof Replacement Project	2025	1	149	L	\$ 2,498,000.00	10/25/2024	\$ 780,000	\$ 1,718,000	x			10

												Fundin	g Source		
Project Name	NPDES No.	CWSRF No.	Project Description	IUP Yr	Quarter	Priority Points	Project Status	Current Funding Request	Most Recent Loan	Total Loan Amount To Date	Remaining Amount on IUP	Base BIL GS	BIL PFAS/EC	Compliance Project	DAC Score
Dubuque	W2024-0302A	CS1921150 01	Terminal Street Lift Station Phase I Improvements	2025	1	139	Р	\$ 2,542,000.00				х			10
Larrabee	W2022-0192A	CS1921143 01	Larrabee Wastewater Improvements	2025	1	139	Р	\$ 638,000.00				х		 	8
Osceola	N/A	PD-CW-24-70	Effluent wastewater reuse treatment, pumps, and pipeline	2024	4	P&D	Р	\$ 1,000,000				х			NA
Muscatine	S2022-036A	CS1921135 01	West Hill Area Sanitary and Storm Sewer Separation Phase 6D & 6E	2024	4	255	Р	\$ 14,064,000				x		Yes	14
Malvern	S2023-0301A	CS1921136 01	Wastewater Lagoon Effluent UV Disinfection Malvern,	2024	4	224	L	\$ 370,000	9/20/2024	\$ 536,000	\$ -	x		Yes	7
Rock Rapids	W2022-0424A	CS1921140 01	Wastewater Treatment Facility Improvements including microplastics removal	2024	4	222	Р	\$ 24,723,000				х	х	Yes	6
Decorah	W2022-0364A	CS1921132 01	Decorah Wastewater Plant Improvements	2024	4	200	Р	\$ 4,925,000				x			10
Manly	W2024-0086A	CS1921133 01	Sanitary Sewer Collection System I/I Reduction - Phase 1	2024	4	199	Р	\$ 711,000				x			8
Oxford Junction	W2024-0116A	CS1921134 01	Oxford Junction Synthetic Lagoon Liner Replacement	2024	4	192	R	\$ 1,029,000				Х			16
Iowa City	S2023-0308A	CS1921138 01	Digester Complex Rehabilitation	2024	4	182	Р	\$ 30,457,000				х			8
WRA	W2024-0201A	CS1921141 01	Property Acquisition	2024	4	180	P	\$ 8,000,000 \$ 4,162,000	8/2/2024	\$ 7,600,000	\$-	X		<u> </u>	Verify
Underwood	W2021-0431A	CS1921137 01	Wastewater Treatment Facility Improvements WRA New Common Trunk and Joint Trunk Sewer	2024	4	167		+ .,				x		i	
WRA	S2023-0397A	CS1921131 01	Improvements (Phase 1)	2024	4	150	P	\$ 23,823,000				x		Yes	Verify
Eldora	S2024-0169A	CS1921139 01	WWTP System Upgrade	2024	4	145 P&D	P	\$ 1,476,000 \$ 203,000	8/4/2024	\$ 203.000	¢	×		 	14 NA
Fort Dodge	N/A	PD-CW-24-51	Supplemental to WWTP Facility Plan P&D	2024	3	P&D	P	\$ 103,000	014/2024	ψ ≥03,000		x			NA
Emmetsburg	S2021-0226B	CS1921124 01	Wastewater Treatment Facility Improvements	2024	3	264	P	\$ 30,000,000	1			x	İ	Yes	13
Bonaparte	S2024-011A	CS1921123 01	Bonaparte Sanitary Sewer Lining Phase 1	2024	3	255	Р	\$ 451,000				х			18
Creston	W2023-0400A	CS1921130 01	Wastewater Treatment Facility Improvements - Nutrient Reduction	2024	3	224	Ρ	\$ 6,803,850				x		Yes	18
Danville	W2020-0216A	CS1921121 01	Wastewater Treatment Facility Improvements	2024	3	224	Р	\$ 6,603,000				х		Yes	8
Goose Lake	W2022-0114A	CS1921122 01	WWTF Improvements	2024	3	224	Р	\$ 2,342,000				х		Yes	7
Sioux City	W2022-0376A	CS1921120 01	Wastewater Treatment Plant Facility Plan Improvements	2024	3	190	Р	\$ 486,510,000				x		ļ	11
Greenfield Plaza-Hills of Coventry Sanitary District (WRA)	W2024-0068A	CS1921127 01	Sanitary Sewer System Improvements	2024	3	160	Р	\$ 1,300,000				x			Verify
Bettendorf	W2023-0370A W2023-0194A	CS1921128 01 CS1921126 01	Spencer Creek Lift Station Improvements	2024	3	155 139	P	\$ 10,352,000 \$ 2,110,500	12/13/24	\$ 9,500,000	\$-	X			16
Greenfield Radcliffe	2024 0018A	CS1921126 01	Phase 2 Collection System Improvements Sanitary Sewer Collection System Improvements	2024 2024	3	139	P	\$ 2,110,500 \$ 987,000				x			15
Lansing	W2024-0107A	CS1921129 01	Platt, 4th & North Utility Improvements	2024	3	134	Р	\$ 850,000				X			16
Chelsea	W2021-0294A	CS1921119 01	New WWTP for ammonia and bacteria	2024	2	274	Р	\$ 2,311,000				х		Yes	20
Anamosa	W2023-0224A	CS1921117 01	Wastewater Treatment Plant - Nutrient removal	2024	2	257	P	\$ 2,222,000				х		Yes	15
Forest City	S2022-0266A	CS1921078 01 CS1921109 01	WWTP Nutrient Improvements	2024	2	234	R	\$ 20,025,000 \$ 65,185,000	11115/04			x		Yes	9
Ames Waterloo	W2023-0016A W2023-0164A	CS1921109 01 CS1921114 01	WPCF Nutrient Reduction Project	2024 2024	2	229 162	R	\$ 65,185,000 \$ 2,500,000	11/15/24	\$ 65,185,000		×		Yes	15
Peosta	W2023-0401A	CS1921112 01	New Kapp Court Lift Station	2024	2	160	P	\$ 600,000				x			5
George	52023-0357A	CS1921115 01	Sanitary Sewer Rehabilitation	2024	2	152	L	\$ 903,000	9/27/24	\$ 769,000	\$-	X		l	8
State Center	W2019-0322A	CS1921113 01	Wastewater Treatment Improvements - New 2045 gpm main lift station	2024	2	139	Р	\$ 1,592,000				x			9
Bode	W2023-0292A	CS1921110 01	Phase 1 Sanitary Sewer Collection Rehab	2024	2	129	Р	\$ 845,000				х			16
Templeton	W2023-0405A	CS1921118 01	Sanitary Sewer Rehabilitation	2024	2	129	Р	\$ 337,000				х			6
Montour	S2021-0288A	CS1921105 01	Montour Wastewater Treatment Facility 2023 Upgrades	2024	1	345	Р	\$ 2,231,000				х			14
Holstein	W2020-0435A	CS1921104 01	Holstein Wastewater System Improvements	2024	1	314	P	\$ 6,399,000				X		 	8
Schaller Oxford	W2023-0028A W2021-0339A	CS1921106 01 CS1921101 01	Schaller WWTP Facility Plan Upgrade Sludge Treatment Process	2024 2024	1	297 292	P	\$ 4,417,000 \$ 2,402,000				x		i	2
Waterloo	W2023-0245A	CS1921107 01	Replace Lift Station and Force Main	2024	1	152	P	\$ 3,692,000				x		Yes	15
Birmingham	W2023-0175A	CS1921100 01	Proposed Sanitary Sewer Improvements - Phase 1	2024	1	129	P	\$ 417,000				x		Yes	19
Lime Springs	W2023-0150	CS1921102 01	2024 Street & Utility Improvements Project	2024	1	129	Р	\$ 5,507,000				х		Yes	9
Allerton	N/A	PD-CW-23-56	Improvements to South Wastewater Treatment Plant	2023	4	P&D	Р	\$ 545,000				х		 	NA
Webster City Muscatine	S2017-0216A S2022-0036A	CS1921085 01 CS1921092 01	Wastewater Treatment Facility Improvements West Hill Area Sanitary and Storm Sewer Separation	2023 2023	4	314 240	P	\$ 77,001,000 \$ 6,680,000	11/1/24	\$ 7,960,000	\$	×		Yes	15
			Phase 6C		-		-		11/1/24	÷ 7,300,000	÷	^			
WRA Cumming	W2022-0186A W2023-0198A	CS1921093 01 CS1921098 01	WRF Effluent Pumping Improvements Sanitary Sewer Collection System Improvements	2023 2023	4	180 160	R P	\$ 46,080,000 \$ 4,226,000				×		Yes Yes	Verify 2
WRA	S2019-0363A	CS1921098 01	WRA Sewer Lining Phase 3	2023	4	160	Ĺ	\$ 4,226,000	12/20/24	\$ 10,000,000	\$ 6,735,000	X	1	Yes	Verify
Oskaloosa	W2022-0004A	CS1921088 01	Wastewater Treatment Facility Improvements	2023	3	327	P	\$ 74,420,000				x		<u> </u>	12
Laurel	S2015-0037A	CS1921073 01	Wastewater Treatment Facility Improvements	2023	3	264	Р	\$ 2,094,000				х			15
Swea City	W2020-0123A	CS1921087 01	Wastewater System Improvements	2023	3	264	Р	\$ 4,593,000				х			16
Crescent Eagle Grove	W2022-0175A S2022-0384A	CS1921081 01 CS1921089 01	Wastewater Facility Improvements Highway 17 Lift Station & Collection System	2023 2023	3	229 129	P P	\$ 4,038,000 \$ 525,537			<u> </u>	x		Yes	3 15
			Improvements									x		105	
Dubuque Dubuque	N/A N/A	PD-CW-23-14 PD-CW-23-15	P&D for Lift Station and Force Main Improvements P&D for Sanitary Sewer Improvements	2023 2023	2	P&D P&D	P	\$ 1,000,000 \$ 430,000		1		x x	-	<u> </u>	NA NA
Story City	S2018-0488A	CS1921082 01	Page 101 Sanitary Sewer Improvements	2023	2	265	L L	\$ 17,000,000	11/15/24	\$ 17,000,000	\$-	X			8
Cedar Rapids	S2021-0411A	CS1921069 01	WPC Solids Improvements (Contract 2)	2023	2	182	L	\$ 250,000,000	12/20/24	\$ 115,700,000	\$ 134,300,000	X			9
Eagle Grove	W2022-0328A	CS1921072 01	Wastewater Improvements 2022	2023	2	174	L	\$ 5,715,000	5/5/23	\$ 3,798,000	\$ 1,917,000	х			15
Dubuque	S2022-0402A	CS1921080 01	Eagle Street and Althauser Street Water & Sewer Replacement	2023	2	139	Р	\$ 393,000				х		Yes	9

												Fundin	g Source		
Project Name	NPDES No.	CWSRF No.	Project Description	IUP Yr	Quarter	Priority Points	Project Status	Current Funding Request	Most Recent Loan	Total Loan Amount To Date	Remaining Amount on IUP	Base BIL GS		Compliance Project	DAC Score
Farley	W2022-0268A	CS1921077 01	3rd Avenue SW Water & Sewer Improvements	2023	2	129	Р	\$ 2,528,000				х			3
Ladora	S20217-0239A	CS1921076 01	Wastewater Improvements Phase II - Ladora Main Lift Station Replacement 2023	2023	2	129	L	\$ 965,000	10/4/24	\$ 965,000	\$-	x		Yes	12
Dedham	N/A	PD-CW-23-06	P&D for Lagoon Improvements	2023	1	P&D	Р	\$ 326,500				x			NA
Dubuque	W2022-0320A	CS1921070 01	Auburn-Custer Sanitary Sewer Reconstruction	2023	1	139	Р	\$ 439,000				х		Yes	9
Earlham	W2020-0448A	CS1921055 01	Earlham Lagoon Upgrades	2022	4	264	L	\$ 6,241,000	7/14/2023	\$ 4,875,000	\$ 1,366,000	х			3
New Hartford	W2022-0029A	CS1921058 01	Wastewater Treatment Plant Improvements	2022	4	245	L	\$ 491,000	12/20/2024	\$ 491,000	\$-	Х			13
Winfield	W2017-0391A	CS1921053 01	Wastewater Treatment Plant Improvements	2022	4	222	L	\$ 5,098,000	11/8/2024	\$ 5,098,000	\$ -	X			10
Johnston Lake City	W2022-0196A W2019-0385A	CS1921062 01 CS1921042 01	NW Area Sanitary Sewer Extension Phase 2 & 3 Lake City WWTF Improvements - Lift	2022 2022	4	135 254	L P	\$ 17,620,735 \$ 8,234,000	11/8/24	\$ 11,115,000	\$ 6,505,735	x			4
			Station & Treatment Facility	-		-									
Riceville	W2020-0317A	CS1921046 01	WWTF Improvements	2022	3	219	P	\$ 3,412,096				х			13
Winterset Dubuque	S2020-0429A W2022-0094A	CS1921038 01 CS1921049 01	WWTF Improvements Granger Creek Sanitary Sewer Improvements	2022 2022	3	219 180	P	\$ 18,898,000 \$ 2,536,000	9/20/2024	\$ 2.536.000	^	x		Yes	7
Stockport	S2021-0167A	CS1921049 01 CS1921047 01	Sewer System Rehab	2022	3	139	L	\$ 2,536,000	9/20/2024	\$ 2,536,000	 -	X		Yes	12
Lake City	N/A	PD-CW-22-24	P&D for Flow Monitoring, Lift Station and WWTF	2022	2	P&D	P	\$ 579,500	11/1/2024	φ 803,000	ə -	x		Tes	NA
Morning Sun	W2019-0130A	CS1921036 01	WWTP Improvements	2022	2	250	Р	\$ 1.972.500				x			12
Saint Ansgar	W2020-0420A	CS1921035 01	WWTF UV Disinfection	2022	2	239	P	\$ 376.000				x			8
WRA	W2020-0400A	CS1921032 01	WRF Phosphorus Recovery Facility	2022	2	205	P	\$ 30,000,000				x			Verif
WRA	W2021-0366A	CS1921033 01	Southern Tier Interceptor Phase 10, Segments 23-24	2022	2	165	L	\$ 14,181,000	12/16/2022	\$ 3,600,000	\$ 10,581,000	Х			Verif
Dubuque	W2021-0394A	CS1921034 01	Old Mill Rd. Lift Station and Force Main	2022	2	154	Р	\$ 25,467,000				х		Yes	9
Nashua	W2021-0293A	CS1921027 01	Greeley Street Water & Sanitary Improvements	2022	2	139	Р	\$ 164,000				х		Yes	11
Lytton	W2021-0424A	CS1921025 01	Sanitary Sewer Force Main Replacement	2022	2	134	P	\$ 479,000				х		Yes	8
WRA	N/A	PD-CW-22-11	P&D for Improvements to Southern Tier, Phase 10, Segments 10-23	2022	1	P&D	Р	\$ 403,000				х			NA
Dubuque	N/A	GNS 21-02	Bee Branch Creek Restoration-Ph 4 Detention Basin improvements-new pump station system with gates, pumps and electrical	2022	1	GNS	Ρ	\$ 1,048,000				x			NA
Leland	W2020-0011A	CS1921016 01	2-Cell Aerated Lagoon, SAGR & UV	2022	1	237	Р	\$ 1,349,000				х			9
Fort Madison	W2021-0203A	CS1921017 01	10th Street Combined Sewer Separation	2022	1	224	P	\$ 4,463,000				х		Yes	18
Crescent Marengo	N/A W2017-0244A	PD-CW-21-48 CS1921008 01	P&D for Wastewater System Upgrades Wastewater Facility Improvements-UV and discharge to	2021 2021	4	P&D 249	P P	\$ 450,000 \$ 5,863,000				x			NA 12
Lake City	W2019-0385A	CS1920986 01	larger stream Phase 1 Wastewater Treatment Facility Improvements -	2021	4	144	P	\$ 163.000				x			12
Maguoketa	W2020-0203A	CS1920988 01	Flow Monitoring BNR Addition to Existing Plant	2021	3	275		\$ 13.584.000	1/10/25	\$ 13.584.000	¢	×			15
Maquoketa Mount Avr	W2020-0203A W2020-0412A	CS1920984 01	WW System Improvements	2021	2	195	P	\$ 412,000	1/10/25	\$ 13,364,000		X		Yes	13
Anamosa	W2020-0412A W2020-0202A	CS1920984 01 CS1920985 01	WWTP Flow Equalization Basin	2021	2	155	R	\$ 4,475,000				X		163	15
Dversville	W2020-0384A	CS1920980 01	Westlinden Lift Station	2021	2	150	P	\$ 3,145,000				x		Yes	7
Lovilia	N/A	PD-CW-21-04	P&D for construction of WW TX facility	2021	1	P&D	Р	\$ 154.000				x			NA
Ottumwa	2019-0263A	CS1920972 01	Blake's Branch Sewer Separation Phase 8, Divisio 2, 3A, 3B, 3C, 3D	2021	1	205	R	\$ 40,000,000				x		Yes	16
Wayland	S2017-0271A	CS1920968 01	Sewer Rehab & Lagoon Upgrade	2021	1	154	L	\$ 1,000,000	9/4/20	\$ 683,000	\$ 317,000	x			9
WRA	S2020-0142A	CS1921955 01	Segment 2 - WRA Ingersoll Run Outlet Sewer in Des Moines	2020	4	197	L	\$ 36,400,000	8/2/2024	\$ 36,400,000	\$-	x			Veri
Pomeroy	W2020-0084A	CS1920951 01	Sanitary Sewer System Improvements	2020	3	134	Р	\$ 1,980,000				х		Yes	15
Runnells	S2017-0330A	CS1920943 01	Wastewater Treatment Facility Expansion	2020	2	282	L	\$ 3,557,000	11/3/2023	\$ 3,057,000	\$ 500,000	Х			5
Solon	2019-0293A	CS1920942 01	North Trunk Sewer	2020	2	119	Р	\$ 1,247,000				х			2
Lake Mills	S2017-0385	CS1920894 01	WWTF Improvements (SAGR)	2019	2	277	Р	\$ 1,799,000				х			11
Ames	S2013-0327	CS1920741 02	Address Infiltration and inflow into the City's sanitary sewer system utilizing a variety of rehabilitation techniques.	2016	4	145	L	\$ 19,421,625	8/18/23	\$ 14,578,000	\$ 4,843,625	x		Yes	7
		1	tecnniques.		1		1		1	1	1	1	1	1	1

PFAS/EC Projects information extracted from the Project Priority List above											Funding Source		
Project Name	NPDES No.	CWSRF No.	Project Description	IUP Yr	Quarter	Priority Points	Project Status	Current Funding Request	Rocont	Total Loan Amount To Date	Remaining Amount on IUP	Base BIL GS	BIL PFAS/EC
Rock Rapids	W2022-0424A	CS1921140 01	Wastewater Treatment Facility Improvements including microplastics removal	2024	4	222	Р	\$ 5,400,000					х

DRAFT

FY 2025 INTENDED USE PLAN DRINKING WATER STATE REVOLVING FUND



INVESTING IN IOWA'S WATER

Approved by the Environmental Protection Commission (EPC) on June 18, 2024. Approved by EPC on September 17, 2024. Approved by EPC on December 17,2024. Approval anticipated by EPC on March 18, 2025.

Table of Contents

Int	roduction	1
Α.	Highlights and Changes	1
В.	SRF Program Overview	1
	SRF Program Administration	1
	Intended Use Plans	1
	Project Priority List (PPL)	2
	Types of Financial Assistance	3
	Application Process	4
C.	SFY 2025 DWSRF Program Goals	5
	Short Term Goals	5
	Long Term Goals	5
D.	SFY 2025 Program Activities to be Supported	5
	DWSRF Base Program	6
	DWSRF BIL Programs	6
Ε.	Financial Administration	9
	Rates, Fees and Loan Terms & Conditions	9
	Project Readiness for Loan Application	9
	Disadvantaged Communities	9
	Additional Subsidization	
	Equivalency	
	Criteria and Method for Distribution of Funds	
	Other Program Uses	12
F.	2025 Set-Aside Uses	14
	Planned Expenses	14
Ар	pendix A - Disadvantaged Communities (DAC)	17
	Revised Affordability Criteria used to determine DAC Status	
Ар	pendix B - Additional Subsidization	
	Previous Loan Forgiveness Opportunities	20
	SFY 2025 LF Criteria	
	FFY 2024 DWSRF Base Capitalization Grant and BIL General Supplemental Fund	21
Ар	pendix C - Project Ranking Criteria	
	PPL Ranking Criteria	25
	PPL Scoring Criteria	
Ар	pendix D - Interest Rates, Fees and Loan Terms	26
	Types and Terms of Financing	26
	Interest Rates	26
	Fees	27
Ар	pendix E – Estimated Sources and Uses	28
Ар	pendix F - State Match	29
Ар	pendix G - Federal Assurances, Certifications and Proposals	
	Specific Proposals and Certifications	
	Federal Assurances	
•	pendix H - Public Review and Comments Received	
	pendix J – IUP Acronyms	
Att	tachment 1 - DWSRF PPL	

Introduction

Under the authority of Section 1452 of the Safe Drinking Water Act (SDWA), the Drinking Water State Revolving Fund (DWSRF) Program finances water treatment plants or improvements to existing facilities, water line extensions to existing unserved properties, water storage facilities, wells, and source water protection efforts.

As of June 30, 2024, Iowa's DWSRF Program has provided more than *\$1 billion* in financial assistance for water infrastructure projects since 1998. With the State Fiscal Year (SFY) 2025 Intended Use Plan (IUP) and future program plans, Iowa's SRF will continue to help Iowans protect public health and the environment through investing in Iowa's water.

A. Highlights and Changes

In the past few years, many exciting opportunities have developed to advance environmental equity in the water sector through increased investment in water and wastewater infrastructure. Iowa is expanding and revising the SRF Program, as needed, to adapt to and take advantage of these new opportunities. Highlighted below are some of the changes Iowa SRF is incorporating into SFY 2025 IUPs.

- Plans for implementing funding for the General Supplemental (GS), Lead Service Line (LSL), and PFAS/Emerging Contaminants (EC) funding awarded from the Infrastructure Investment and Jobs Act (IIJA), also known as, Bipartisan Infrastructure Law (BIL) are included in this annual release of the IUP.
- ✓ The Socioeconomic Assessment Tool used to define a Disadvantaged Community (DAC) (DWSRF Program) and Affordability Criteria (CWSRF Program) has been updated with current American Community Survey and statelevel employment data and will be referred to as the SFY 2025 Socioeconomic Assessment (SA) Tool.
- ✓ DAC eligibility will be evaluated at the time of IUP application. All projects added to the Project Priority List (PPL) during SFY 2025 will receive a DAC score based on the SFY 2025 SA Tool and this score will not change with future SA Tool updates. All projects listed on the approved PPL prior to SFY 2025 will continue to use the DAC score in accordance with the SFY 2024 SA Tool.
- ✓ The amount of loan forgiveness funds available to a community will be determined in accordance with a set scale based on DAC score (see Appendix B).
- ✓ Additional subsidization in the form of loan principal forgiveness will be applied to the SRF portion of eligible <u>construction costs.</u>
- Priority funding for all available Base Cap Grants and BIL GS LF will be awarded based on total project priority points and DAC score, with consideration given to compliance status and date of loan execution.

B. SRF Program Overview

SRF PROGRAM ADMINISTRATION

The unique partnership between the Iowa Department of Natural Resources (DNR) and the Iowa Finance Authority (IFA) is the foundation for the success of the SRF programs. These agencies work together to deliver streamlined programs and good customer service:

- DNR Administers the environmental, permitting, and regulatory compliance aspects of the program as well as project level approval, eligibility and compliance.
- IFA Administers the financial aspects of the program including fund management, bond issuance for state match and leveraging, loan approval, disbursement, and servicing.

INTENDED USE PLANS

The State of Iowa IUP for the DWSRF is prepared annually in accordance with the provisions of section 1452 of the SDWA, 40 CFR Part 35 and Iowa Code Sections 455B.291-455B.299 and 567 Iowa Administrative Code (IAC) Chapter 44.

The IUP is developed annually in June and updated quarterly in September, December, and March (or more often as needed). This IUP covers activities during the SFY 2025, July 1, 2024 through June 30, 2025.

The IUP identifies the intended use of funds available to the SRF, the program's goals, information on the types of activities to be supported, assurances and specific proposals on the manner by which the State intends to meet the requirements of the Operating Agreement with the U.S. Environmental Protection Agency (EPA), sources and uses of

funds, criteria and method for distribution of funds, the loan rates, terms, and fees for the fiscal year, and includes a ranked listing of projects to be funded.

The IUP and PPL are submitted to the EPA as part of the application for a capitalization grant. The IUP and PPL are reviewed and approved quarterly by the Iowa Environmental Protection Commission (EPC). Federal and state law requires, and Iowa welcomes, public participation in the development of the IUP.

METHOD OF AMENDMENT OF THE INTENDED USE PLAN

The Iowa SRF Program will follow this IUP in administering DWSRF funds in SFY 2025. Any revisions of the goals, policies and method of distribution of funds shall be addressed by a revision of the IUP, including public participation. Minor adjustments in funding schedules and Ioan amounts are allowed without public notification by the procedures of this IUP and state rules for administration of the DWSRF. Public notice of amendments will be made if borrowers are added to or removed from the PPL.

PUBLIC REVIEW AND COMMENTS

(See Appendix H - Public Review and Comments Received)

The SRF Program accepts new IUP applications quarterly by the first business day in March, June, September, and December¹. The DRAFT IUP and PPL are updated and available to the public for review about 60 days after the quarterly IUP application deadline. The IUP is posted on the DWSRF Program webpage of the SRF Program's website (<u>www.iowasrf.com</u>) and public comments are accepted for up to 30 days following the posting at <u>srf-pc@dnr.iowa.gov</u>.

Public Hearings are typically scheduled on the final Thursday of the months of May, August, November and February to highlight changes from the previous quarter, when applicable, and to collect public comments. Information on how to participate in the public hearing is provided through listservs and on the SRF website. A final draft version of the IUP, including all comments and SRF responses to the comments received, will be posted as part of the EPC Meeting and Agenda on the EPC webpage on the DNR's website².

An open forum client contact group meeting will be held on the Thursday prior to each EPC meeting to discuss agenda items. The IUP is approved quarterly by the EPC at regularly scheduled EPC meetings typically held the third Tuesday of the months of June, September, December and March. EPC meetings are open to the public, providing a final opportunity for public comment on the IUP.

All of the opportunities mentioned above are open to the public. Meetings and hearing information are posted on the Media Center³ and IUP Public Hearings⁴ pages of the <u>SRF website</u>, and announced through agency-managed listservs. Public comments are accepted at <u>srf-pc@dnr.iowa.gov</u>.

PROJECT PRIORITY LIST (PPL)

Administration of the DWSRF Program includes developing a priority list of projects to receive loan assistance, in accordance with DNR rules 567 IAC Chapter 44 (455B). Attachment 1 constitutes the DWSRF PPL and is included as a separate, sortable Excel file. This PPL will be amended quarterly during SFY 2025 and includes projects funded by both DWSRF Base and BIL Funds.

The PPL is a list of projects currently requesting funding from the SRF. This list provides the DWSRF Program with a projection of loan funding assistance needed for applications. Priority order is determined by point source rating criteria defined in 567 IAC Chapter 44 (455B). More information on priority ranking is available in

¹ Drinking Water Program page of <u>https://www.iowasrf.com/</u>

² <u>https://www.iowadnr.gov/About-DNR/Boards-Commissions/Environmental-Protection-EPC</u>

³ <u>https://www.iowasrf.com/media-center/</u>

⁴ <u>https://www.iowasrf.com/intended-use-plan-public-hearings/</u>

Appendix C - Project Ranking Criteria. Projects are listed on the PPL in ranking order by the IUP year and quarter the application was received. Planning and Design loan applications are not ranked.

Pursuant to Section 1452 of the SDWA and 40 CFR Part 35, the PPL includes the following required items: name of the public water supply (PWS) system, project description, the population of the system's service area, the priority assigned to the project, projected amount of eligible assistance, and type of assistance. The PPL may also include the SRF project number, project status or DAC score.

The PPL (Attachment 1) includes the following project categories for funding during SFY 2025:

- **Planning and Design Loans.** These are loan requests that cover planning and engineering costs related to the design of an eligible DWSRF project and the development of a Preliminary Engineering Report (PER).
- **New Infrastructure Projects.** Projects are added to the PPL only after a complete IUP application is received, the project has passed a preliminary review of eligibility, and the project is scored.
- **Unfunded Prior Years' Infrastructure Projects.** These are loan requests remaining on the PPL from previous years' IUPs. It is Iowa's intention to make DWSRF loans to these projects during SFY 2025 if they are ready for a binding loan commitment.
- Segments of Previously Funded Infrastructure Projects. Subsequent segments of a project which have previously received funding priority or assistance will be placed on the PPL and may carry over their original priority point total from the previous year.
- **Supplemental Financing.** Supplemental financing provides additional funds for projects listed in previously approved IUPs. These funds will be used to cover cost overruns on previously approved scopes of work and are added to the IUP as they are requested.

Fundable projects are further identified as "R - ready for loan" (indicating that the construction permit and environmental review have been completed), "P - in planning" and "L - loan signed." PFAS and LSL projects will be identified as "C - contingency status" (indicating that the project has not yet met all eligibility criteria to receive a specific funding source-see SFY 2025 Program Activities to be Supported) until all funding criteria have been met.

If a project on the approved IUP list is not going to proceed or will not be utilizing SRF funds, the applicant should notify the SRF in writing that they wish to withdraw the IUP application from the PPL. For the purpose of program planning, applicants with projects on the PPL for longer than 3 years will be required to evaluate their original IUP application to determine if the scope and cost of the project are still accurate and if they intend to proceed with the project. Applicants will be asked to provide an updated project schedule, scope and cost, as necessary. A notification may be sent to the SRF applicant that their project may be dropped if adequate progress toward a binding loan commitment is not demonstrated within six months following the notice. If a project is withdrawn or dropped from the PPL, the applicant may reapply when the project is ready to move ahead.

Project Scope. The scope of the project must be outlined in the IUP application and in the PER.

Scope Changes. Significant changes in scope may cause delays if additional work is required by the project manager or environmental review specialist. Changes to the scope are allowed <u>prior to executing an SRF loan</u>. Once a loan is signed, only minor changes to the scope are allowed and only if the changes do not require additional public bidding, technical or environmental review.

TYPES OF FINANCIAL ASSISTANCE

(See Appendix D - Interest Rates, Fees and Loan Terms) The Iowa DWSRF Program provides low-interest financing through direct loans.

Direct Loans - DWSRF funds are used to purchase municipal bond debt, secured by utility system revenues or a general obligation pledge.

Direct Loans for *Planning & Design* are available to eligible public water supply systems to cover engineering and project development costs such as testing and scoping, preparing PERs, and project specifications that are directly related to the development of an eligible SRF drinking water project.

Current interest rates and fees are established in the IUP in Appendix D- Interest Rates, Fees and Loans and are published on the Loan Interest Rates⁵ page of the SRF website.

LF criteria is established in the IUP in Appendix B - Additional Subsidization. Recipients of LF are publicly announced through listservs, news releases and published in the annual report.

CO-FUNDING

The SRF strives to assist communities with the most affordable financing for their water quality projects. SRF funding can be combined with several other funding sources to make costly infrastructure projects possible. Joint funding with other funding agencies is crucial to making drinking water infrastructure projects affordable for some communities.

Other state and federal funding sources may have funding requirements in addition to those required under the SRF Program. When projects are co-funded, borrowers should be aware that projects may become subject to compliance with other federal funding requirements that are not necessarily required by the SRF Program. Examples include, but may not be limited to, the Single Audit Act or Build America, Buy America (BABA) Act.

The Iowa SRF Program is committed to coordinating with other funding agencies to simplify the process of co-funding and to find an affordable solution to drinking water needs.

EMERGENCY FUNDING

A Memorandum of Understanding (MOU) between EPA and the Federal Emergency Management Agency (FEMA) provides a framework for SRF programs to assist and collaborate with FEMA disaster assistance grant programs. The Iowa SRF Program will work with communities on a case-by-case basis to provide assistance addressing public health threats related to drinking water and wastewater resulting from a disaster. Some of the ways the SRF can help following a disaster include:

Use SRF loans as match for FEMA grants. FEMA funds will generally pay for a percentage of the repair or replacement costs for public water and wastewater systems damaged by natural disasters or projects to prevent or mitigate future disasters. The SRF can be used to finance the amount not covered by FEMA.

Use SRF funds as short-term loans to be repaid with FEMA grants. There may be times when a public facility has been approved for a FEMA grant but there is a delay in receiving the funds. In those situations, when all program requirements are met, an SRF loan may be used to finance the repairs and then be repaid with FEMA money. Emergency loans meeting these conditions may be executed and then reported in the next quarterly IUP update.

APPLICATION PROCESS

Planning & Design Projects: Applications are available on the SRF website⁶ and are submitted to IFA's SRF Program Staff at <u>waterquality@iowafinance.com</u>.

• New applications for **Planning & Design** will be accepted on a quarterly basis the first working day of the months of April, July, October and January.

Infrastructure Construction Projects: IUP applications are available on the SRF website⁷ and are submitted to <u>srf-iup@dnr.iowa.gov</u>.

• New applications for **infrastructure construction projects** will be accepted on a quarterly basis the first working day of the months of March, June, September and December.

⁵ <u>https://www.iowasrf.com/loan-interest-rates/</u>

⁶ Planning & Design Loan Program page of <u>https://www.iowasrf.com/planning-and-design-loans/</u>

⁷ Drinking Water Loan Program page <u>https://www.iowasrf.com/drinking-water-loan-program/</u>

 Project applications eligible for SRF funding under the BIL General Supplemental, BIL LSL, and BIL PFAS/EC Fund will use the DWSRF IUP application and follow the same quarterly IUP application cycle as the DWSRF Base Program. Additional application information may be required for projects applying for BIL Funds. The SRF Program will provide additional application materials for BIL Funds directly to applicants, as applicable, and application materials will be available on the SRF website⁸.

C. SFY 2025 DWSRF Program Goals

SHORT TERM GOALS

Goal: Apply for all available Federal Fiscal Year (FFY) 2024 Base and BIL Capitalization Grants.

Goal: Commit loan funds to as many recipients as possible in accordance with the state priority rating system, the IUP, staff resources, and available funding, to assist in the construction of projects that protect human health through the delivery of safe drinking water.

Goal: Update internal tracking systems and software to assist with streamlining and improving processes necessary to co-administer the DWSRF Program.

Goal: Update marketing materials, program resources and website to better facilitate communication and outreach with customers and to provide clear, concise and readily accessible program information and guidance.

Goal: Assign/reallocate LF funds from previous capitalization grants to fulfill additional subsidization requirements.

Goal: Continue the partnership with Environmental Finance Center's (EFC) Technical Assistance (TA) resources to assist the Iowa SRF Program and DAC borrowers.

Goal: Continue implementing the state's oversight program for American Iron and Steel (AIS) requirements and Build American, Buy America (BABA) requirements; and in cooperation with co-funding sources, as needed.

LONG TERM GOALS

Goal: Endeavor to make the SRF Program the first choice for Iowa communities to finance a water infrastructure project.

Goal: Work with other state and federal agencies to coordinate water infrastructure funding.

Goal: Maintain mechanisms for funding the on-going administration of the program that will assist PWS in achieving compliance with public health objectives of the SDWA.

Goal: Maintain the long-term financial integrity of the DWSRF Program by managing its assets to realize a rate of return that will sustain the DWSRF Loan Program in perpetuity.

Goal: Apply program requirements that are simple and understandable and do not add unnecessary burdens to applicants or recipients.

D. SFY 2025 Program Activities to be Supported

The principal objective of the DWSRF is to facilitate compliance with national primary drinking water regulations or otherwise significantly advance the public health protection objectives of the SDWA. State SRF Programs are required to give priority for the use of DWSRF project funds to:

- Address the most serious risks to human health
- Ensure compliance with the requirements of the SDWA
- Assist systems most in need on a per household basis according to state affordability criteria

⁸ https://www.iowasrf.com/bipartisan-infrastructure-law/

States also have the option to take up to 31% of their capitalization grant for set-asides. Set-asides can fund state programs, technical assistance and training for water utilities, and other activities that support achieving the public health protection objectives of the SDWA.⁹ 2025 Set-Aside Uses provides further details on Iowa's intended use of set-aside funds during SFY 2025.

DWSRF BASE PROGRAM

Allotments for the FFY 2024 EPA Capitalization Grants (Cap Grants) have been determined and the Iowa SRF Program will apply for and/or receive FFY 2024 DWSRF Base Program Funding during the SFY 2025.

FFY	Funding Source	Allocation Amount*
2024	DWSRF Base Cap Grant	\$7,007,000

*This award amount is anticipated to be received by SFY 2025 but has not been received as of the publication of this DRAFT IUP

WATER INFRASTRUCTURE PROJECTS

<u>Eligible Borrowers</u>: Publicly and privately-owned community water systems and nonprofit non-community water systems are eligible for funding under the DWSRF program.

<u>Eligible Activities</u>: Eligible projects include the installation, upgrade, or replacement of treatment facilities, finished water storage facilities, transmission and distribution systems, and water system consolidation/regionalization.¹⁰ Eligibility guidelines are available in the DWSRF Eligibility Handbook.¹¹

<u>Special Conditions</u>: Projects selected as equivalency will comply with the federal requirements described in E. Financial Administration of this IUP.

DWSRF BIL PROGRAMS

The IIJA, also known as the BIL, provides DWSRF programs with three additional capitalization grants annually through FFY 2026. Allotments for the FFY 2024 EPA capitalization grants have been determined and the Iowa SRF Program will apply for and/or receive FFY 2023 and 2024 BIL Funding during the SFY 2025.

Due to BIL funding requirements, projects being financed with BIL PFAS/EC and General Supplemental funding must enter into a loan assistance agreement within one year of becoming eligible for the funds. BIL LSL Replacement projects must enter into a loan assistance agreement within 2 years of becoming eligible for the funds. The DWSRF staff may bypass projects that have not signed a loan obligation within these time limits. If an eligible project is bypassed, the applicant may be reconsidered when the project is ready to move ahead, as funding is available, or may be financed through DWSRF Base Funds.

DWSRF BIL GENERAL SUPPLEMENTAL (GS) FUNDS

Eligibility. Eligible borrowers and eligible activities for BIL GS Funds are the same as the DWSRF Base Program.

<u>Special Conditions</u>: Projects selected as equivalency will comply with the federal requirements described in E. Financial Administration of this IUP and BIL Signage requirements described in Appendix G – Federal Assurances, Certifications and Proposals.

Projects receiving <u>additional subsidization</u> from this fund will also comply with BIL Signage requirements described in Appendix G - Federal Assurances, Certifications and Proposals.

⁹ <u>https://www.epa.gov/dwsrf/how-drinking-water-state-revolving-fund-works#DWSRF%20Set-Asides</u>

¹⁰ <u>https://www.epa.gov/dwsrf/dwsrf-program-overview-epa-816-f-18-001</u>

¹¹ <u>https://www.epa.gov/dwsrf/drinking-water-state-revolving-fund-eligibility-handbook</u>

FFY	Funding Source	Allocation Amount*
2024	DWSRF BIL General Supplemental Grant	\$34,558,000

*This award amount is anticipated to be applied for and received by SFY 2025 but has not been received as of the publication of this DRAFT IUP

DWSRF PFAS/EMERGING CONTAMINANTS (EC) FUND

<u>Eligible Borrowers.</u> Both publicly and privately-owned community water systems and nonprofit non-community water systems are eligible for funding under the DWSRF program. At least 25% of the funds will be awarded to DAC or PWSs fewer than 25,000 people.

<u>Eligibility Activities</u>. For a project or activity to be eligible under this funding source, it must be otherwise DWSRF eligible, and the <u>primary purpose</u> must be to address EC in drinking water. Any contaminant on EPA's Contaminant Candidate Lists 1-5 are eligible, however, priority for funding will be given to projects addressing perfluoroalkyl and polyfluoroalkyl substances (PFAS) based on the April 2024 final PFAS National Primary Drinking Water Regulation.¹²

<u>Special Conditions</u>: Projects being funded with BIL PFAS/EC are all considered equivalency projects and will comply with the federal requirements described in E. Financial Administration of this IUP and BIL Signage requirements described in Appendix G - Federal Assurances, Certifications and Proposals.

FFY	Funding Source	Allocation Amount
2023	DWSRF BIL PFAS/EC	\$12,565,000*
2024	DWSRF BIL PFAS/EC	\$11,487,000**

*This award amount includes the FFY 2023 CWSRF PFAS/EC partial transfer amount of \$1,078,000 **This award amount is anticipated to be applied for and/or received during SFY 2025 but has not been received as of the publication of this DRAFT IUP

The Iowa SRF Program requested, at the time of application in SFY 2024, that a portion of the FFY 2023 CWSRF BIL PFAS/EC allocation, totaling \$1,078,000, be transferred to the DWSRF BIL PFAS/EC fund. These transferred funds are expected to be received and available for DW PFAS/EC projects during SFY 2025.

The Iowa DWSRF Program reserves the right to request transfer of the unobligated portions of this Cap Grant to the Clean Water State Revolving Fund (CWSRF) BIL PFAS/EC Fund.

DWSRF BIL LSL REPLACEMENT FUND

<u>Eligible Borrowers.</u> Both publicly and privately-owned community water supply systems and nonprofit non-community water systems are eligible for funding under the DWSRF program. LSLs can be system-owned or customer-owned.

BIL LSL funding will be offered to borrowers as a combination of additional subsidization (LF) and loans. Special loan interest rates and terms may be offered for LSL projects (see Appendix D - Interest Rates, Fees and Loan Terms). LF eligibility for LSL projects will be determined by the disadvantaged status of the community where the water system is located. If the community is a DAC community, all of the addresses within the service area will be considered disadvantaged for LF eligibility. For non-DAC communities, the program will evaluate the disadvantaged status of individual addresses for LF eligibility. Addresses must be located within a Census tract that scores between 11-20 to be considered disadvantaged and in order for those construction costs to be eligible for LF. *If there is only one census tract covering the service area, borrowers will use the Service Area-Based SA Tool to determine disadvantaged census tracts.* See Appendix A - Disadvantaged Communities (DAC) and Appendix B - Additional Subsidization for more information.

¹² EPA's webpage for the final regulation at <u>https://www.epa.gov/sdwa/and-polyfluoroalkyl-substances-pfas</u>

<u>Eligible Activities</u>. For a project or activity to be eligible under this funding source, it must be otherwise DWSRF eligible, and the <u>primary purpose</u> must be a LSL replacement project or associated activity directly connected to the identification, planning, design, and replacement of LSLs. LSL Replacement includes:

- Either LSL or galvanized service lines that are or were ever located downstream of LSL
- The entire LSL, including private portion (but not interior plumbing)
- Standalone or connected lead goosenecks, pigtails and connectors

<u>Application Process.</u> In order to be listed on the PPL, application packets must include, at minimum:

1. Intended Use Plan Application

- An overall project description, including a proposed timeline for the replacement work can reasonably be replaced in 2-3 years;
- The location of LSL to be replaced, listed by specific addresses; and
- Budget estimate

2. Environmental Review Checklist

3. Viability Assessment

4. PER/Lead Service Line Replacement Plan

Projects will be given a "C-contingency" status on the PPL until they have met all funding criteria described below.

Funding Criteria

An approved *LSL Replacement Project Plan* is required to receive BIL LSL funding. Although a PER is acceptable, the Project Plan for LSL Replacement does not need to be covered by an engineer's completed Iowa certification block with stamp, signature, and date. If a PER is submitted, it will need to include the same information needed in an *LSL Replacement Project Plan*.

Requirements for Project Plans for LSL Replacement can be found on the BIL Program Information page of the SRF website¹³ or the DNR's DWSRF webpage.¹⁴

After a DNR Water Supply Engineering project manager has reviewed and ensured the plan is complete, an approval letter will be issued. <u>Funding commitments *for the BIL LSL Fund* and *LF obligations* will be issued to applicants only after the LSL Project Plan is approved. Funds will be disbursed on a first ready, first-funded basis until all available funding is obligated.</u>

<u>Environmental Review (ER).</u> Construction activities cannot begin at any address until that address has received an ER clearance. Each address on the LSL replacement project list will be cleared through the ER process. LSL projects listed on the PPL will begin working with an SRF ER Specialist to complete the ER Checklist and submit additional information and maps, as needed, per project. ER clearances may "group" like-addresses together based on historical or architectural significance and multiple ER clearances may be issued for each project application.

<u>Special Conditions.</u> Projects being funded with BIL LSL are all considered equivalency projects and will comply with the federal requirements described in E. Financial Administration of this IUP.-and BIL Signage requirements described in Appendix G - Federal Assurances, Certifications and Proposals.

Projects may be required to include specific contractual language in their bid packages regarding construction guidelines when conducting LSL replacements and/or monitoring of an identified historic place.

FFY	Funding Source	Allocation Amount
2023	DWSRF BIL LSL Replacement	\$29,319,000*
2024	DWSRF BIL LSL Replacement	\$30,066,000*

¹³ LSL Replacement Plan Requirements <u>https://www.iowasrf.com/bipartisan-infrastructure-law/</u>

¹⁴ <u>https://www.iowadnr.gov/Environmental-Protection/Water-Quality/Water-Supply-Engineering/State-Revolving-Loan-Fund</u>

*This award amount is anticipated to be applied for and/or received during SFY 2025 but has not been received as of the publication of this DRAFT IUP

lowa intends to apply for these funds once adequate projects are identified.

E. Financial Administration

RATES, FEES AND LOAN TERMS & CONDITIONS

(See Appendix D - Interest Rates, Fees and Loan Terms)

PROJECT READINESS FOR LOAN APPLICATION

SRF applicants are required to comply with Iowa public bidding law in order to receive funding through the DWSRF Program. Applicants must demonstrate compliance through an opinion of legal counsel. A sample "Form of SRF Construction Bidding Opinion" is available on the SRF website.¹⁵ <u>Applicants are encouraged to include this opinion</u> <u>letter when submitting bid documentation to SRF.</u>

SRF Notice of Funding Eligibility (NOFE) Letters will be issued *only after* the following program requirements are complete:

- Construction Permit(s) issued by DNR Project Manager for all project phases to be funded by the SRF loan
- Environmental Clearance issued by SRF ER Staff
- Project Bid and Bid Documents (including signed SRF Front-End Documents) submitted to DNR

<u>Construction Loan Applications will not be accepted until the SRF NOFE Letter(s) are issued by the SRF Project</u> <u>Compliance Specialist.</u>

If the SRF NOFE Letter is issued <u>contingent upon</u> the receipt of a construction bidding legal opinion, an SRF Construction Loan Application <u>will not be considered "complete" until the applicant submits an opinion of legal</u> <u>counsel certifying compliance with Iowa public bidding law</u>, therefore *releasing* the contingency on the NOFE.

Prior to Approving a Construction Loan:

A complete SRF Construction application includes the following: NOFE, construction bidding legal opinion, proforma, and proof of rate ordinance adoption. When the complete SRF construction loan application is accepted, the loan will be considered for IFA Board approval. Once the board approves the loan, the 90-day lock will be in effect.

- For revenue-backed loans, submit a pro-forma cash flow analysis prepared by a registered Municipal Advisor identifying all outstanding parity obligations and detailing the revenues, expenses, outstanding debt, and debt coverage ratios for the system. At a minimum, the pro-forma should show financial information based on actuals for the past two years, the current year, and projections for the next two years.
- If user rates must be increased to meet the loan's debt coverage requirements, provide documentation that action has been taken to implement the recommendation of the Municipal Advisor (adopted rate ordinance, public hearing notice, etc.).

DISADVANTAGED COMMUNITIES

(See Appendix A - Disadvantaged Communities (DAC))

The SDWA defines DAC as the entire service area of a PWS that meets affordability criteria established by the State after public review and comment. In SFY 2023, a SA Tool was developed to include a more comprehensive range of metrics by which communities are evaluated for DAC status. In SFY 2024, the metrics behind the SA Tool were refined to improve desired outcomes and comply with existing federal statute while still including social, economic and demographic information that may indicate a lack of access to affordable clean water and safe drinking water.

The SA Tool and the metrics are discussed in Appendix A - Disadvantaged Communities (DAC), and they define the affordability criteria that will be used to evaluate the DAC status of a borrower for the purpose of SRF LF eligibility. The

¹⁵ Under "Program Information" on the Documents and Guides page <u>https://www.iowasrf.com/documents-and-guides/</u>

SA Tool is updated with new census data each year and will become effective, with the IUP, on the first day the state fiscal year. Applicants will use the SA Tool in effect for the state fiscal year of their project application to determine DAC score. *DAC determinations are made at the time of IUP application. Once a DAC score is assigned to a project, it will not change for that project.*

ADDITIONAL SUBSIDIZATION

(See Appendix B - Additional Subsidization)

Iowa applies additional subsidization in the form of LF. Appendix B - Additional Subsidization, identifies the available funding and the criteria used to determine projects and borrowers eligible to receive additional subsidization. **Criteria for additional subsidization is established for each Cap Grant.** At the end of each fiscal year, unassigned or reallocated LF may remain available in subsequent years in accordance with its original criteria, or may be combined with the funds made available in accordance with the new Cap Grant criteria.

EQUIVALENCY

An *Equivalency Project* is a treatment works project that is constructed, in whole or in part, with funds equaling the amount of a federal capitalization grant awarded to a state. The Iowa DWSRF Program must designate a project or group of projects with Ioan amounts totaling the amount of each Cap Grant received, to comply with all federal funding requirements applicable to that Cap Grant.

Projects assigned as equivalency for SRF capitalization grants will have to comply with the following Federal requirements:

- Disadvantaged Business Enterprise¹⁶
- Single Audit Act
- Federal Funding Accountability and Transparency Act (FFATA) reporting
- EPA signage requirements
- BABA (FFY 2022 and all future capitalization grants)¹⁷
- Federal environmental and socioeconomic cross-cutters¹⁸

See Appendix G - Federal Assurances, Certifications and Proposals for program compliance requirements.

Project Selection for Equivalency. The Iowa SRF Program intends to select projects for equivalency that will impose the least amount of administrative or financial burden on a borrower. Because it is unknown which projects listed on the PPL will execute loan agreements, the SRF will coordinate with borrowers during project planning to identify and assign projects for equivalency. The final equivalency loans selected will be listed in the annual report.

CRITERIA AND METHOD FOR DISTRIBUTION OF FUNDS

The cash draw procedure used is the direct loan method. The Iowa DWSRF Program uses its Equity Fund to originate loans. When enough loans have been made, the DWSRF Program issues bonds and uses the bond proceeds to replenish the Equity Fund. Iowa's bonds are cross-collateralized across both the Clean Water and Drinking Water SRF accounts, in a manner consistent with state and federal laws. State match bonds are issued along with leveraged bond issues for greater cost effectiveness. State match proceeds are fully disbursed prior to drawing Cap Grant funds. The Cap Grant funds will be drawn at a 100% proportionality ratio. Iowa expects to fully disburse the loan portion of the FFY2024 DWSRF Base Capitalization Grant, FFY2024 BIL General Supplemental Fund, the FFY2022 and FFY 2023 BIL LSL Fund and FFY 2022 and FFY 2023 BIL PFAS/EC during the program year.

Allocation of Funds Among Projects. All projects listed in the DWSRF PPL (Attachment 1) may be funded from the DWSRF subject to available funds.

The following approach was used to develop Iowa's proposed distribution of DWSRF funds:

 ¹⁶ <u>https://www.epa.gov/grants/disadvantaged-business-enterprise-program-under-epa-assistance-agreements-dbe-program</u>
 ¹⁷ https://www.epa.gov/cwsrf/build-america-buy-america-baba

¹⁸ https://www.epa.gov/grants/epa-subaward-cross-cutter-requirements

- 1. Analysis of the priority of communities applying and financial assistance needed;
- 2. Identification of the sources and spending limits of available funds;
- 3. Allocation of funds among projects;
- 4. Development of a payment schedule which will provide for making timely binding commitments to the projects selected for DWSRF assistance; and
- 5. Development of a disbursement schedule to reimburse the project costs as incurred.

Allocation of funds to eligible projects was based on a four-step process:

- 1. The amount of financial assistance needed for each application was estimated.
- 2. The sources and allowable uses of all DWSRF funds were identified.
- 3. The DWSRF funds were allocated among the projects, consistent with the amount available and the financial assistance needed.

Priority of Communities and Financial Assistance Needed. The state's priority rating system used to establish priorities for loan assistance is described in Appendix C – Priority Ranking Criteria.

Capitalization Grant Requirements. Cap Grants include requirements for minimum and maximum percentages of the funds to be allocated for additional subsidization and/or green project reserve (GPR). Iowa will identify projects meeting eligibility criteria during SFY 2025 and will report assignments of these funds in the annual report.

FUNDING SOURCES AND USES

(See Appendix E – Estimated Sources and Use)

During SFY 2025, the Iowa SRF Program will apply for and/or receive the following capitalization grants and amounts:

FFY	Funding Source	Allocation Amount*
2023	DWSRF BIL PFAS/EC	\$12,565,000
2023	DWSRF BIL LSL Replacement	\$29,319,000
2024	DWSRF Base Cap Grant	\$7,007,000
2024	DWSRF BIL GS Grant	\$34,558,000
2024	DWSRF BIL PFAS/EC	\$11,487,000
2024	DWSRF BIL LSL Replacement	\$30,066,000

*This amount includes \$1,078,000 transferred from FFY 2023 CWSRF BIL PFAS/EC.

Appendix E – Estimated Sources and Use illustrates potential sources and uses of funds in the DWSRF for SFY 2025. As shown, all pending loan requests and program administration needs can be funded. To account for the fact that projects draw their funding at different intervals, Iowa SRF frequently analyzes program cash flows to ensure adequate funding is available. Appendix E - Sources and Uses will be updated, as appropriate, to provide an ongoing view of the financial plan for meeting loan requests.

Current and Projected Financial Capacity of the DWSRF. The leveraging capacity of the DWSRF is robust due to the maturity of the fund and the current loan portfolio. SRF staff has analyzed the future financial capacity of the DWSRF considering the discussion over water quality standards and other future drinking water needs. Assuming that Iowa SRF continues receiving Cap Grants, and providing at least 26% of the Cap Grant as LF, *it is estimated that the DWSRF could loan an average of approximately \$100 million per year over the next 10 years, or a total of \$1.0 billion.* These figures would increase with an increase in interest rates.

STATE MATCH

(See Appendix F - State Match) The Iowa SRF Program issues bonds for state match.

BONDS

Iowa's SRF program issues bonds as needed. These bond issues typically include the anticipated state match for the next federal Cap Grants.

SWIFIA

The Iowa SRF program was invited to apply for a loan through EPA's Water Infrastructure Finance and Innovation Act (WIFIA). The SRF Program is in the process of working through the underwriting process; the timeline for closing the loan is yet to be determined.

TRANSFERS BETWEEN FUNDS

The Iowa DWSRF reserves the right to transfer 33% of the amount of the Clean Water capitalization grants from the Water Pollution Control Revolving Fund to the Public Water Supply Loan Fund in the future. The transferred funds will not be federal funds and will come from either bond proceeds, investment earnings, or recycled funds. This would help the DWSRF Program to meet loan demands in the future and should not impact the ability for the CWSRF to fund demand for projects.

PLAN FOR EFFICIENT AND TIMELY USE OF DWSRF FUNDS

The Iowa DWSRF has a robust and sustained demand for Ioans and it uses Federal Cap Grant funds as expeditiously as possible. After SRF bonds are issued, state match funds are spent first, prior to drawing Cap Grant funds. The Cap Grant funds will be drawn at a 100% proportionality ratio. Loan disbursements requests are processed on a weekly basis. In SFY 2024, the program has disbursed an average of approximately \$6.6 million per month (10 months, through April 2024). With a return of \$3.00 for every dollar of federal investment, Iowa's DWSRF is an efficient and effective delivery mechanism for water infrastructure funding.

OTHER PROGRAM USES

ADMINISTRATIVE ACCOUNTS

DWSRF administration expenses include the work of drinking water engineering section project managers, SRF Environmental Review Specialists, SRF Project Compliance Specialist, program coordinators, program admin, program managers, financial officers and loan coordinators. It also covers expenses for financial and legal advisors. These program expenses will first be paid out of administrative set-aside and Program Income; and then Non-Program Income will be used once Program Income has been fully expended.

There are three distinct funding sources for DWSRF administrative expenses: Cap Grant administrative set-aside, loan initiation fees, and loan servicing fees.

DWSRF Cap Grant Administrative Set-Aside. A total of 4% of the cumulative amount of federal Cap Grants received may be used for program administration. Planned expenses are discussed in Section F. 2025 Set-Aside Uses.

<u>Program Income</u>. A 0.50% **Ioan initiation fee** is charged on new DWSRF construction loans which is included in the Ioan principal. Iowa uses the initiation fee receipts for administration of the DWSRF Program. A portion of these funds will be used in SFY 2025 for program administration, and the remainder will be reserved for future administrative expenses. Income is earned throughout the fiscal year by funds received from Ioan initiation fees as described in Appendix D – Interest Rates, Fees, and Loan Terms.

Loan initiation fees will not be assessed on loans to DAC receiving SRF LF.

Non-Program Income. An **annual servicing fee** of 0.25% is charged on the outstanding principal of DWSRF construction loans. Iowa uses servicing fees collected while the Cap Grant is open for administration of the DWSRF Program. Servicing fee receipts collected after the Cap Grant is closed are used for other purposes under SDWA Section 1452 or reserved for future administrative expenses. Income is earned throughout the fiscal year by funds received from loan servicing fees as described in Appendix D – Interest Rates, Fees, and Loan Terms.

A portion of the non-program income funds may be used in SFY 2025 to fund some of the activities completed under the State Program Management set-aside. A portion of these funds may also be used in SFY 2025 toward Drinking Water Laboratory Certification and Capacity Development initiatives. Planned expenses are further discussed in Section F. 2025 Set-Aside Uses.

SENIOR ENVIRONMENTAL EMPLOYEE (SEE) SALARY FUNDS DEDUCTED FROM CAPITALIZATION GRANT

The DWSRF Program will not withhold any funding from FFY 2023 DWSRF Base Cap Grant application for the SEE Program but may seek to fill positions under this program during SFY 2025. These positions are filled by EPA Region 7 and assigned to the DNR's Drinking Water Engineering section to provide technical and administrative assistance to the DWSRF projects and program. The SEE enrollees help provide staffing at DNR to maintain the DWSRF program and keep up with the increasing DWSRF project technical and administrative work-load. Authorized under the Environmental Programs Assistance Act of 1984 (PL 98- 313), the SEE program is intended "to utilize the talents of older Americans in programs authorized by other provisions of law administered by the Administrator in providing technical assistance to Federal, State, and local environmental agencies for projects of pollution prevention, abatement, and control."

REFINANCE OF EXISTING LOANS

Central Iowa Water Works ("CIWW"), a regional water system and joint cooperative of the State of Iowa, was created in April 2024 pursuant to a 28E/28F Agreement (the "28E Agreement") among twelve Des Moines area communities and/or utility systems:

City of Ankeny	City of Clive	Des Moines Water Works*
City of Grimes*	City of Johnston	City of Norwalk
City of Polk City	Urbandale Water Utility	Warren Water District
City of Waukee	West Des Moines Water Works*	Xenia Rural Water District

* Owns water production assets that will transfer to CIWW

CIWW is responsible for drinking water treatment, water system planning, and the wholesale delivery of water across the Des Moines metro. CIWW will be the exclusive water provider to the participating members, who will each retain control over water distribution, storage, and customer service within their service area.

Ownership of certain water production-related assets will be transferred to CIWW on January 1, 2025. Pursuant to the 28E Agreement, CIWW will also assume liabilities related to outstanding loan and disbursement agreements that financed such assets between the SRF Program and Des Moines Water Works (DMWW), West Des Water Works (WDMWW) and the City of Grimes. These entities previously borrowed funds from the DWSRF Program to finance drinking water projects at their facilities. The following table is a summary of the refinancing activities. The refinanced loans are subject to an initiation fee but no changes will be made to the loans' interest rates.

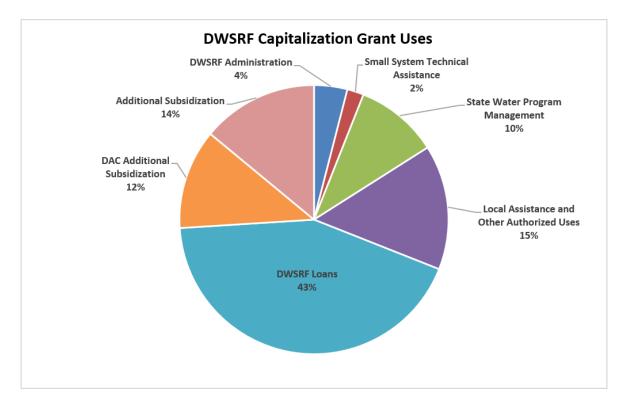
Original Borrower	Loan ID Paid Off	Par Amount*	New Borrower	Loan Type
Grimes	D0276R	\$1,157,064.99	CIWW	Tax-Exempt Construction Loan
WDMWW	D0389R	\$2,359,281.61	CIWW	Tax-Exempt Construction Loan
Grimes	D0472R	\$3,272,316.38	CIWW	Tax-Exempt Construction Loan
Grimes	D0683R**	\$4,326,151.26	CIWW	Tax-Exempt Construction Loan
DMWW	D0741R	\$15,407,832.79	CIWW	Tax-Exempt Construction Loan
Grimes	D0378RT	\$399,499.84	CIWW	Taxable Construction Loan
Grimes	D0481RT	\$1,321,999.47	CIWW	Taxable Construction Loan
Grimes	D0504T	\$20,762,866.69	CIWW	Taxable Construction Loan
DMWW	D0670P	\$10,614,423.00	CIWW	Planning & Design Loan

*Par Amount: The face value of the bond equal to the sum of the remaining draws, loan balance, initiation fee, DSRF and the cost of issuance. **Partial Pay Off: Only the portion of the loan that originally financed water production elements can be transferred.

F. 2025 Set-Aside Uses

States are allowed to take or reserve set-aside amounts from each Federal Cap Grant for a number of activities that enhance the technical, financial, and managerial capacity of public water systems and protect sources of drinking water. The use of the set-asides as well as the loan program is intended to carry out lowa's goal of ensuring that the drinking water received by 92% of the population served by community water systems meets all applicable health-based drinking water standards through approaches including effective treatment and source water protection.

The amounts are subject to approval by EPA of program workplans. The DNR is following the SFY 2024 workplan and will transition to the SFY 2025 workplan during the fiscal year. Iowa plans to take or reserve set-side funds from the allowed amounts shown in the chart.



DNR has two options for addressing the amounts available each year in set-asides. Set-aside funds may be reserved for future use (except for the Local Assistance and Other Authorized Uses set-aside), in which case they would be deducted from a future Cap Grant when they are ready to be taken. Funds that are taken from an available Cap Grant must be applied to planned work efforts approved by EPA.

DNR has been using the set-asides and drawing upon reserved funds as needed to meet the needs for programs and efforts required by EPA that are critical for ensuring public health. Once the reserved amounts are expended, the amounts available for each set-aside will be limited to the percentage allowed out of each Cap Grant.

PLANNED EXPENSES

lowa intends to take the total amount authorized for each set-aside from the BIL General Supplemental Cap Grant and reserve authorized amounts from each of the DWSRF Base Program, BIL PFAS/EC Funds and BIL LSL Replacement Funds. Unused commitments are reserved for use in future years as necessary.

DWSRF Program Administration Set-Aside (4%).

Iowa intends to use this set-aside including loan administrative fees to pay the costs of administering the DWSRF Base, BIL GS, BIL LSL and PFAS/EC Funds including:

- Portfolio management, debt issuance, and financial, management, and legal consulting fees
- Loan underwriting

- Project review and prioritization
- Project management
- Technical assistance to borrowers
- AIS/BABA site inspections
- Database development and implementation
- Contract services for a continuous improvement facilitator
- Program marketing and coordination
- Drinking Water Infrastructure Needs Survey
- ER services*

*In order to keep **ER services** available for all applicants, the SRF Program may establish funding limitations per project for archaeological and/or architectural contracted services necessary to complete a project's ER. If funding limitations are implemented, the applicant will be responsible for all related costs in excess of the funding limit.

Small System Technical Assistance Set-Aside (2%). Iowa intends to use this set-aside to provide technical assistance to PWSs serving populations of less than 10,000.

Funds from this set-aside will be used this year to provide support for the operator certification program. This will include the administration and proctoring of examinations in all six regions of the state, provide training for new Grade A water system operators, and provide continuing education for existing Grade A water system operators. Grade A is the certification grade for the smallest PWS, with only disinfection treatment. Funds are also used by the Field Office water supply staff to provide technical assistance and compliance follow-up to small system operators.

Additional tasks may be added to the SFY 2025 Set-Aside Workplan to support initiatives specific to PFAS and/or LSL replacements.

State Program Support Set-Aside (10%). The primary uses of this set-aside are to assist with the administration of the Public Water Supply Supervision (PWSS) program, to review engineering documents for non-DWSRF construction projects, and to evaluate disinfection contact time determinations, approve corrosion control strategies, and make influenced groundwater determinations.

Other uses include:

- Updating the SDWIS database including support systems and provide compliance determinations and information technology database support
- Adopting rules and revisions to the IAC
- Field Office water supply staff conducting sanitary survey inspections at PWSs, as required by the SDWA.
- Create new electronic certification exams and PFAS Monitoring

Additional tasks may be added to the SFY 2025 Set-Aside Workplan to support initiatives specific to PFAS/EC and/or LSL replacements.

Other Authorized Activities Set-Aside (15%). The two primary uses of this set-aside are capacity development and source water protection (SWP).

Funds are budgeted for efforts related to developing technical, managerial, and financial capacity for Iowa's PWSs, including:

- Completion of sanitary surveys with the eight elements and providing direct capacity development technical assistance
- Training of inspectors in comprehensive performance evaluation protocols
- Provision of technical assistance related to capacity development through the area wide optimization program (AWOP)
- Contracts with five counties to complete sanitary surveys and conduct annual visits at transient noncommunity PWSs

• System-specific capacity development assistance by contractor, including promotion of asset management planning

Additional tasks may be added to the SFY 2025 Set-Aside Workplan to support initiatives specific to PFAS/EC and/or LSL replacements.

Funds are also budgeted for SWP activities including the following:

- Coordination and administration of the SWP program
- Development of SWP plans and review and assist with implementation of Best Management Practices
- Development of data for Phase 1 SWP assessments for all new systems and new wells at existing PWSs
- Technical assistance for well siting
- Maintenance of the Source Water Mapper and Tracker online database

Appendix A - Disadvantaged Communities (DAC)

The affordability criteria established in this IUP after public review and comment will be the criteria used to determine DAC status.¹⁹

For SFY 2025, applicants with a SA score of at least 11 points meet the affordability criteria of the DWSRF Program and are identified as a "Disadvantaged Community" for the Program purposes.

REVISED AFFORDABILITY CRITERIA USED TO DETERMINE DAC STATUS

The DWSRF Program historically focused on low-to-moderate income metrics to identify borrowers that would experience a significant hardship raising the revenue necessary to finance a drinking water project. In SFY 2023, the Iowa SRF Program began using an **SA Tool** with a broad range of metrics to evaluate a community or service area's underlying socioeconomic and demographic conditions in an effort to develop a more comprehensive definition of what it means to be DAC. This SA Tool provides a comprehensive analysis of factors that typically determine whether a community or service area is disadvantaged and can determine the affordability of water infrastructure projects.

The Iowa DWSRF Program will use the results of the SA Tool, or "Socioeconomic Assessment Score" to determine the disadvantaged status of a borrower and/or *eligibility to receive SRF Ioan forgiveness* (also referred to as additional subsidization) or other incentives offered by the DWSRF Program specifically for DAC.

The amount of additional subsidization available to a DAC will be established annually in the IUP.

SA TOOL

In SFY 2023, the metrics (affordability criteria) used in the original SA Tool were established using EPA guidance and revised with public input. The SA Tool metrics were revised in SFY 2024 and the census data is updated annually. The SA Tool is part of the annual IUP public review and comment process. The SFY 2025 SA Tool will go into effect upon approval of this IUP by the EPC.

There are two versions of the SA Tool:

- Service Area-Based Metrics results are for an entire community or primary county
 - <u>Applicable to</u>: Municipalities which serve populations within incorporated boundaries; and BIL LSL projects in which there is *only one Census tract* covering the service area.
- Census Tract-Based Metrics results are for Census tracts or primary county
 - <u>Applicable to</u>: Homeowner's Associations (HOA), Sanitary Districts, Rural Water Associations; and BIL LSL projects in which there are *multiple Census tracts within the community's service area*. This tool will be used when the primary purpose of a consolidation/regionalization project is to expand a system's service area.

Both versions of the SA Tool are available to the public throughout the SRF website²⁰ at <u>www.iowasrf.com</u>.

The SA Tool assesses 10 datapoints from publicly available sources produced by the Census Bureau of the U.S. Department of Commerce and Iowa Workforce Development. The SA Tool *is updated annually* with the release of new data from these sources. In SFY 2025, the SA Tool will use 2018-2022 data from the American Community Survey and up-to-date employment data from Iowa Workforce Development (through March 2024). Figure 1 below provides a list of the metrics used in the SA Tool.

To use the SA Tool, a borrower will select each community that makes up the utility's service area, along with the corresponding percent of population served. For each of the metrics evaluated, applicants will be given a score indicating the relative disadvantage to the other communities in the state (see Figure 1 and Figure 2)²¹. A weighted

¹⁹ 40 CFR 35.3505 Definitions and IAC 265 Chapter 26.7 - DAC Status

²⁰ Documents and Guides page <u>https://www.iowasrf.com/documents-and-guides/</u>

²¹ The only exception is Population Trend. For the service area-based SA-Tool, no points are given for positive or 0% growth, 1 point for negative growth up to -7.5%, 2 points for more than -7.5% population growth.

average for each metrics will be calculated and assigned points. Scores for each metric are totaled to produce an overall assessment of the applicant's underlying social, economic, and demographic profile.

Example: An applicant with a poverty rate falling in the 73rd percentile (a high rate) would be one of the bottom 1/3 of communities and receive 2 points for that metric.

Points	0	1	2
1 Median Household Income	Top 1/3 (Highest MHI)	Middle 1/3	Bottom 1/3 (Lowest MHI)
2 Percent Below Poverty	Bottom 1/3 (Lowest %)	Middle 1/3	Top 1/3 (Highest %)
3 Percent Receiving Public Assistance or Supplemental Nutrition Assistance Program (SNAP)	Bottom 1/3 (Lowest %)	Middle 1/3	Top 1/3 (Highest %)
4 Percent Receiving Supplemental Security Income (SSI)	Bottom 1/3 (Lowest %)	Middle 1/3	Top 1/3 (Highest %)
5 Unemployment Rate (County 12-mo avg.)	Bottom 1/3 (Lowest %)	Middle 1/3	Top 1/3 (Highest %)
6 Percent Not in Labor Force	Bottom 1/3 (Lowest %)	Middle 1/3	Top 1/3 (Highest %)
7 Population Trend Between 2010 and 2020 Census*	Non-negative population growth	Declining growth up to -7.5%	Declining growth of more than 7.5%
8 Percent with Highschool Diploma or Less	Bottom 1/3 (Lowest %)	Middle 1/3	Top 1/3 (Highest %)
9 Percent of Vacant Homes (excluding 2 nd /Vacation dwellings)	Bottom 1/3 (Lowest %)	Middle 1/3	Top 1/3 (Highest %)
10 Percent of Cost Burdened Housing (>= 30% of Income spent on owner- and renter-occupied housing)	Bottom 1/3 (Lowest %)	Middle 1/3	Top 1/3 (Highest %)
Relative Disadvantage:	Low	Moderate	High

Figure 1

Percentile Rank	Relative Disadvantage	Points		
Top 1/3	Low	0		
Middle 1/3	Moderate	1		
Bottom 1/3	High	2		
Figure 2				

NOTE: In prior years, population growth for both the service area-based and Census tract-based SA Tool was measured at the County level. This year, the service area-based SA Tool will use Census <u>Place</u> data to measure population growth. Projects that use the tract-based version of the SA tool will continue to use County level data for population growth.

USING THE SA SCORE TO DETERMINE DAC STATUS

The following information applies to DWSRF Base and BIL Capitalization Grant Funds (General Supplemental, PFAS/EC and LSL):

- DAC status for the purposes of the DWSRF Program will be determined by completing the SA worksheet to produce a SA score
- With 10 total metrics, equally weighted, the maximum number of points will be 20. Communities or service
 areas with a cumulative score of 11 and up (e.g., falling in the top 1/2 of the total possible cumulative score)
 indicates that the community or service area is socially, economically, and/or demographically disadvantaged
 relative to the other communities in the state. Conversely, applicants who score in the bottom 1/2 of total
 cumulative points (e.g., 10 total points or less), will not be considered disadvantaged for SRF Program purposes.
- All projects added to the PPL during SFY 2025 will receive a DAC score based on the SFY 2025 SA Tool and <u>this</u> score will not change with future SFY SA Tool updates. All projects listed on the approved PPL prior to SFY 2025 will continue to use the DAC score assigned in accordance with the SFY 2024 SA Tool.

Applicants with a total SA score of at least 11 points meet the DWSRF Program's definition of DAC.

	Point Range	Disadvantaged Community
Low	0-10	No
Moderate	11-15	Yes
High	16-20	Yes

NOTE: Because DAC scores are determined at the time of IUP application, <u>it is possible for a borrower with multiple</u> <u>projects listed on the approved PPL to have different DAC scores for each project</u>, if the project IUP applications were submitted to SRF in different state fiscal years.

Appendix B - Additional Subsidization

The DWSRF Program will comply with the additional subsidization requirements of each Cap Grant and will identify recipients of available funds during the fiscal year. Criteria for additional subsidization <u>eligibility is established with each</u> <u>Cap Grant</u> (see below).

lowa applies additional subsidization in the form of loan principal forgiveness (LF). LF is applied as principal forgiveness on the later of (1) the date of the final loan disbursement; or (2) the date of the loan's reissuance (if determined as necessary by the borrower's bond counsel).

PREVIOUS LOAN FORGIVENESS OPPORTUNITIES

At the conclusion of SFY 2024, final LF funds from these capitalization grants were reallocated and/or awarded. LF balances remaining available to award in SFY 2025:

Federal Fiscal Year	LF Funding Source	LF Required	LF Obligated	LF Available to Award
2018	DWSRF Base Cap Grant	\$3,519,400	\$3,519,400	\$0
2019	DWSRF Base Cap Grant	\$3,486,400	\$3,486,400	\$0
2020	DWSRF Base Cap Grant	\$3,488,600	\$3,488,600	\$0
2021	DWSRF Base Cap Grant	\$3,485,400	\$3,098,637*	\$386,763
2022	DWSRF Base Cap Grant	\$2,885,260	\$1,652,900*	\$1,233,360
2022 (BIL Year 1)	DWSRF BIL General Supplemental Fund	\$13,996,960	\$5,031,000*	\$8,965,960
2023	DWSRF Base Cap Grant	\$1,930,240	\$1,930,240*	\$1,930,240
2023 (BIL Year 2)	DWSRF BIL General Supplemental Fund	\$15,511,440	\$15,511,440*	\$15,511,440

*Final obligation amounts are pending loans executed in May and June, 2024 and pending acceptance of LF terms and conditions.

At the conclusion of each fiscal year, unused portions of LF awards may be reallocated to the next eligible borrower or may be combined with other available Cap Grant LF funds and awarded in accordance with the LF criteria in effect for the current funding year.

SFY 2025 LF CRITERIA

The following criteria will apply to all LF funding available to award during SFY 2025:

GENERAL RESTRICTIONS AND/OR LIMITATIONS

- LF eligibility will be evaluated based on the current SA Tool in effect at the time the project is added to the PPL.
- LF awards is applied only to the total eligible *construction costs* of the project.
- Borrowers being offered additional subsidization will be asked to accept the award by signing an offer letter of LF terms and conditions.
- Time limits may be established for signing loan commitments in order to apply LF awards.
- Maximum time limits may also be established for commencing construction of an eligible project. If construction has not been initiated or a loan commitment has not been signed by the date indicated in the LF terms and conditions award letter, the LF offer may be withdrawn or reassigned.
- Taxable portions of SRF projects are not eligible for LF.
- Applicants who received a DAC determination from DNR prior to September 20, 2022 and are eligible for extended term financing (up to 30 years) at the 20-year interest rate, are not eligible for LF.
- Borrowers receiving EPA congressionally directed spending will not be eligible to receive subsequent LF from the lowa SRF program for the same project.
- Borrowers receiving additional subsidization awards from a previous Cap Grant will not be eligible to receive subsequent LF from the Iowa SRF program for the same project.
- LF awards may consist of more than one funding source.

FFY 2024 DWSRF BASE CAPITALIZATION GRANT AND BIL GENERAL SUPPLEMENTAL FUND

FFY 2024	Award Amount	LF Required	LF Obligated	LF Available to Award
DWSRF Base Cap Grant	\$7,007,000	\$1,821,820	\$0	\$1,821,820*
DWSRF BIL General Supplemental Fund	\$34,558,000	\$16,933,420	\$0	\$16,933,420*

*This award amount is anticipated to be applied for and received during SFY 2025 but has not yet been received as of the publication of this DRAFT IUP.

MAXIMUM AWARD AMOUNTS

LF awards will be issued as a not to exceed maximum award amount. **Maximum amounts are based on a borrower's DAC score**, in accordance with the SA Tool in effect at the time of IUP application (all projects listed on the approved PPL prior to SFY 2025 were assigned a DAC score in accordance with the SFY 2024 SA Tool).

Maximum award amounts based on DAC scores are identified below in Figure 3 LF Award Scale:

DAC Score	Maximum LF Award Amount
20	\$ 1,400,000
19	\$ 1,300,000
18	\$ 1,200,000
17	\$ 1,100,000
16	\$ 1,000,000
15	\$ 900,000
14	\$ 800,000
13	\$ 700,000
12	\$ 600,000
11	\$ 500,000

Figure 3 LF Award Scale

ELIGIBILITY CRITERIA

Projects currently listed on the PPL that are *most likely to* execute an SRF loan in SFY 2025 will be identified as the group of projects eligible for LF consideration and this group will be ranked according to the following criteria:

- 1. First, all projects (DAC scores 11-20) will be ranked by DAC score (highest to lowest).
- 2. Next, projects will be ranked **by project priority points** (highest to lowest).
- 3. Then, projects that will result in the resolution of public health violations or that will return a system to compliance upon completion will receive priority of funding among this group.
- 4. If necessary, the date of loan execution will be used as a tiebreaker to determine final priority ranking.

METHOD OF AWARD

Awards will be assigned based on highest to lowest ranking order, in accordance with the SFY 2025 LF criteria described above. It is the intent of this program to assign LF awards during the first quarter of the state fiscal year.

Once all available LF funding is obligated, the remaining projects in the selected group that are most likely to execute an SRF loan in SFY 2025, will may receive a LF award contingent upon availability of *unused, reallocated, and/or reallocated funds.* Contingent LF awards will not be offered for future funding opportunities.

The DWSRF Program reserves the right to modify the DAC level maximum LF award amounts and/or to withdraw the limitation to construction costs.

FFY 2022, FFY 2023 AND FFY 2024 BIL PFAS/EC FUND

FFY BIL Fund	LF Required	LF Obligated	LF Available to Award
2022 DWSRF PFAS/EC (BIL Year 1)	\$11,969,000	\$11,969,000	\$TBD**
2023 DWSRF PFAS/EC (BIL Year 2)	\$12,565,000	\$12,565,000***	\$TBD**
2024 DWSRF PFAS/EC (BIL Year 3)	\$11,487,000*	\$0	\$11,487,000

*This award amount is anticipated to be received by SFY 2025 but has not been received as of the publication of this DRAFT IUP.

**A total of \$11,487,000 was allotted to Iowa for this fund. Upon application of 2023 BIL PFAS/EC funds, a total of \$1,078,000 was transferred from the CWSRF PFAS/EC fund to DWSRF PFAS/EC fund to be used for Drinking Water PFAS/EC projects.

***Projects equaling LF required are identified on the PPL but final LF amounts for each project are not yet determined.

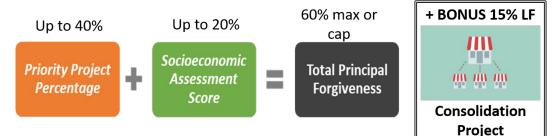
MAXIMUM AWARD AMOUNTS

Funding for individual projects is **capped at \$2 million per project** and LF will be applied only to eligible construction costs. The DWSRF Program reserves the right to withdraw or modify the individual project cap and/or to withdraw the limitation to construction costs.

ELIGIBILITY CRITERIA

LF may be issued to any applicant addressing PFAS or an EC meeting the criteria described in the IUP D. SFY 2025 Program Activities to be Supported.

LF of up to 40% may be offered for eligible construction costs to projects that meet the contaminant and detection level priorities. An additional 20% may be offered to eligible projects that meet the Iowa SRF's DAC definition, for a **total of 60%** of construction costs. Consolidation projects will be offered an additional 15% LF, for a **total of 75%** of construction costs.



1. Up to 40% LF awarded for constructing a priority project;

		Loan Forgiveness %	
Emerging Contaminant	Concentration (ppt) ¹	Finished	Raw
		Water	Water
	PFOA ≥ 4.0	40%	30%
PFAS	PFOS ≥ 4.0	40%	30%
	PFHxS ≥ 10	40%	30%
	PFNA ≥ 10	40%	30%
	HFPO-DA (Gen X) ≥ 10	40%	30%
	Hazard Index ² > 1	40%	30%
Health Advisories (HA) on EPA's	≥ HA level	40%	30%
Contaminant Candidate Lists 1-6 (Non PFAS)	≥ 50% of HA level	20%	N/A

¹In parts per trillion, except for the Hazard Index

²Hazard Index calculation is based on the April 2024 final rule for the National Primary Drinking Water Regulation for PFAS.

2. Up to 20% LF awarded for DAC Status (SA score of 11 or higher);

	Point Range	Principal Forgiveness
Low	0-10	0%
Moderate	11-15	15%
High	16-20	20%

3. An additional 15% LF will be awarded if the project is a consolidation/regionalization project.

This priority is intended for SRF-eligible applicants who are fully or partially consolidating or regionalizing with another system. The primary purpose of the consolidation or regionalization project must be for system A to obtain drinking water that more reliably meets SDWA requirements or to address technical, managerial, and/or financial issues within system A through consolidation or regionalization with system B. Consolidation or regionalization projects are eligible for this LF even if there is no violation or compliance issue for system A. *The <u>SA score for system A will be used to</u> <u>determine the DAC status</u> and the corresponding level of LF eligibility. The project cannot be primarily focused on expansion of system B's service area and must provide a public health benefit to those served by system A. When a consolidation project also includes expansion of system B, the costs related to connecting system A to system B are the only components eligible to receive LF.*

METHOD OF AWARD

LF will be awarded on a first ready, first-funded basis while funds are available.

FFY Fund	LF Required	LF Obligated	LF Available to Award
2022 DWSRF BIL LSL (BIL Year 1)	\$22,007,370	\$0*	\$22,007,370
2023 DWSRF BIL LSL (BIL Year 2)	\$14,366,310	\$0*	\$14,366,310*
2024 DWSRF BIL LSL (BIL Year 3)	\$14,732,340	\$0	\$14,732,340*

FFY 2022, FFY 2023 AND FFY 2024 BIL LSL REPLACEMENT FUND

* Projects equaling LF required are identified on the PPL but final LF amounts for each project are not yet determined. All project awards are currently in a contingent status.

**This is based on an award amount that is anticipated to be applied for and/or received by SFY 2025 but has not been received as of the publication of this DRAFT IUP.

MAXIMUM AWARD AMOUNTS

Funding for individual projects is **capped at \$2 million per project** and LF will be applied only to eligible construction costs. The DWSRF Program reserves the right to withdraw or modify the individual project cap and/or to withdraw the limitation to construction costs.

ELIGIBILITY CRITERIA

LF may be issued to any applicant for lead service line inventory or replacement meeting the criteria described in the IUP D. SFY 2025 Program Activities to be Supported.

Regardless of ownership:

(1) LF of 49% may be offered to <u>DAC</u> borrowers for eligible <u>construction costs</u> necessary to replace full lead service lines <u>anywhere</u> within their service area.

(2) LF of 49% may be offered to <u>non-DAC</u> borrowers for eligible <u>construction costs</u> necessary to replace full lead service lines <u>in qualifying DAC census tracts</u> within their service area. Qualifying census tracts are determined by the Census Tract-Based SA Tool (see Appendix A - Disadvantaged Communities (DAC)). Eligible project costs and project readiness are described in the IUP in section D. SFY 2025 Program Activities to be Supported. For non-DAC borrowers, costs related to LSL replacements completed in census tract areas that do not meet the DAC criteria are not eligible for LF. Special interest rates or other incentives may be offered for costs not eligible for LF (see Appendix D - Interest Rates, Fees and Loan Terms).

METHOD OF AWARD

LF will be awarded on a first ready, first-funded basis while funds are available.

LF will not be **obligated** to projects until the "contingency status" is removed (see B. SRF Program Overview) and DNR engineering staff have approved the applicant's LSL Replacement Project Plan (project readiness is described in the IUP in section D. SFY 2025 Program Activities to be Supported).

Appendix C - Project Ranking Criteria

Projects are added to the PPL to be funded based on the rules for the DWSRF Program in 567 IAC Chapter 44. Projects will be funded as they become ready to proceed to construction. Adjustment to the list of fundable projects will be made, if necessary, to assure that at least 15% of the project funds are available to systems serving fewer than 10,000 persons as specified in Section 1452(a) (2) of the SDWA. Methods for determining the population served are described in 567 IAC Chapter 44.

Iowa is currently able to fund all projects that are eligible, but the priority system will be available to use in the case that demand for DWSRF loans exceeds supply of funds. In the event that available funds are limited, funding shall be offered to the projects with highest rank on the PPL, subject to the project's readiness to proceed, and shall proceed from the highest project downward, subject to availability of funds.

PPL RANKING CRITERIA

Planning and Design projects are not ranked. Construction projects are ranked based on the DNR's scoring system, described in 567 IAC Chapter 44. All projects shall be listed in descending order on the published PPL according to the number of total priority points assigned each project. The ranking will be done at the time the IUP is prepared and will not be updated during the year.

When two or more projects have the same priority point total:

- 1. The project sponsored by a system in the process of consolidation shall receive the higher priority;
- 2. A private system in the process of forming and becoming a PWS shall have the next highest priority (if the system is determined by EPA regulations or guidance to be eligible for DWSRF funding);
- 3. The entity with the smallest served population shall receive the next highest priority.

LSL Replacement projects on the PPL will be given a *contingency* status until all fundable criteria described in section D. SFY 2025 Program Activities to be Supported of this IUP have been met.

PPL SCORING CRITERIA

Eligible PWS projects will be scored for inclusion in the PPL based on the application as submitted, in accordance with the scoring system contained in Chapter 44 of the IAC.

The DWSRF Project Scoring System assigns points to projects in each of the following scoring criteria:

- A. Human Health Risk-related Criteria (maximum of 60 points)
- B. Infrastructure and Engineering-related Improvement Criteria (maximum of 35 points)
- C. Affordability Criteria (maximum of 10 points)
- D. Special Category Improvements (maximum of 15 points)
- E. DNR Adjustment Factor for Population

Projects involving a multiyear, phased effort may carry over their original priority point total from the previous year's application, provided that the project owner reapplies at each stage.

Appendix D - Interest Rates, Fees and Loan Terms

TYPES AND TERMS OF FINANCING

SRF PLANNING AND DESIGN LOANS

Eligible entities may use SRF Planning and Design (P&D) Loans to reimburse costs incurred in the P&D phase of SRFeligible proposed wastewater, stormwater, or drinking water project. Eligible costs include, but are not limited to, engineering fees, archaeological surveys, environmental studies, fees related to project plan preparation and submission, and other costs related to project plan preparation.

P&D Loans have no interest or payments due for up to three years while the project is designed, and there are no minimum or maximum loan limits. These loans are not subject to initiation or servicing fees; however, borrowers must engage their Bond Counsel to authorize and issue the debt. P&D Loans will be rolled into an SRF Construction Loan or may be repaid when other permanent financing is secured.

SRF CONSTRUCTION LOANS

SRF Construction Loans offer low-cost financing for a variety of wastewater and drinking water infrastructure projects. These loans carry below-market interest rates, low fees, and favorable terms including up to 30 year repayment terms. SRF Construction Loans require a first-lien pledge of (1) a utility system's net revenues (equal to 1.10x aggregate annual debt service for all parity obligations); (2) ad valorem taxes levied against all taxable property (general obligation); or (3) some combination thereof. The SRF Program reserves the right, on a case-by case basis, to require that borrowers establish and maintain debt service reserve fund (DSRF) equal to the lesser of (1) 10% of the par amount of the loan; (2) 100% of the Maximum Annual Debt Service; or (3) 125% of the Average Annual Debt Service. A DSRF may be funded with SRF funds.

Standard Term SRF Construction Loans are available for up to 20 years. Qualifying projects may request extended term financing for up to 30 years (not to exceed the average useful life of the project).

INTEREST RATES

DWSRF Programs are responsible for providing communities a low-cost, perpetual funding source for constructing infrastructure and implementing practices that deliver safe drinking water to citizens and treats water pollution to support a healthy environment.

To carry out this mandate, Iowa's SRF Loan Programs utilizes Base Interest Rates for Tax-Exempt and Taxable loans that are re-calculated and published on the first business day each January, April, July, and October (the "Effective Date").

Current SRF loan interest rates are published on the SRF website, <u>https://iowasrf.com/loan-interest-rates/</u>.

SPECIAL PURPOSE FUND LOANS

The interest rate on loans for lead service line-related projects is 0%²². Loan servicing fees will still apply (see Fees section below).

INTEREST RATE LOCK

Applicants should coordinate with their Bond Counsel, Municipal Advisor, and other members of their financing team to complete the loan issuance process (e.g., submit a complete SRF Construction Loan Application: NOFE letter, legal opinion on bidding procedures, hold public hearing and authorize debt, complete proforma financial analysis, pass rate ordinance if required, etc.). Once an acceptable construction application is received, the loan is presented for IFA Board approval. After approval, applicants will receive notification from IFA that includes a 90-day interest rate lock. If the Program's loan interest rates decrease before the loan agreement is signed, the applicant will automatically receive the lower rate at loan closing provided it is within the 90-day rate lock period. If the 90-day rate lock period expire, the loan will be executed using the current interest rates which are set quarterly.²³

²² IMPORTANT NOTE: 0% financing is limited to an aggregate amount equal to the amount of the BIL LSL Cap Grant(s) available for loans (e.g., net of set-asides).

²³ <u>https://www.iowasrf.com/loan-interest-rates/</u>

STANDARD TERM LOANS (UP TO 20 YEARS)

The Base Interest Rate for tax-exempt loans is calculated by taking 75 percent of the average daily Bloomberg BVAL General Obligation Municipal AAA 20-year yield ("BVAL") for the calendar month immediately preceding the Effective Date. For example, the Base Interest Rate effective July 1 will be calculated using the average 20-year BVAL yield for the month of June.

Similarly, the Base Interest Rate for the taxable portions of SRF projects is calculated by taking 75 percent of the average Bloomberg BVAL Taxable General Obligation Municipal AAA 20-year yield for the calendar month immediately preceding the Effective Date.

EXTENDED TERM LOANS (21-30 YEARS)

Extended term loans of up to 30 years are available for qualifying projects. The interest rate for these projects will be:

About BVAL

BVAL use real-time trades and contributed sources to signal movement in the municipal market as it is happening. Iowa SRF has chosen BVAL's AAA Municipal Curves as the benchmark indices because they are widely used, objective, transparent, and publicly available through the <u>Municipal Securities</u> <u>Rulemaking Board</u> to anyone who wishes to track the market independently.

Loan Term*	Interest Rate	
21-30 years	Base Interest Rate + 1.00%	
den 1		

*Not to exceed the qualifying average useful life of the project

FEES

LOAN INITIATION FEES

New SRF Construction Loans are assessed a loan initiation fee of 0.50% of the full loan commitment amount, not to exceed \$100,000, paid upon closing. Since Iowa's loan initiation fees are capitalized, the fee income is considered program income and may only be used for the purposes of administering the SRF Program or for making new loans. The uses of Program Income are discussed in E. Financial Administration and Section F. 2025 Set-Aside Uses in this IUP.

Initiation fees will not be assessed on borrowers that meet the Program's affordability criteria as a DAC and have received a LF award.

LOAN SERVICING FEES

An annual loan servicing fee equal to 0.25% of the outstanding loan balance is charged on SRF Construction Loans. Payment of the loan servicing fee is made semiannually along with scheduled interest payments. Loan servicing fees are calculated based on the outstanding principal balance. Non-Program Income can be used to administer the program or for other water quality purposes. The uses of Non-Program Income are discussed in Other Program Uses section in this IUP.

Appendix E – Estimated Sources and Uses

Estimated Sources and Uses of Funds

DWSRF - SFY 2025		
Rounded to the nearest \$1,000 as of April 15, 2024		
SOURCES OF FUNDS		
FFY 2022 Federal Capitalization Grant(s):		
BIL Emerging Contaminants (Undrawn Amount)	\$11,945,000	
BIL Lead Service Line Replacement (Undrawn Amount)	\$44,913,000	
Total 2022 Grants		\$56,858,000
FFY 2023 Federal Capitalization Grant(s):		
BIL Emerging Contaminants (anticipate applying for in June 2024)	\$12,565,000	
BIL Lead Service Line Replacement (anticipate applying for in June 2024)	\$29,319,000	
Total 2023 Grants		\$41,884,000
FFY 2024 Federal Capitalization Grant(s):		
Base Program	\$7,007,000	
BIL Supplemental	\$34,558,000	
BIL Emerging Contaminants (anticipate applying for in April 2025)	\$11,487,000	
BIL Lead Service Line Replacement (anticipate applying for in June 2025)	\$30,066,000	
Total 2024 Grants		\$83,118,000
Estimated Loan Repayments (P&I)		\$45,000,000
Estimated Fee Income		\$2,536,000
Funds Available in Equity and Program Accounts		\$199,246,000
Estimated Investment Earnings on Funds		\$5,300,000
Estimated Bond Proceeds:		
Leveraged/Reimbursement		\$59,540,000
State Match		\$8,000,000
TOTAL SOURCES		\$501,482,000
ANTICIPATED USES OF FUNDS		
Administration		\$5,921,000
Project Funding:		
Disbursements to Existing Loan Commitments ²⁴		\$96,411,000
Disbursements to Future Loan Commitments:		
Planning & Design Loan Requests from IUP ²⁵		\$5,653,000
Additional DWSRF Project Requests ²⁶		\$4,436,000
Debt Service:		
Principal Payments on Outstanding Revenue Bonds		\$21,530,000
Interest Payments on Outstanding Revenue Bonds		\$15,153,000
Retained Equity ²⁷		\$352,378,000
TOTAL USES		\$501,482,000
NET SOURCES (USES)		\$0

²⁴ Assumes 75% disbursement rate.

²⁵ Assumes 50% disbursement rate.

²⁶ Additional projects from IUP (up to the budgeted disbursement total for SFY 2025), plus another 25% of budgeted new commitments.

²⁷ Includes accumulated undrawn cap grants, investment interest, and loan repayments available for future project funding and/or debt service.

Appendix F - State Match

Drinking Water SRF

Fede	ral Fiscal Year 2022	2	
Sources of State Match			
Surplus State Match from Prior Year(s)			\$4,675,500
State Match Bonds Issued in May 2022			\$5,700,000
Total DW State Match Available			\$10,375,500
Application of State Match			
	<u>Cap Grant (\$)</u>	Match Required (%)	<u>Match Required (\$)</u>
FFY 2022 Base Cap Grant	\$11,101,000	20%	\$2,220,200
FFY 2022 BIL Supplemental Cap Grant	\$28,504,000	10%	\$2,850,400
Total DW State Match Required			\$5,070,600
DW State Match Surplus (Deficit)			\$5,304,900
Fede	ral Fiscal Year 2023	8	
Sources of State Match			
Surplus State Match from Prior Year(s)			\$5,304,900
Total DW State Match Available			\$5,304,900
Application of State Match			
	<u>Cap Grant (\$)</u>	Match Required (%)	Match Required (\$)
FFY 2023 Base Cap Grant	\$7,424,000	20%	\$1,484,800
FFY 2023 BIL Supplemental Cap Grant	\$31,656,000	10%	\$3,165,600
Total DW State Match Required			\$4,650,400
DW State Match Surplus (Deficit)			\$654,500
Fede	ral Fiscal Year 2024	L .	
Sources of State Match			
Surplus State Match from Prior Year(s)			\$654,500
State Match Bonds Issued in June 2024			\$8,000,000
Total DW State Match Available			\$8,654,500
Application of State Match			
	<u>Cap Grant (\$)</u>	Match Required (%)	<u>Match Required (\$)</u>
FFY 2024 Base Cap Grant	\$7,007,000	20%	\$1,401,400
FFY 2024 BIL Supplemental Cap Grant	\$34,558,000	20%	\$6,911,600
Total DW State Match Required			\$8,313,000
DW State Match Surplus (Deficit)			

Appendix G - Federal Assurances, Certifications and Proposals

Iowa will provide the necessary assurances and certifications according to the Operating Agreement between the State of Iowa and the EPA, the grant terms and conditions, and the proposals listed within this Appendix.

SPECIFIC PROPOSALS AND CERTIFICATIONS

PROGRAM BENEFITS REPORTING

The Iowa DWSRF Program plans to enter data into the EPA reporting database for the Office of Water State Revolving Funds (OWSRF) not less than quarterly and enter data into the National Information Management System (NIMS) annually.

SIGNAGE

SRF staff and recipients will notify the public in the most effective ways possible about assistance agreements and benefits of the DWSRF program in order to enhance public awareness of EPA assistance agreements nationwide. The Iowa SRF program issues periodic announcements of all executed DWSRF loans and borrower contact information. Each SRF funded project is also required to provide public notice of their SRF Project as part of the environmental review process.

Projects receiving additional subsidization, or are funded as equivalency projects from IIJA or BIL funds will follow the OMB²⁸ and EPA Signage Guidance²⁹ for those funds, as summarized below:

The BIL signage term and condition requires a physical sign displaying the official Building a Better America emblem and EPA logo be placed at construction sites for BIL-funded projects. The sign must be placed in an easily visible location that can be directly linked to the work taking place and must be maintained in good condition throughout the construction period. This requirement applies only to the following projects:

Construction projects identified as "equivalency projects" for BIL general supplemental capitalization grants;
 Construction projects that receive additional subsidization (forgivable loans) made available by BIL general supplemental capitalization grants

VIABILITY ASSESSMENT

The SDWA requires states to ensure PWS can provide safe drinking water to their public at a reasonable cost for the foreseeable future. Iowa has chosen to use a Self-Assessment Manual as a tool for water supplies to appraise their technical, managerial, and financial capability. SRF applicants will be required to submit a viability self-assessment for approval.

GREEN PROJECT RESERVE (GPR)

Congressional Appropriations require 10% of DWSRF Cap Grant amounts be used to fund projects that qualify under the EPA's GPR, if such applications are submitted. GPR projects address green infrastructure, water and energy efficiency, and/or other environmentally innovative activities. During SFY 2025, the SRF Program will identify recipients that comply with GPR requirements. The specific projects identified as GPR will be listed in the annual report.

ADDITIONAL SUBSIDIZATION

DWSRF Base Program funding, provided through the Consolidated Appropriations Act, includes two different additional subsidization authorities (Congressional and SDWA DAC). Additional subsidy authority also exists under the BIL. Iowa has established criteria in Appendix B - Additional Subsidization to comply with these authorities and will document recipients of these funds in the annual report.

²⁸-Guidelines and design specifications for using the official Building A Better America emblem and corresponding logomark available at <u>https://www.whitehouse.gov/wp-content/uploads/2022/08/Building-A-Better-America-BrandGuide.pdf</u> ²⁹-Compliance guidelines for sign specifications provided by the EPA Office of Public Affairs (OPA) are available at <u>https://www.epa.gov/grants/epa-logo-seal-specifications-signage-producedepa-assistance-agreement-recipients</u>

AMERICAN IRON AND STEEL

DWSRF assistance recipients are required to use iron and steel products produced in the United States for projects for constructing, altering, maintaining, or repairing public water systems³⁰. Iowa DWSRF Program proposes oversight of this requirement to be conducted by verification of bid documents, selective review of product certification documentation, and on-site inspections and/or desk reviews. SRF staff will provide technical assistance to help applicants determine eligibility for the exemptions and waivers provided for in the Act and EPA guidance. All recipients will be required to sign a self-certification of compliance at completion of the project.

Forms and guidance for compliance will be provided to SRF borrowers and/or made available on the <u>SRF website</u>.

BUILD AMERICAN, BUY AMERICA (BABA) ACT

On November 15, 2021, President Joseph R. Biden Jr. signed into law the IIJA, Pub. L. No. 117-58, which includes the BABA that strengthens the Made in America Laws.³¹ Infrastructure projects funded by federal financial assistance must ensure that the *iron, steel, manufactured products, and construction materials* used in the project are produced in the United States.³²

Since not all funds available through the Iowa DWSRF Program are considered federal financial assistance, SRF will provide information to those applicants required to comply with necessary documentation and inspection procedures. Iowa proposes oversight of this requirement to be conducted by verification of bid documents, selective review of product certification documentation, and on-site inspections and/or desk reviews. SRF staff will provide technical assistance to help applicants determine eligibility for the exemptions and waivers provided for in BABA and EPA guidance³³. All recipients will be required to sign a self-certification of compliance at completion of the project.

Forms and guidance for compliance will be provided to SRF borrowers and/or made available on the SRF website.

ENVIRONMENTAL REVIEW

Projects receiving assistance from the DWSRF must conduct ERs of the potential environmental impacts of projects and associated activities. To reduce costs and barriers to participating in the SRF loan program, Iowa SRF ER staff will conduct NEPA-like ER services on behalf of DWSRF applicants in accordance with the federal assurances below.

In order to keep these services available for all applicants, the SRF Program may establish funding limitations per project for archaeological and/or architectural contracted services necessary to complete a project's ER. If funding limitations are implemented, the applicant will be responsible for all related costs in excess of the funding limit.

DAVIS-BACON

The Davis Bacon Act requires that all contractors and subcontractors performing construction, alteration and repair (including painting and decorating) work under federal contracts in excess of \$2,000 pay their laborers and mechanics not less than the prevailing wage and fringe benefits for the geographic location.³⁴ lowa proposes oversight of this requirement to be conducted by verification of bid documents and wage determinations, and will require applicants to submit a self-certification form at completion of the project indicating compliance with this requirement.

FEDERAL ASSURANCES

Instrumentality of the State. See language in current Operating Agreement.

Binding Commitments. The State will enter into binding commitments with recipients to provide assistance in accordance with the requirements of the SDWA, in an amount equal to 120 percent of the amount of each grant payment, within one year after receipt of such grant payment. DWSRF binding commitments include set-aside funds.

³⁰ https://www.epa.gov/cwsrf/state-revolving-fund-american-iron-and-steel-ais-requirement

³¹ Build America, Buy America Act, P.L. 117-58, Secs 70911 - 70917

³² <u>https://www.epa.gov/cwsrf/build-america-buy-america-baba</u>

³³ <u>https://www.epa.gov/system/files/documents/2022-11/OW-BABA-Implementation-Procedures-Final-November-2022.pdf</u>

³⁴ <u>https://www.epa.gov/grants/interim-davis-bacon-act-guidance</u>

Expeditious and Timely Expenditure. All monies in the fund will be committed and expended in an expeditious and timely manner.

State Laws and Procedures. The state will commit or expend each quarterly capitalization grant payment in accordance with laws and procedures applicable to the commitment or expenditure of revenues of the State.

State Accounting and Auditing Procedures. In carrying out the fiscal control and auditing requirements of the SDWA, the state will report to EPA in accordance with Generally Accepted Accounting Principles (GAAP) as promulgated by the Government Accounting Standards Board.

Assistance Recipient Accounting and Auditing Procedures. The state will require as a condition of making a loan or providing other assistance from the fund that the recipient of such assistance provide an annual audit of project accounts in accordance with GAAP. A copy of the loan agreement can be reviewed on the <u>SRF website</u>.

Annual/Biennial Reports. As required, the state agrees to report to EPA on the actual use of funds and how the state has met the goals and objectives for the previous fiscal year as identified in that year's IUP.

Environmental Review. The State will assure compliance through the procedures described in State Rules and 40 CFR 35.3580, in effect at the time of execution of this agreement, and any future amendments which are reviewed and approved by EPA. A NEPA-like review will be conducted for any DWSRF project receiving assistance.

Types of Financial Assistance. The State certifies that only the types of assistance authorized under Section 1452 of the SDWA, as amended, and the State's enabling legislation, will be awarded.

PROCESS (APPLICATION/PAYMENT/DISBURSEMENT)

Application. Properly executed, completed grant applications with supporting documentation meeting 2 CFR Part 200 requirements will be submitted to the Regional Administrator at least 90 days prior to the target grant award date. The State and EPA agree to negotiate promptly, cooperatively, and in good faith to clarify or resolve questions which may arise during the 60-day application review time period.

Grant Payments. After the award of a capitalization grant, the state will begin receiving quarterly grant payments according to the schedule in the grant award. The quarterly payments, up to the full amount of the grant, must be made in no more than 8 quarters following grant award or 12 quarters after funds are allotted.

Cash Draws/Disbursements. Cash draws will be made as costs are incurred. Disbursements will be made from state monies first, then federal monies.

Annual Report, Review and Audit. State will follow requirements in 40 CFR 35.3570.

Corrective Action. State will follow requirements addressed in 40 CFR 35.3585.

Disputes. Dispute provisions of 2 CFR Part 1500 Subpart E shall be used for disputes involving EPA disapproval of an application or a capitalization grant, as well as disputes arising under a capitalization grant including suspension or termination of grant assistance.

Records, Retention and Access. Records will be retained according to 2 CFR 200.333. Federal access to records will be according to 2 CFR 200.336a. The State will establish and maintain program and project files as required to:

- 1. Document compliance with SDWA, other federal regulations, and any general and special grant conditions;
- 2. Produce the required report;
- 3. Document technical and financial review and project decisions;
- 4. Support audits; and
- 5. Provide effective and efficient program management.

Congressional and Public Inquiries. Responses to Congressional and public inquiries will be made by State and coordinated with EPA as necessary. A copy of the inquiry and response will be sent to EPA for all Congressional inquiries. Although State will address project-level and most program inquiries. If EPA is responsible for any program inquiries, the State will provide background information in a timely manner and EPA will provide a copy of inquiry and response in a timely manner.

Appendix H - Public Review and Comments Received

A public meeting to allow input to Iowa's SFY 2025 IUP and PPL will be held May 30, 2024, 10:00 a.m. via video conference call. This meeting will be announced in a notice provided to stakeholder organizations representing city officials, consulting engineers, county governments, councils of government, area planning agencies, and other groups which might have an interest. Public notice announcements were also posted on the Media Center³⁵ and the IUP Public Hearings³⁶ pages of the SRF website. Written comments may be submitted to <u>srf-pc@dnr.iowa.gov</u> and will be accepted through June 7, 2024.

Comments Received:

1. During the comment period, the following P&D projects were identified as no longer needing SRF funding and were removed from the final PPL presented to the EPC for approval:

Applicant	DWSRF Project No.	Funding Request	Project Type
Albion	PD-DW-19-13	\$55,0000	P&D
Bellevue	PD-DW-19-15	\$285,000	P&D
Correctionville	PD-DW-24-63	\$508,000	P&D
Ely	PD-DW-23-18	\$582,420	P&D
Ely	PD-DW-23-19	\$184,420	P&D
Essex	PD-DW-21-53	\$30,000	P&D
Glidden	PD-DW-21-38	\$150,000	P&D
New Albin	PD-DW-24-59	\$200,000	P&D
Plainfield	PD-DW-20-33	\$40,000	P&D
Randolph	PD-DW-24-67	\$528,000	P&D
Titonka	PD-DW-22-16	\$424,100	P&D
Vail	PD-DW-18-30	\$50,000	P&D

- 2. During the comment period, the SRF Program re-evaluated the first and second ranking priorities for SFY 2025 loan forgiveness "Eligibility Criteria" in Appendix B. The DRAFT IUP was released for comment with projects first being ranked for loan forgiveness priority based on the IUP application project priority points (highest to lowest). The SRF Program determined that ranking projects first by DAC score (highest to lowest) and then second by project priority points (highest to lowest) better aligns with the intent of BIL loan forgiveness funding and the state's goals of making subsidy available to the most disadvantaged borrowers first.
- 3. During the pubic hearing, a representative of the Sierra Club commented that a glossary of acronyms would be helpful for readers. The SRF Program intends to incorporate a glossary of acronyms in the second quarter IUP update.

Second Quarter Update:

A public meeting to allow input to Iowa's SFY 2025 IUP and PPL will be held August 29, 2024, 10:00 a.m. via video conference call. This meeting was announced in a notice provided to stakeholder organizations representing city officials, consulting engineers, county governments, councils of government, area planning agencies, and other groups which might have an interest. Public notice announcements were also posted on the Media Center and the IUP/IUP Public Hearings pages of the SRF website. Written comments may be submitted to <u>srf-pc@dnr.iowa.gov</u> and will be accepted through September 5, 2024.

Comments Received:

³⁵ <u>https://www.iowasrf.com/media-center/</u>

³⁶ <u>https://www.iowasrf.com/intended-use-plan-public-hearings/</u>

During the comment period, the following construction projects were identified as no longer needing any
additional SRF funding to complete their project and were removed from the final PPL presented to the EPC for
approval:

Applicant	CWSRF Project No.	Funding Request	Project Type
Cleghorn	FS-18-18-DWSRF-006	\$200,000	CONSTRUCTION
Farmington	FS-8916-DWSRF-006	\$117,000	CONSTRUCTION
Jamaica	FS-39-20-DWSRF-017	\$1,033,000	CONSTRUCTION
Oskaloosa	FS-62-23-DWSRF-014	\$863,000	CONSTRUCTION
Park View	FS-82-20-DWSRF-006	\$839,000	CONSTRUCTION

Third Quarter Update:

A public meeting to allow input to Iowa's SFY 2025 IUP and PPL is scheduled for Dec. 5, 2024, 10:00 a.m. via video conference call. This meeting will be announced in a notice provided to stakeholder organizations representing city officials, consulting engineers, county governments, councils of government, area planning agencies, and other groups which might have an interest. Public notice announcements were also posted on the Media Center and the IUP/IUP Public Hearings pages of the SRF website. Written comments may be submitted to <u>srf-pc@dnr.iowa.gov</u> and will be accepted through Dec. 5, 2024.

Comments Received:

EPA Headquarters suggested that SRF provide information in the IUP related to upcoming refinancing of existing construction loans. This information was incorporated into the DWSRF IUP in section E. Financial Administration, under Other Program Uses (see page 12).

Fourth Quarter Update:

A public meeting to allow input to Iowa's SFY 2025 IUP and PPL is scheduled for February 27, 2025, 10:00 a.m. via video conference call. This meeting will be announced in a notice provided to stakeholder organizations representing city officials, consulting engineers, county governments, councils of government, area planning agencies, and other groups which might have an interest. Public notice announcements were also posted on the Media Center and the IUP/IUP Public Hearings pages of the SRF website. Written comments may be submitted to <u>srf-pc@dnr.iowa.gov</u> and will be accepted through March 6, 2025.

Comments Received:

Appendix J – IUP Acronyms

Acronym	Description
A/E	Architectural and Engineering
AIS	American Iron and Steel
ARRA	American Recovery and Reinvestment Act of 2009
AWIA	America's Water Infrastructure Act of 2018
AWOP	Area Wide Optimization Program
ВАВА	Build America, Buy America
BIL	Bipartisan Infrastructure Law
BVAL	Bloomberg Value - General Obligation Municipal AAA 20-year yield
CFR	Code of Federal Regulation
CSO	Combined Sewer Operations
CWA	Clean Water Act
CWSRF	Clean Water State Revolving Fund
DAC	Disadvantaged Community
DNR	Iowa Department of Natural Resources
DW	Drinking Water
DWSRF	Drinking Water State Revolving Fund
EC	Emerging Contaminants
EFC	Environmental Finance Center
EPA	U.S. Environmental Protection Agency
EPC	Environmental Protection Commission
ER	Environmental Review
FEMA	Federal Emergency Management Agency
FFATA	Federal Funding Accountability and Transparency Act
FFY	Federal Fiscal Year
FP	Facility Plan
FY	Fiscal Year
GAAP	Generally Accepted Accounting Principles
GNS	General Nonpoint Source

GPR	Green Project Reserve
GS	General Supplemental
НОА	Homeowner's Association
IAC	Iowa Administrative Code
IDALS	Iowa Department of Agriculture and Land Stewardship
IFA	Iowa Finance Authority
IIJA	Infrastructure Investment and Jobs Act
IUP	Intended Use Plan
LF	Loan Forgiveness
LSL	Lead Service Line
LWPP	Local Water Protection Program
LWQP	Livestock Water Quality Program
MOU	Memorandum of Understanding
NEPA	National Environmental Protection Act
NHPA	National Historic Preservation Act
NIMS	National Information Management System
NOFE	Notice of Funding Eligibility
NPDES	National Pollutant Discharge Elimination System
NPS	Nonpoint Source
OMB	Office of Management and Budget
OSWAP	Onsite Wastewater Assistance Program
OWSRF	Office of Water State Revolving Fund
P&D	Planning & Design
PER	Preliminary Engineering Report
PFAS	Perfluoroalkyl and polyfluoroalkyl Substances
POPs	Persistent Organic Pollutants
POTW	Publicly Owned Treatment Works
PPCPs	Pharmaceuticals and Personal Care Products
PPL	Project Priority List
PWS	Public Water Supply
PWSS	Public Water Supply Supervision

SA	Socioeconomic Assessment (Tool)
SDWA	Safe Drinking Water Act
SDWIS	Safe Drinking Water Information System
SEE	Senior Environmental Employee
SFY	State Fiscal Year
SWIFIA	State Infrastructure Financing Authority Water Infrastructure Finance and Innovation Act of 2014
SWP	Stormwater Best Management Practices Program
ТА	Technical Assistance
WRRDA	Water Resources Reform and Development Act of 2014

Attachment 1 - DWSRF PPL

This is a separate, sortable Excel File

Project Status	Abbreviations
Contingent C	BIL GS= Bipartisan Infrastructure Law General Supplemental Fund
Dropped D	CAP = Federal Capitalization Grant
Loan Signed L	IUP YR = Intended Use Plan Year
Planning Stage P	LSL = Lead Service Line
Ready for Loan R	P&D = Planning and Design Loan
	PFAS/EC - PFAS Emerging Contaminates
	QTR = State Fiscal Year Quarter

DAC Level	Point Range	Community
Low	0-10	No
Moderate	11-15	Yes
High	16-20	Yes

Loan Forgiveness offered and accepted

													Fu	Inding Sou	rce	Compliance Project	DAC Score
Applicant Name	DWSRF No.	Project Description	IUP Yr	Qtr	Priority Points	Рор	Project Status	Cu	rrent Funding Request	Most Recent Loan	Total Loan Amount To Date	Remaining Amount on IUP	Base or BIL GS	PFAS/EC	LSL		
Castana	PD-DW-25-37	Well improvements, storage and distribution system improvements	2025	4	P&D	107	Р	\$	431,500.00								NA
Osage	PD-DW-25-38	wew water treatment plant, new	2025	4	P&D	3,627	P	\$	1,130,000.00								NA
Boone	PD-DW-25-42	Water Treatment plant and distribution system improvements	2025	4	P&D	12,460	Р	\$	866,000.00								NA
Logan	PD-DW-25-43	New drinking water treatment plant	2025	4	P&D	1,397	P	\$	742,000.00								NA
Macedonia	PD-DW-25-44	New well and backup generator	2025	4	P&D	267	Р	\$	103,600.00								NA
Osceola Water Works (LSL)	PD-DW-25-45	LSL replacement	2025	4	P&D	5,415	Р	\$	410,000.00						x		NA
Urbandale Water Utility	PD-DW-25-46	New 3.0 MGD ASR well, ASR facility and distribution	2025	4	P&D	45,580	Р	\$	2,130,000.00								NA
Minden	PD-DW-25-47	New drinking water treatment plant, well, distribution main and replacement of the sanitary sewer for the new plant	2025	4	P&D	600	Ρ	\$	625,000.00								NA
Sumner	FS-09-25-DWSRF-037	Y Avenue Water Main Looping	2025	4	40	2,175	Р	\$	546,000.00								11
Villisca	FS-69-25-DWSRF-038	Permanent Groundwater Treatment at Well #3	2025	4	50	1,132	Р	\$	300,000.00								16
Logan	FS-43-25-DWSRF-039	Water Treatment Facility Improvements	2025	4	25	1,593	Р	\$	4,615,000.00								10
Fort Dodge	FS-94-25-DWSRF-040	Fort Dodge to Manson Water Main	2025	4	20	1,656	P	\$	1,709,000.00								13
Oakland	FS-78-25-DWSRF-041	Water Treatment Plant Improvements	2025	4	25	1,690	Р	\$	13,093,000.00								13
Oakland	FS-78-25-DWSRF-042	Water Main Improvements	2025	4	30	1532	P	\$	8,948,000.00							Yes	13
Marcus	PD-DW-25-28	Evaluation of aging source wate, treatment plant, and distribution system	2025	3	P&D	1200	L	\$	130,000.00	12/20/2024	\$ 130,000.00	\$-	x				NA
Minburn	PD-DW-25-29	Water tower rehad or replacement, watermain replacement, and water meter upgrades	2025	3	P&D	325	L	\$	734,000.00	12/20/2024	\$ 734,000.00	\$-	x				NA
Oyens	PD-DW-25-30	PER of existing raw water system, or connection to rural water	2025	3	P&D	103	L	\$	41,000.00	1/10/2025	\$ 41,000.00	\$ -	x				NA
Belle Plaine	PD-DW-25-22	Water Treatment Plant and Infrastructure	2025	3	P&D	2330	L	\$	729,500.00	11/22/2024	\$ 729,500.00	\$-	x				NA
Eldridge	PD-DW-25-23	Water Supply System Evaluation	2025	3	P&D	6756	L	\$	150,000.00	12/20/2024	\$ 150,000.00	\$ -	X				NA
Keokuk	PD-DW-25-24	Refurbish/Repair Three Water Towers	2025	3	P&D	9800	Р	\$	58,915.00				x				NA
Ely	PD-DW-25-25	Well #3 and Well House	2025	3	P&D	2328	L	\$	245,000.00	11/15/2024	\$ 245,000.00	\$ -	X				NA
Lawler	PD-DW-25-26	New Jordan Well	2025	3	P&D	439	L	\$	60,000.00	12/20/2024	\$ 60,000.00	\$-	x				NA
Norway	PD-DW-25-27	Booster Station and Improvements	2025	3	P&D	446	P	\$	160,000.00				х			<u> </u>	NA
Lawler	FS-19-25-DWSRF-035	Well 3 Improvements	2025	3	45	439	P	\$	410,000.00				x				12
Vinton	FS-06-25-DWSRF-036	Water Treatment Improvements	2025	3	40	5148	Р	\$	10,044,000.00				х				12
Yale	FS-39-25-DWSRF-032	Water Treatment Filter Replaced	2025	3	35	267	Р	\$	482,000.00				х				9
Urbandale Water Utility	FS-77-25-DWSRF-033	170th Street Aquifer Storage and Recovery (ARS) Well Design	2025	3	35	46729	Р	\$	14,020,000.00				x				2
Panama (LSL)	FS-83-25-DWSRF-034	Lead/Gav Pipe Replacement Project	2025	3	30	325	с	\$	54,000.00						x		4- LSL TBD by Census Tract
Fairfax	FS-57-25-DWSRF-030	Water Supply Treatment Facility & Production Well #5	2025	3	25	2828	Ρ	\$	13,975,000.00				x				2
Sioux City	FS-97-25-DWSRF-031	Harbor Drive Water Main Upsize	2025	3	20	102218	Р	\$	6,440,000.00				х				12
Altoona	PD-DW-25-16	New water treatment plant , 2 new wells, and associated transmission mains	2025	2	P&D	19565	L	\$	4,550,000.00	9/20/2024	\$ 4,550,000.00	\$-	x				NA
Bayard	PD-DW-25-17	New well, aerator & detention tank, and replacement of distribution system valves and water meters	2025	2	P&D	405	Р	\$	70,000.00				x				NA
Little Sioux	PD-DW-25-18	Distribution system improvements	2025	2	P&D	166	L	\$	100,000.00	9/20/2024	\$ 1,000,000.00	\$-	X				NA

Lansing LSL FS-03-25-DWSRF-028 Lead Service Line Funding 2025 2 30 983 C \$ 1,965,000.00 x x x Maxwell FS-85-25-DWSRF-012 Filter Backwash Treatment 2025 2 25 859 P \$ 290,000.00 x														Fu	unding Sou	rce	Compliance Project	DAC Score
Image Decomposition Standard Stress Control Contro Contro Control	Applicant Name	DWSRF No.	Project Description	IUP Yr	Qtr		Рор		Cu						PFAS/EC	LSL		
NoneN	Lytton	PD-DW-25-19		2025	2	P&D	274	L	\$	350,000.00	9/20/2024	\$ 350,000.00	\$-	x				NA
Description water legal water legal water legal 	Moville	PD-DW-25-20	and elevated storage tank	2025	2	P&D	1687	L	\$	1,040,700.00	9/27/2024	\$ 1,040,700.00	\$ -	x				NA
Wate Source Pair All strength Pair All strength <th< td=""><td>Moville</td><td>FS-97-25-DWSRF-011</td><td>Improvemente</td><td>2025</td><td>2</td><td>45</td><td>1687</td><td>Р</td><td>\$</td><td>9,829,000.00</td><td></td><td></td><td></td><td>х</td><td></td><td></td><td></td><td>1</td></th<>	Moville	FS-97-25-DWSRF-011	Improvemente	2025	2	45	1687	Р	\$	9,829,000.00				х				1
Charles P6-H2-SWMSPF-40 Call Weight		FS-77-25-DWSRF-016		2025	2	45	9980	Р	\$	28,990,000.00				x				2
International PR-72-200905F-00 PR-72-200905F-00 PR-72-200905F-01 PR-72-200905F-01 <td></td> <td></td> <td>Water System Improvements</td> <td></td> <td></td> <td>-</td> <td></td> <td></td> <td>\$</td> <td>1</td> <td></td> <td></td> <td></td> <td></td> <td></td> <td></td> <td></td> <td>4</td>			Water System Improvements			-			\$	1								4
De form F8 29 25 NURSF 42 Market NUMP 205 2 6 100 P 5 5.42,0000 C I </td <td></td> <td></td> <td></td> <td></td> <td></td> <td></td> <td></td> <td></td> <td></td> <td></td> <td></td> <td></td> <td></td> <td></td> <td></td> <td></td> <td></td> <td>4</td>																		4
DB 000 FR-3E-50/WSF-02 PeroP 100 FR-3E 0/WSF-02 X	Macedonia	FS-78-25-DWSRF-020		2025	2	45	270	Р	\$	584,000.00				х				4
LB. Pa-Max Display - Bay and the second		FS-25-25-DWSRF-021	Improvements, and WTP	2025	2	45	1500	Р	\$	5,432,000.00				x				1
Name Observation		FS-20-25-DWSRF-029	project	2025	2	40	5577	с	\$	2,634,000.00						x		15
Decision many many bis decision of the sector of	Altoona	FS-77-25-DWSRF-014	- Water Treatment Plant No. 4	2025	2	35	21503	Р	\$	50,914,000.00				x				6
Buthris Center LSL FS 33-33-DW3RF 423 Lead Sarvice Line Replacement 2025 2 36 1933 C 5 50.000.00 Image: Control of the control o	-		Improvements															15
Linear FP-04-84 DWSRF-282 Land Service Line Truncing (SBS 25 DWSRF-101 Land Service Line Truncing (SBS 25 DWSRF-			Water Treatment Facility			35								x			<u> </u>	14
Maxwell Part Book 25:DWSFP-012 Part Backwah Trainment 202 2 25 699 P 5 200.000 N														<u> </u>				by Census
Descriptions Max Process Lead Barrice Line Replacement Works Lide 212 2 300 C 5 14.4482.00.00 Image: Construction Mission Process 1mage: Construction Proces 1mage: Cons 1mage:	•		•		-				-					×		x		16 5
IAAmerian Water (Quad Cites 224 Update Lead (Quad Cites 224 Upd	Des Moines Water		Lead Service Line Replacement											^		x		LSL TBD by Census Tract
Spenar LS. F8/2142-0W8RF-024 Lead Service Line Replacement 2020 2 20 11413 C \$ 12,077,000.0 Image: Construction of the construction o	IA American Water	FS-82-25-DWSRF-013	Quad Cities 2024 Updated Lead	2025	2	20	137200	с	\$	12,950,000.00						x		LSL TBD by Census Tract
Encodule LS F83425-0W8RF-027 Lead Service Line Replacement 2025 2 2 2 2 14945 C \$ 295,000 Image: Constraint of the constraint constraint of the constraint of the constraint of the		FS-21-25-DWSRF-024		2025	2	20	11413	с	\$	12.577.000.00						x	1	11
Unifies POW-3-07 Addition for Vibrament facility 22:0 1 Poil C S T, 200,000 0 C S T, 200,000 S C X C C C C		FS-63-25-DWSRF-027		2025	2	20	14945	С	\$	295,000.00						х		12
Hastings PD-0W-28-13 Construction of an ion exchange trained and submet system Costs PS		PD-DW-25-07	Addition of RO treatment	2025	1	P&D	3706	L	\$	1,120,000.00	6/21/2024	\$ 1,120,000.00	\$-	x				NA
Heatings PDUM-25-13 Instant system PAD 1 SZ L S 95,700.00 S - X Image: Complex verses Jahraidan PDUM-25-08 Complex verses 2025 1 PAD 195 L \$ 70,000.00 6724/2024 \$ 70,000.00 \$ - x Image: Complex verses X Image: Complex	Fairfax	PD-DW-25-05	New water supply treatment facility	2025	1	P&D	2828	L	\$	1,277,000.00	1/31/2025	\$ 1,277,000.00	\$-	x				NA
Johnston PD-DW-24-74 LBC Water Man Ext-Bar C 2025 1 PAD 24195 L \$ 700,000.00 \$ ×	Hastings	PD-DW-25-13	treatment system	2025	1		152	L	\$	95,750.00	7/5/2024	\$ 95,750.00	\$-	x				NA
Moulton PD-DW-25-06 Replacement of 10 of block of water main reglacement 2025 1 PAD 607 L \$ 128,700.0 8 128,700.0 \$ x Image: constraint of 10 of block of water main reglacement Ocaliand PD-W-25-09 New wells, electrical building, and water main reglacement 2025 1 PAD 1524 L \$ 214,800.0 \$ x Image: constraint of 10 of block of water main reglacement Orient PD-DW-25-10 Water main reglacement 2025 1 PAD 388 L \$ 222,800.0 \$ 224,800.00 \$ x Image: constraint of 10 of block of water main reglacement 2025 1 PAD 582.2 PS 282.000.0 \$ x Image: constraint of block of water main reglacement 2025 1 PAD 582.2 P \$ 282.000.0 Image: constraint of block of water main reglacement 2025 1 30 264.39 p \$ 1.407.000.00 X X Image: constraint water main reglacement 2025 1 30	Jamaica	PD-DW-25-08			1		195	L	\$	75,000.00	6/28/2024	\$ 75,000.00	\$ -	X				NA
Oakland P0-DW-25-09 New wells, electrical building, and user main replacement 2025 1 P8D 1524 L \$ 214,800.00 \$ - x Orient PD-DW-25-10 Water main replacement 2025 1 P8D 368 L \$ 232,500.00 \$ - x Tama PD-DW-25-04 New water treatment jean building, 2025 1 P8D 3130 L \$ 424,100.00 \$ - x x x x x x x x x x x x x x x x x x x x x x x x x			Replacement of 10 city blocks of	2020	1			L	\$		TTELEVET		\$ - \$ -	x				NA
Orient PD:DV:25:10 Water main reglacement 2025 1 P8:D 388 L \$ 232,500.00 \$ × Image: Constraint of the state of the		PD-DW-25-09	New wells, electrical building, and	2025	1	P&D	1524	L	\$	214,800.00	6/28/2024	\$ 214,800.00	\$ -	x				NA
Tame PD-DW-25-04 New water treatment plan building 2025 1 PAD 3130 L \$ 424,100.00 \$ × <td></td> <td>PD-DW-25-10</td> <td></td> <td>2025</td> <td>1</td> <td>P&D</td> <td>368</td> <td>L</td> <td>s</td> <td>232,500.00</td> <td>6/28/2024</td> <td>\$ 232,500,00</td> <td>\$ -</td> <td>×</td> <td></td> <td></td> <td></td> <td>NA</td>		PD-DW-25-10		2025	1	P&D	368	L	s	232,500.00	6/28/2024	\$ 232,500,00	\$ -	×				NA
Decomh FS-96-25-DWSRF-004 Water Meter Replacement 2025 1 40 7700 P \$ 1,407,000.00 x <td>Tama</td> <td>PD-DW-25-04</td> <td></td> <td>2025</td> <td>1</td> <td></td> <td>3130</td> <td>L</td> <td>\$</td> <td>424,100.00</td> <td>6/21/2024</td> <td>\$ 424,100.00</td> <td>\$ -</td> <td>x</td> <td>1</td> <td></td> <td></td> <td>NA</td>	Tama	PD-DW-25-04		2025	1		3130	L	\$	424,100.00	6/21/2024	\$ 424,100.00	\$ -	x	1			NA
Poweshiek Water Association FS-86-25-DWSRF-005 Individual solution of the improvements have a non- transport of the improvements 2025 1 30 24639 p \$ 1.1,285,000.00 x x x x x Prairie City FS-50-25-DWSRF-007 Phase 3 Water Main Replacement 2025 1 30 700 P \$ 1.576,000.00 x									T									NA
Association FS-85-25-DWSRF-00 Distribution System Improvements 2025 1 30 24039 p \$ 11,285,00.00 Image: Construction of the system improvements x Image: Construction of the system improvements Prairie City FS-50-25-DWSRF-002 Water Main Replacement 2025 1 30 881 p \$ 1,576,00.00 Image: Construction of the system improvements x Image: Construction of the system improvements Sully FS-50-25-DWSRF-001 Water Testment improvements 2025 1 30 1014 P \$ 1,690,00.00 Image: Construction of the system improvements x Image: Construction of the system improvements 2025 1 30 1014 P \$ 1,680,00.00 Image: Construction of the system improvements 2025 1 30 1014 P \$ 2,404,00.00 Image: Construction of the system improvements 2025 1 202 70287 p \$ 1,638,000.00 Image: Construction of the system improvements 2025 1 20 70287 p \$ 2,430,000.00 10/25/2024 \$ 1,638,000.00 \$ x Image: Construction of the system improvements 2025 1 12 <t< td=""><td></td><td></td><td></td><td>2025</td><td>1</td><td></td><td></td><td>Р</td><td>\$</td><td>1,407,000.00</td><td></td><td></td><td></td><td>х</td><td></td><td></td><td></td><td>11</td></t<>				2025	1			Р	\$	1,407,000.00				х				11
Prairie City FS-502-SDWSRF-007 Phase 3 Water Main Replacement 2025 1 30 1700 P \$ 1,576,000.00 x x x		FS-86-25-DWSRF-005		2025	1	30	24639	Р	\$	11,285,000.00				х				Verify
Sully PS-50/25-UVSRF-002 Improvements 2025 1 30 601 P \$ 1,090,000.00 Improvements X Improvements X Improvements 2025 1 30 1014 P \$ 1,090,000.00 Improvement X I	Prairie City	FS-50-25-DWSRF-007	Phase 3 Water Main Replacement	2025	1	30	1700	Р	\$	1,576,000.00				х				2
Tiffin FS-52-25-DWSRF-001 Water Treatment Improvement 2025 1 25 5282 P \$ 13,186,000.00 x x x x x x Ankeny FS-77-25-DWSRF-009 SW Wahut Street and SW Ordance Road Water Main 2025 1 20 70287 P \$ 2,430,000.00 x x x x x x Boone FS-08-25-DWSRF-006 Staker and Roof Replacement Project 2025 1 15 12460 L \$ 1,638,000.00 x x x x x x Boone PD-DW-24-61 Rehab of 2 MG ground storage reservoir 2024 4 P&D 12460 P \$ 200,000.00 x <td></td> <td></td> <td>Improvements</td> <td></td> <td>1</td> <td></td> <td>4</td>			Improvements		1													4
Ankeny FS-77-25-DWSRF-009 SW Walnut Street and SW Ordance Road Water Main 2025 1 20 70287 P \$ 2,430,000.00 Image: Constraint of the street of the st									T									11
Hinderly Description Staker and Roof Replacement 2005 1 15 12460 L \$ 1,638,000.00 10/25/2024 \$ 1,638,000.00 \$. X M			SW Walnut Street and SW		1													4
Boone PD-DW-24-61 Rehab of 2 MG ground storage reservoir 2024 4 P&D 12460 P \$ 200,000.00 X			Slaker and Roof Replacement		4	15	12/60	, Р ,	\$	1 638 000 00	10/25/2024	\$ 1638.000.00	¢					10
Osceola Water Vorking Po-DW-24-69 Water treatment facility improvements 2024 4 P& S 760 P \$ 700,000,00 C X C <thc< th=""> C <thc< th=""></thc<></thc<>			Rehab of 2 MG ground storage		4			P	, ,	.,,	10/23/2024	, ¢ 1,000,000.00	ψ -	x				NA
Correction/lile FS-97-24-DWSRF-046□ Water System Improvements 2024 4 55 766 P \$ 5,210,000.00 X<			Water treatment facility						\$									NA
New Albin FS-03-24-DWSRF-042 Well #2 Improvements 2024 4 55 500 P \$ 700,000.00 X <td></td> <td></td> <td></td> <td></td> <td></td> <td></td> <td></td> <td></td> <td></td> <td></td> <td></td> <td></td> <td></td> <td></td> <td></td> <td></td> <td></td> <td>14</td>																		14
Oakland FS-78-24-DWSRF-047 2023 Water Supply Wells 2024 4 45 1711 P \$ 2,531,000.00 x									T			<u> </u>			1		1	14
Creston FS-88-24-DWSRF-041□ Water Distribution System Improvements 2024 4 40 7536 P \$ 5,804,000.00 x </td <td>Oakland</td> <td>FS-78-24-DWSRF-047</td> <td>2023 Water Supply Wells</td> <td>2024</td> <td>4</td> <td>45</td> <td>1711</td> <td>Р</td> <td>\$</td> <td>2,531,000.00</td> <td></td> <td></td> <td></td> <td>х</td> <td></td> <td></td> <td></td> <td>13</td>	Oakland	FS-78-24-DWSRF-047	2023 Water Supply Wells	2024	4	45	1711	Р	\$	2,531,000.00				х				13
Creston FS-88-24-DWSRF-041 Improvements 2024 4 40 7536 P \$ 5,804,000.00 X	Urbana	FS-06-24-DWSRF-045		2024	4	45	1590	Р	\$	3,388,000.00				x				4
Ureston (LSL) FS-88-24-DWSKF-041L∐ Lead Service Line 2024 4 40 7536 C \$ 196,000.00			Improvements						\$					x				18
Corabille FS-52-24-DWSRF-049 Well 16 Improvements 2024 4 35 21630 P \$ 3.050,000.00 X					-				\$							x		18 4

													Fu	Inding Sou	rce	Compliance Project	DAC Score
Applicant Name	DWSRF No.	Project Description	IUP Yr	Qtr	Priority Points	Рор	Project Status	С	urrent Funding Request	Most Recent Loan	Total Loan Amount To Date	Remaining Amount on IUP	Base or BIL GS	PFAS/EC	LSL		
Eldora	FS-42-24-DWSRF-051	SCADA Upgrade	2024	4	35	2700	Р	\$	263,000.00				х				14
Prairie City	FS-50-24-DWSRF-050	Phase 2 Water Main Replacement	2024	4	30	1700	Р	\$	924,000.00				х				6
Council Bluffs	FS-78-24-DWSRF-048	CBWW Narrows WTP High Service Pump Station	2024	4	25	63000	Ρ	\$	22,494,000.00				x				13
Muscatine Power & Water (LSL)	FS-70-24-DWSRF-052	Lead Service Line Replacement	2024	4	20	23474	с	\$	1,570,000.00						x		14
Fort Dodge	PD-DW-24-52	Supplemental to Future Needs PER P&D	2024	3	P&D	25206	Р	\$	92,000.00				x				NA
Knoxville	PD-DW-24-34	Replacing Well #2 and Recasing Well #3	2024	3	P&D	14945	Р	\$	230,000.00				x				NA
La Motte	FS-49-24-DWSRF-030	Proposed Municipal Well #3	2024	3	55	237	Р	\$	1,573,000.00				х				7
Greenfield Municipal Utilities	FS-01-24-DWSRF-036	Water Treatment Plant Improvements	2024	3	45	2062	Р	\$	20,000,000.00				x				16
Knoxville	FS-63-24-DWSRF-032	Deep Well No 2 and 3 Evaluation	2024	3	45	8480	Р	\$	5,701,000.00				х				12
Keokuk	FS-56-24-DWSRF-034	2023 System Improvements	2024	3	40	9900	Р	\$	3,518,000.00				х				19
Lansing	FS-03-24-DWSRF-039	Platt, 4th &North St Utility Improvement	2024	3	40	968	Ρ	\$	660,000.00				x				16
Marble Rock	FS-34-24-DWSRF-031	Designet	2024	3	40	271	R	\$	604,000.00				x				12
West Point	FS-56-24-DWSRF-033	2023 Water Main Improvements	2024	3	40	921	L	\$	413,000.00	12/20/2024	\$ 413,000.00	\$ -	X				11
Norwalk	FS-91-24-DWSRF-038	Norwalk Central Water Tower	2024	3	35	12799	Р	\$	6,380,000.00				х				4
Grinnell (LSL)	FS-79-24-DWSRF-037	Lead Service Line Replacement Program	2024	3	30	9564	с	\$	1,002,000.00						x		11
Kingsley	FS-75-24-DWSRF-040	Water System Improvements	2024	3	25	1396	Р	\$	7,136,000.00				х				2
Central City (PFAS)	FS-57-24-DWSRF-027	New Well (PFAS)	2024	2	80	1264	Р	\$	2,085,000.00				х	x		Yes	9
Meservey	FS-17-24-DWSRF-017	Phase 1 Water Supply System Improvements Project	2024	2	55	222	Ρ	\$	548,000.00				x				13
Tama (PFAS)	FS-86-24-DWSRF-014	Water Treatment Plant Improvements (PFAS)	2024	2	55	2745	Р	\$	3,941,000.00				x	x		Yes	15
Ellsworth	FS-40-24-DWSRF-025	Elevated Tower Improvements	2024	2	45	508	Р	\$	3,123,000.00				х				10
Fairfax	FS-57-24-DWSRF-020	Production Well #4	2024	2	45	2828	Р	\$	809,000.00				х				2
Wellman	FS-92-24-DWSRF-012□	Water System Improvements: Distribution & Supply	2024	2	45	1524	Р	\$	5,776,000.00				x				10
Le Grand	FS-64-24-DWSRF-026□	2023 Water Distribution Improvements	2024	2	40	905	Р	\$	1,026,000.00				x				12
Des Moines Water Works	FS-77-24-DWSRF-021	2023 Aquifer Storage and Recovery (ASR) Well	2024	2	35	600000	Р	\$	10,703,000.00				х				Verify
Newton	FS-50-24-DWSRF-015	Newton Jordan Well	2024	2	35	16391	Р	\$	6,392,000.00				х				15
Greene	FS-12-24-DWSRF-018	2024 Water System Improvements Project	2024	2	30	990	Ρ	\$	694,000.00				х				16
Madrid	FS-08-24-DWSRF-028	Well #10 Access Road Phase 2	2024	2	30	2802	Р	\$	129,000.00		1		х				6
Cedar Rapids (LSL)	FS-57-24-DWSRF-023	LSL F Ave NW and 13th St NW Water Service Line Transfers	2024	2	20	141063	с	\$	241,000.00						x		9- LSL TBD b Census Trac
Cedar Rapids (LSL)	FS-57-24-DWSRF-024	2024 Lead Service Line Replacement Project	2024	2	20	141063	с	\$	5,548,000.00						x		9- LSL TBD b Census Trac
Iowa Lakes Regional Rural Water	FS-30-24-DWSRF-013	Orleans Expansion Project	2024	2	20	15000	Р	\$	3,802,000.00				х				7
Grinnell	FS-79-24-DWSRF-006	Water System Improvements	2024	1	90	9564	L	\$	35,000,000.00	8/2/2024	\$ 3,921,000.00	\$ 31,079,000.00	X	1		Yes	11

													Fu	Inding Sou	rce	Compliance Project	DAC Score
Applicant Name	DWSRF No.	Project Description	IUP Yr	Qtr	Priority Points	Рор	Project Status	C	Current Funding Request	Most Recent Loan	Total Loan Amount To Date	Remaining Amount on IUP	Base or BIL GS	PFAS/EC	LSL		
Rock Valley (PFAS)	FS-84-24-DWSRF-001	Water System Study Phase II - System Improvements	2024	1	55	3730	R	\$	726,000.00				x	x		Yes	7
Breda	FS-14-24-DWSRF-002	Well No. 6	2024	1	45	508	L	\$	1,027,000.00	8/9/2024	\$ 1,026,000.00	\$-	x				4
Des Moines Water Works	FS-77-24-DWSRF-005	Saylorville Water Treatment Plant (SWTP) Capacity Expansion - Raw Water Supply & Treatment	2024	1	30	600000	Р	\$	150,750,000.00				x				Verify
Fort Dodge	FS-94-24-DWSRF-007	Water Main Replacement	2024	1	30	24912	Р	\$	11,217,000.00				х				18
Council Bluffs (LSL)	FS-78-24-DWSRF-009	Lead Service Line Replacement	2024	1	20	62799	С	\$	2,525,000.00						x		13
Des Moines Water Works (LSL)	FS-77-24-DWSRF-008	Lead Service Line Replacement Phase 1 Project	2024	1	20	600000	с	\$	12,070,000.00						x		LSL TBD by Census Tract
Dubuque (Phase 2 LSL)	FS-31-24-DWSRF-010	Lead Service Line Replacement Phase 2	2024	1	20	58983	с	\$	2,000,000.00						x		9- LSL TBD by Census Tract
Dubuque (Phase 3 LSL)		Lead Service Line Replacement Phase 3	2024	1	20	58983	с	\$							x		9- LSL TBD by Census Tract
Schaller	PD-DW-23-52	Water System Improvements	2023	4	P&D	729	L	\$	614,000.00	830/24	\$ 614,000.00	\$-	X				NA
Burlington (PFAS)	FS-29-23-DWSRF-085	Water Supply and Treatment Improvements	2023	4	60	23713	Р	\$	-,,				x	x		Yes	17
Burlington (PFAS)	FS-29-23-DWSRF-084	New Jordan Wells Project	2023	4	45	23713	Р	\$					x	x		Yes	17
Lake City	FS-13-23-DWSRF-068	Well No. 6 and Well No. 7	2023	4	45	1992	Р	\$	1,750,000.00	01401000			x				12
Polk City Schaller	FS-77-23-DWSRF-077 FS-81-23-DWSRF-082	1.5 MG Elevated Storage Tank	2023 2023	4	45 45	5899 729	P	\$ \$	7,582,000.00	8/16/2024	\$ 2,650,000.00	\$ 2,650,000.00	X				2
Storm Lake	FS-01-23-DWSRF-082	Water System Improvements	2023	4	45	129		\$ \$	2 333 000 00	11/15/2024	\$ 2333,000,00	\$	X				9
Ainsworth	FS-11-23-DWSRF-070	Water Main Replacement	2023	4	45	511	L .	د 2	2,333,000.00	11/15/2024	\$ 2,333,000.00	φ - \$ -	X				5
Granger	FS-25-23-DWSRF-072	New Water Tower	2023	4	40	1700	L	Š	2.718.000.00	11/8/2024	\$ 2.718.000.00	\$ -	x				5
Lime Springs	FS-45-23-DWSRF-083	2024 Street and Utility Improvements Project	2023	4	40	473	Р	\$	5,507,000.00				х				9
Madrid	FS-08-23-DWSRF-076	water fransmission wain (Friase	2023	4	40	2802	L	\$	611,000.00	11/8/2024	\$ 611,000.00	\$-	x				6
Marshalltown Water Works	FS-64-23-DWSRF-079	New 6 MGD RO Membrane Process Train	2023	4	35	27591	Р	\$	36,254,000.00				x				15
Palmer	FS-76-23-DWSRF-074	Water System Improvement	2023	4	35	138	R	\$	615,000.00				x				12
Burlington (LSL)	FS-29-23-DWSRF-086	Lead Service Line Replacement	2023	4	30	23713	С	\$	788,000.00						x		17
Mahaska Rural Water	FS-62-23-DWSRF-073	Transmission Main Improvements - Eddyville Connection	2023	4	30	10100	L	\$	1,912,000.00	11/1/2024	\$ 1,912,000.00	\$ -	x				15
Emmetsburg	FS-74-23-DWSRF-071	Water Treatment Improvements- Reverse Osmosis	2023	4	25	3706	Р	\$	10,215,000.00				x				13
Des Moines Water Works	FS-77-23-DWSRF-075	Saylorville Water Treatment Plant (SWTP) Capacity Expansion - Transmission Improvements	2023	4	20	600000	L	\$	24,267,000.00	9/20/2024	\$ 14,200,000.00	\$ 10,067,000.00	x				Verify
Dubuque	FS-31-23-DWSRF-080	Supervisory Control and Data Acquisition (SCADA) Upgrade	2023	4	15	58983	Р	\$	2,170,000.00				x				9
Hinton	FS-75-23-DWSRF-034	Water Treatment Plant Improvements and Expansion	2023	3	60	947	Р	\$	1				x				2
Central City	FS-57-23-DWSRF-025	New Elevated Storage Tank	2023	3	45	1264	Р	\$	4,179,000.00	7/40/0004		•	x				9
Storm Lake	FS-11-23-DWSRF-030	Elevated Water Tank	2023	3	45	12478	L	\$	7,937,000.00	7/12/2024	\$ 7,888,000.00	\$ -	X				9
Rudd	FS-34-23-DWSRF-031 FS-95-23-DWSRF-020	Water System Improvements Phase II - Water Tower Rehab	2023 2023	3	40 40	369 502	L P	\$	220,000.00 451,000.00	8/30/2024	\$ 220,000.00	\$-	x				8
Thompson Iowa American Water -	F3-90-23-DW3RF-020	Water Main Replacement	2023	3	40	502		\$	451,000.00				x			1	
Quad Cities	FS-82-23-DWSRF-026	Quad Cities Elevated Storage Tank and Booster Station	2023	3	35	52807	Р	\$					x				13
Terril	FS-30-23-DWSRF-066	Water Treatment Equipment Replacement	2023	3	35	334	L	\$	1,600,000.00	11/15/2024	\$ 1,600,000.00	\$-	x				11
Clarence	FS-16-23-DWSRF-022	7th Ave Water Main	2023	3	30	1039	Р	\$	2,392,000.00				х				13
Hiawatha	FS-57-23-DWSRF-023		2023	3	30	7935	L	\$	1,665,000.00	9/13/2024	\$ 434,000.00	\$ 1,231,000.00	X				10
Grimes	FS-77-23-DWSRF-024	Distribution and Storage Improvements	2023	3	20	15392	L	\$	11,616,000.00	11/3/2023	\$ 8,543,000.00	\$ 3,073,000.00	x				4
Johnston	FS-77-23-DWSRF-029	NW 78th Ave and NW Beaver	2023	3	20	24195	Р	\$	21,536,000.00				x				4
Carter Lake	PD-DW-23-23	P&D for Water Line & Pipe Replacement	2023	2	P&D	3791	Р	\$	725,000.00				x				NA
Montezuma Municipal Water Works	FS-79-23-DWSRF-017	New Jordan Well Construction	2023	2	55	1442	Р	\$	2,734,000.00				x				12
Dubuque	FS-31-23-DWSRF-013	Eagle Street and Althauser Street Water & Sewer Replacement	2023	2	20	58983	Р	\$	505,000.00				x				9
Dubuque (Phase 1 LSL)	FS-31-23-DWSRF-012	Lead Service Line Replacement Phase 1	2023	2	20	58983	Р	\$	1,941,000.00						x		9- LSL TBD by Census Tract
Mallard	FS-74-23-DWSRF-003	Water System Improvements - Connection Fee Only	2023	1	70	277	L	\$	1,395,000.00	12/6/2024	\$ 1,388,000.00	\$ 7,000.00	x			Yes	16
Mount Vernon	FS-57-23-DWSRF-004	Water Meter Replacement	2023	1	30	4527	Р	\$	905,000.00				х				9

												Fu	Inding Sou	rce	Compliance Project	DAC Score
Applicant Name	DWSRF No.	Project Description	IUP Yr	Qtr	Priority Points	Рор	Project Status	urrent Funding Request	Most Recent Loan	Total Loan Amount To Date	Remaining Amount on IUP	Base or BIL GS	PFAS/EC	LSL	1	
Spillville	FS-96-23-DWSRF-007	New Booster Station and Ground Storage Reservoir	2023	1	30	385	L	\$ 1,728,100.00	9/6/2024	\$ 1,728,000.00	\$ -	×				16
Auburn	FS-81-23-DWSRF-001	Water Treatment Plant Filter Replacement	2023	1	25	315	L	\$ 50,000.00	7/26/2024	\$ 50,000.00	\$ -	x				13
Ankeny	PD-DW-22-57	P&D for Construction of Water Main Transmission	2022	4	P&D	70287	Р	\$ 174,600.00				x				NA
Dedham	FS-14-22-DWSRF-032	Water System Improvements	2022	4	60	224	Р	\$ 1,643,000.00				х				5
Westfield	FS-75-22-DWSRF-035	Construction of New Well and Water Treatment Plant	2022	4	55	130	L	\$ 2,084,000.00	9/6/2024	\$ 2,084,000.00	\$ -	x				7
Orange City	FS-84-22-DWSRF-037	Construction of New Elevated Tank, New Ground Storage, New Well and Well Pipe	2022	4	50	6297	Р	\$ 15,821,000.00				x				2
Protivin	FS-45-22-DWSRF-029	Water System Improvements	2022	4	50	269	L	\$ 883,000.00	1/31/2025	\$ 883,000.00	\$ -	X				4
Wahpeton	FS-30-22-DWSRF-031	Water System Improvements	2022	4	45	344	Р	\$ 12,695,000.00				х				4
Casey	FS-39-22-DWSRF-034	Water Distribution System Improvements	2022	4	40	387	L	\$ 366,000.00	10/25/2024	\$ 366,000.00	\$ -	x				16
Pocahontas	FS-76-22-DWSRF-038	Water System Improvements	2022	4	25	6267	Р	\$ 2,825,000.00				х				14
Manson	FS-13-22-DWSRF-023	Connection from Manson to Fort Dodge Municipal Water System	2022	3	45	1690	Р	\$ 7,068,000.00				x			Yes	7
Dubuque	FS-31-22-DWSRF-025	2022 Water System Improvements	2022	3	35	58983	Р	\$ 15,565,000.00				х				9
Plover	FS-76-22-DWSRF-017	New Well for Arsenic Mitigation in Raw Water	2022	2	95	77	Р	\$ 108,000.00				x			Yes	8
Guttenberg	FS-22-22-DWSRF-013	Water Supply, Distribution and Storage Facilities Improvements	2022	2	40	1057	L	\$ 1,437,000.00	7/26/2024	\$ 1,437,000.00	\$-	x				16
Nashua	FS-19-22-DWSRF-016	Greeley Street Water & Sanitary Improvements	2022	2	30	1663	Р	\$ 259,000.00				x				11
Lanesboro	FS-14-22-DWSRF-008	Water System Improvements- Water Tower Demo	2022	1	70	121	L	\$ 817,000.00	8/23/2024	\$ 817,000.00	\$-	x			Yes	14
Neola	PD-DW-21-56	P&D for Water Distribution System Replacement	2021	4	P&D	842	Р	\$ 371,094.00				x				NA
Tama	FS-82-21-DWSRF-014	Water System Improvements	2021	3	25	2877	Р	\$ 1,373,000.00				х				15
Dyersville	FS-31-21-DWSRF-007	6th Avenue Water Main Replacement	2021	2	40	4058	Р	\$ 514,000.00				x				7
Atkins	FS-06-21-DWSRF-001	Water Distribution Improvements	2021	1	40	1670	Р	\$ 4,398,000.00				х				4
Waukee	FS-25-21-DWSRF-004	ASR Well	2021	1	35	17945	R	\$ 3,567,750.00				x				2
Dayton	FS-94-20-DWSRF-031	Municipal Water Well Reconstruction and Water Main Repair	2020	4	55	837	Р	\$ 685,000.00				x				10
Westgate	FS-33-20-DWSRF-024	Connection to IRUA	2020	4	45	211	Р	\$ 2,703,000.00				х				18
MacBride Pointe	FS-52-20-DWSRF-019	Water Supply Improvements	2020	3	60	100	Р	\$ 178,000.00				х			Yes	-
Eagle Grove	FS-99-20-DWSRF-018	Water Distribution System Improvements	2020	3	40	3583	R	\$ 503,000.00				x				15
Somers	FS-13-19-DWSRF-028	Municipal Water Filtration Improvements	2019	4	35	113	R	\$ 355,000.00				x				12
Iowa Lakes Regional Water	FS-21-18-DWSRF-019	Addition of solar panels at six booster stations and water towers to reduce operational cost and improve resiliency	2018	4	15	14600	Р	\$ 260,000.00				x				Verify
Ruthven	FS-74-15-DWSRF-006	New well to replace Well #1, aeralator rehab, control panel replacement, water main replacement to improve pressure and add new valves and hydrants; treament	2015	2	55	779	L	\$ 2,633,000.00	8/5/2022	\$ 701,000.00	\$ 1,932,000.00	x				11
		•						\$ 929,118,609.00		\$ 74,173,050.00						

											Fu	nding Sou	rce	Compliance Project	DAC Score
Applicant Name	DWSRF No.	Project Description	IUP Yr	Qtr	Priority Points	Рор	Project Status	Current Funding Request	Total Loan Amount To Date	Remaining Amount on IUP	Base or BIL GS	PFAS/EC	LSL		

		PFAS/EC Projects int	formation	extra	cted from	the Proj	ect Priori	ty List above				Fu	Inding Sou	rce
Project Name	DWSRF No.	Project Description	IUP Yr	Qtr	Priority Points	Рор	Project Status	Current Fundi Request	ng Most Recent Loan	Total Loan Amount To Date	Remaining Amount on IUP	Base BIL GS	PFAS/EC	LSL
Tama (PFAS)	FS-86-24-DWSRF-014	Water Treatment Plant Improvements (PFAS)	2024	2	55	2745	Р	\$ 3,941,000	00			x	x	
Central City (PFAS)	FS-57-24-DWSRF-027	New Well (PFAS)	2024	2	80	1264	Р	\$ 2,085,000	00			х	х	
Rock Valley (PFAS)	FS-84-24-DWSRF-001	Water System Study Phase II - System Improvements	2024	1	55	3730	Р	\$ 726,000	00			x	x	
Burlington (PFAS)	FS-29-23-DWSRF-084	New Jordan Wells Project	2023	4	45	23713	Р	\$ 16,356,000	00			х	х	
Burlington (PFAS)	FS-29-23-DWSRF-085	Water Supply and Treatment Improvements	2023	4	60	23713	Р	\$ 3,499,000				х	x	
								\$ 26,607,000	00	\$-				

Project Name		informa	tion e	xtracted f		Fu	Inding Sou	rce							
Project Name	DWSRF No.	Project Description	IUP Yr	Qtr	Priority Points	Рор	Project Status	Cu	rrent Funding Request	Most Recent Loan	Total Loan Amount To Date	Remaining Amount on IUP	Base BIL GS	PFAS/EC	LSL
Osceola Water Works (LSL)	PD-DW-25-45	LSL replacement	2025	4	P&D	5,415	Р	\$	410,000.00						x
Panama (LSL)	FS-83-25-DWSRF-034	Lead/Gav Pipe Replacement	2025	3	30	325	С	\$	54,000.00						х
Osceola Water Works LSL	FS-20-25-DWSRF-029	Lead Service Line Replacement project	2025	2	40	5577	С	\$	2,634,000.00						x
Guthrie Center LSL	FS-39-25-DWSRF-023	Lead Service Line Replacement	2025	2	30	1593	С	\$	50,000.00						х
Lansing LSL	FS-03-25-DWSRF-028	Lead Service Line Funding	2025	2	30	983	С	\$	1,965,000.00						х
es Moines Water Works LSL	FS-77-25-DWSRF-010	Lead Service Line Replacement Phase 2 Project	2025	2	20	3000	С	\$	14,482,000.00						x
IA American Water (Quad Cities) LSL	FS-82-25-DWSRF-013	Quad Cities 2024 Updated Lead Service Line Replacement	2025	2	20	137200	С	\$	12,950,000.00						x
Spencer LSL	FS-21-25-DWSRF-024	Lead Service Line Replacement	2025	2	20	11413	С	\$	12,577,000.00						х
Knoxville LSL	FS-63-25-DWSRF-027	Lead Service Line Replacement	2025	2	20	14945	С	\$	295,000.00						х
Creston (LSL)	FS-88-24-DWSRF-041L	Water Distribution System Improvements	2024	4	40	7536	С	\$	196,000.00						x
Muscatine Power & Water (LSL)	FS-70-24-DWSRF-052□	Lead Service Line Replacement	2024	4	20	23474	С	\$	1,570,000.00						х
Grinnell (LSL)	FS-79-24-DWSRF-037	Lead Service Line Replacement Program	2024	3	30	9564	С	\$	1,002,000.00						x
Cedar Rapids - FAve NW & 13th St NW (LSL)	FS-57-24-DWSRF-023□	LSL F Ave NW and 13th St NW Water Service Line Transfers	2024	2	20	141063	С	\$	241,000.00						x
Cedar Rapids - 2024 Project (LSL)	FS-57-24-DWSRF-024	2024 Lead Service Line Replacement Project	2024	2	20	141063	С	\$	5,548,000.00						x
Council Bluffs (LSL)	FS-78-24-DWSRF-009	Lead Service Line Replacement	2024	1	20	62799	С	\$	2,525,000.00						х
es Moines Water Works (LSL)	FS-77-24-DWSRF-008	Lead Service Line Replacement Phase 1 Project	2024	1	20	600000	С	\$	12,070,000.00						x
Dubuque (Phase 2 LSL)	FS-31-24-DWSRF-010	Lead Service Line Replacement Phase 2	2024	1	20	58983	С	\$	2,000,000.00						x
Dubuque (Phase 3 LSL)	FS-31-24-DWSRF-011	Lead Service Line Replacement Phase 3	2024	1	20	58983	С	\$	1,907,000.00						x
Burlington (LSL)	FS-29-23-DWSRF-086	Lead Service Line Replacement	2023	4	30	23713	С	\$	788,000.00						х
Dubuque (Phase 1 LSL)	FS-31-23-DWSRF-012	Lead Service Line Replacement Phase 1	2023	2	20	58983	Ρ	\$	1,941,000.00						x